

800.854.1741 | 714.516.7400 | ormco.com

Contents

SECTION 1	Appliance Systems	p. 01
SECTION 2	Digital Systems	p. 53
SECTION 3	AOA Lab	p. 57
SECTION 4	Buccal Tubes	p. 63
SECTION 5	Bands	p. 81
SECTION 6	Archwires	p. 93
SECTION 7	Adhesives, Cements & Primers	p. 125
SECTION 8	Elastics & Power Products	p. 137
SECTION 9	Intraoral/Noncompliance	p. 145
SECTION 10	Extraoral Appliances	p. 167
SECTION 11	Supplies	p. 173
SECTION 12	Practice Management	p. 181
SECTION 13	Index	p. 187

1

Appliance Systems

Damon System	p. 2
Damon Q	р. 3
Damon Clear2	p. 5
Damon 3MX	p. 8
Damon 3	p. 10
Damon Auxiliary Products	p. 12
Inspire ICE	p. 14
SpiritMB	p. 17
Alias	p. 19
STb Light Lingual System	p. 23
Gen 7 Complete Lingual System	p. 27

Orthos	p. 29
Titanium Orthos	p. 32
Orthos AP	p. 35
Bios System	p. 36
Mini Diamond Twin	p. 38
Mini Diamond	p. 40
Mini-Twin	p. 41
Mini-Twin VS	p. 44
Straight-Wire Synthesis	p. 45
Mini-Wick System	p. 48
Alexander Signature Line	p. 50
Prescription Analyzer	p. 51

DAMON SYSTEM

Your Best Face Forward

The Damon System is a proven combination of passive self-ligating brackets, high-tech archwires and minimally invasive treatment protocols designed as a gentle, light force system with benefits that are more than just straight teeth. With the Damon System, doctors are able to employ face driven, streamlined mechanics to provide the treatment experience patients appreciate - beautiful faces and broad smiles, with fewer office visits and greater comfort. More than 5 million patients have been treated with the Damon System and thousands of orthodontists around the world continue to rely on the system for its remarkable advantages for doctors and patients. Available in metal and aesthetic bracket options, the Damon System allows you to treat a wide variety of cases with outstanding results so your practice and your patients can put their best face forward.



CAN YOU SEE WHO'S WEARING DAMON CLEAR BRACES?



DAMON™ Q

Damon Q is an essential part of the Damon™ System, a proven combination of passive self-ligating brackets, high-tech archwires and minimally invasive treatment protocols with benefits that are more than just straight teeth. Whether you are new to self-ligation or an experienced user, Damon Q is designed to provide efficient, controlled tooth movement with remarkable clinical results.



RELIABILITY & DURABILITY

- Four walls with optimized slot depths for improved rotation control and efficient tooth movement
- Stainless steel 17-4 metal-injection molded construction for strength and durability



EASE OF USE

• Innovative SpinTek™ slide with chamfered lingual leading edge facilitates easy slide closure and wire engagement throughout all phases of treatment

EASY TO OPEN





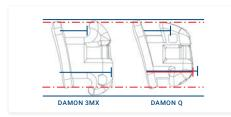
EFFICIENCY

- Horizontal and vertical auxiliary slots for greater versatility
- Rhomboid-shaped bracket and pad, and vertical scribe line guide precision bracket placement



COMFORT & AESTHETICS

Small bracket profile and size with smooth, rounded corners help prevent occlusal interference while offering greater comfort and aesthetics



The profile and occlusal-gingival dimensions of Damon Q are significantly smaller compared with Damon 3MX and other brackets.

BRACKET IDENTIFICATION

Colored ID dots are located on tie wings of each bracket. A Permanent ID marking (International System) is also molded in the base of the slot.



5	4	3	2	1	1	2	3	4	5
	0							0	
5	4	3	2	1	1	2	3	4	5

Torque Value Identification

Green: Low Torque **Blue:** Standard Torque **Red:** High Torque All Damon brackets - Slot base marking, plus (+) = high torque, minus (-) = low torque.

page

SECTION 01

4

3

6

7

8

_

10

12

DAMON Q (Available in Quad™ packaging, 10ea.)

tooth	torque	angulation	rotation	bracket type	part numbers	
MAXILLARY					.022L	.022R
Central	+2°	+5°	0°	Low	491-6463	491-6462
Central	+15°	+5°	0°	Standard	491-6461	491-6460
Central	+22°	+5°	0°	High	491-6467	491-6466
ateral	-5°	+9°	0°	Low	491-6473	491-6472
ateral	+6°	+9°	0°	Standard	491-6471	491-6470
ateral	+13°	+9°	0°	High	491-6475	491-6474
Cuspid	-9°	+5°	0°	Low	491-6483	491-6482
Cuspid with Hook	-9°	+5°	0°	Low	491-7683	491-7682
Cuspid	+7°	+5°	0°	Standard	491-6481	491-6480
Cuspid with Hook	+7°	+5°	0°	Standard	491-7681	491-7680
Cuspid	+11°	+5°	0°	High	491-6485	491-6484
Cuspid with Hook	+11°	+5°	0°	High	491-7685	491-7684
Bicuspid	-11°	+2°	0°		491-6491	491-6490
Bicuspid - G/O	-11°	+2°	0°		491-6591	491-6590
Bicuspid - Weldable	-11°	+2°	0°		161-8491	161-8490
1st & 2nd Bicuspid w/ Hook	-11°	+2°	0°		491-7691	491-7690
1st & 2nd Bicuspid w/ Hook - G/O	-11°	+2°	0°		491-7791	491-7790
MANDIBULAR					.022L	.022R
Central	-11°	+2°	0°	Low	491-6415	491-6414
Central	-3°	+2°	0°	Standard	491-6411	491-6410
ateral	-11°	+4°	0°	Low	491-6425	491-6424
ateral	-3°	+4°	0°	Standard	491-6421	491-6420
Cuspid	0°	+5°	0°	Low	491-6433	491-6432
Cuspid with Hook	0°	+5°	0°	Low	491-7633	491-7632
Cuspid	+7°	+5°	0°	Standard	491-6431	491-6430
Cuspid with Hook	+7°	+5°	0°	Standard	491-7631	491-7630
Cuspid	+13°	+5°	0°	High	491-6435	491-6434
Cuspid with Hook	+13	+5°	0°	High	491-7635	491-7634
Ist Bicuspid	-12°	+4°	0°	Standard	491-6441	491-6440
st Bicuspid with Hook	-12°	+4°	0°	Standard	491-7641	491-7640
st Bicuspid	-5°	+4°	0°	High	491-6443	491-6442
st Bicuspid with Hook	-5°	+4°	0°	High	491-7643	491-7642
st Bicuspid - G/O	-12°	+4°	0°	Standard	491-6541	491-6540
st Bicuspid w/ Hook - G/O	-12°	+4°	0°	Standard	491-7741	491-7740
st Bicuspid - G/O	-5°	+4°	0°	High	491-6543	491-6542
st Bicuspid w/ Hook - G/O	-5°	+4°	0°	High	491-7743	491-7742
st Bicuspid – Weldable	-12°	+4°	0°	Standard	161-8441	161-8440
st Bicuspid – Weldable	-5°	+4°	0°	High	161-8443	161-8442
2nd Bicuspid	-17°	+4°	0°		491-6451	491-6450
2nd Bicuspid with Hook	-17°	+4°	0°		491-7651	491-7650
2nd Bicuspid - G/O	-17°	+4°	0°		491-6551	491-6550
2nd Bicuspid with Hook - G/O	-17°	+4°	0°		491-7751	491-7750
2nd Bicuspid - Weldable	-17°	+4°	0°		161-8451	161-8450

BUCCAL TUBES

tooth	torq.	ang.	rot.	part numbers	
MAXILLARY				.022L	.022R
1st Molar - SnapLink™ Tube	-18°	0°	+12°	438-2161	438-2160
1st Molar - SL Buccal Tube	-18°	0°	+12°	438-2103	438-2104
1st Molar - SL Buccal Tube - Weldable	-18°	0°	+12°	513-1243	513-1244
1st Molar - Accent™ Mini Tube	-18°	0°	+12°	515-0163	513-0162
2nd Molar - Accent Mini Tube	-27°	0°	+6°	513-0171	513-0170
2nd Molar - Titanium Tube	-27°	0°	+6°	449-1203	449-0203
2nd Molar - Damon™ Tube (Stainless Steel)	-27°	0°	+10°	438-2105	438-2106

tooth	torq.	ang.	rot.	part numl	oers
MANDIBULAR				.022L	.022R
1st Molar - SnapLink™ Tube	-28°	+2°	+2°	438-2191	438-2190
1st Molar – SL Buccal Tube	-28°	+2°	+2°	438-2101	438-2102
1st Molar - SL Buccal Tube - Weldable	-28°	+2°	+2°	513-1241	513-1242
1st Molar - Accent™ Mini Tube	-28°	0°	+10°	513-0165	513-0164
2nd Molar - Accent Mini Tube	-10°	0°	0°	513-0173	513-0172
2nd Molar – Titanium Tube	-10°	0°	+5°	449-2127	449-2027

page

4

DAMON[™] **CLEAR2**

Damon Clear2 is an essential part of the Damon System.

Offering the same crystal clear performance with more control,
Damon Clear2 allows you to treat a wide variety of cases with
outstanding results so your practice and your patients can put
their best face forward.



3

12

13

CLEAR PERFORMANCE

- 100% clear passive self-ligating bracket body and slide for the supreme aesthetics patients demand
- Polycrystalline alumina (PCA) material is resistant to staining from coffee, mustard, red wine and other agents
- Passive self-ligation technology eliminates the need for elastomerics, which are known to stain and collect bacteria during treatment

GREATER CONTROL AND RELIABILITY

- Improved precision slot on Damon Clear2 brackets (upper 3-3 variable torques) provides 2x the rotational control* for meticulous finishing and efficient treatment
- Sturdy construction with fortified slide, window channel and tiewings for exceptional strength and durability
- Customized base design with patented laser-etched base provides optimal bond strength for greater reliability





Damon Clear2 Variable Torque available for upper 3-3 brackets

EASE OF USE AND COMFORT

- Innovative SpinTek[™] slide facilitates easy slide closure and wire engagement throughout all phases of treatment for fast and comfortable wire changes and adjustments
- Fast, comfortable debonding experience for patients when using the Damon Clear Debonding Instrument; Less susceptible to bracket fractures during removal for improved safety, no flash removal using a burr or scaler required for improved efficiency






PRECISION BRACKET PLACEMENT

 Removable positioning gauge with scaler notch and rhomboid-shaped brackets and base guide bracket placement

 Color-coded positioning gauges on brackets (3-3) denote torque values



* As compared to Damon Clear, upper 3-3 brackets. Data on file.

APPLIANCE SYSTEMS

page

BRACKET IDENTIFICATION

Colored ID dots are located on tie wings of each bracket. A Permanent ID marking (International System) is also molded in the base of the slot.



5 4	3	2	1	1	2	3	4	5
• •								
• 0							0	
5 4	3	2	1	1	2	3	4	5

Torque Value Identification

Green: Low Torque Blue: Standard Torque Red: High Torque All Damon brackets – Slot base marking, plus (+) = high torque, minus (-) = low torque.

DAMON CLEAR2* AND DAMON CLEAR (Available in Quad™ packaging, 10ea.)

tooth	torque	angulation	rotation	in/out	bracket type	part numbers	
MAXILLARY						.022L	.022R
*Central	+2°	+5°	0°	.040"	Low	497- 6563	497- 6562
*Central	+15°	+5°	0°	.040"	Standard	497-6561	497-6560
*Central	+22°	+5°	0°	.040"	High	497-6567	497-6566
*Lateral	-5°	+9°	0°	.043"	Low	497-6573	497-6572
*Lateral	+6°	+9°	0°	.043"	Standard	497-6571	497-6570
*Lateral	+13°	+9°	0°	.043"	High	497-6575	497-6574
*Cuspid	+7°	+5°	0°	.030"	Standard	497-6581	497-6580
*Cuspid - Hook	+7°	+5°	0°	.030"	Standard	497-7581	497-7580
*Cuspid - Hook	+11°	+5°	0°	.030"	High	497-7585	497-7584
Bicuspid	-11°	+2°	0°	.030"	Standard	497-6491	497-6490
Bicuspid - Hook	-11°	+2°	0°	.030"	Standard	497-7491	497-7490
MANDIBULAR						.022L	.022R
Central	-3°	+2°	0°	.0445"	Standard	497-6411	497-6410
Lateral	-3°	+4°	0°	.0445"	Standard	497-6421	497-6420
Cuspid	+7°	+5°	0°	.0315"	Standard	497-6431	497-6430

BUCCAL TUBES

tooth	torque	angulation	rotation	part numbers	
MAXILLARY				.022L	.022R
st Molar - SnapLink™ Tube	-18°	0°	+12°	438-2161	438-2160
st Molar - SL Buccal Tube	-18°	0°	+12°	438-2103	438-2104
st Molar - SL Buccal Tube - Weldable	-18°	0°	+12°	513-1243	513-1244
st Molar - Accent™ Mini Tube	-18°	0°	+12°	515-0163	513-0162
nd Molar - Accent Mini Tube	-27°	0°	+6°	513-0171	513-0170
nd Molar – Titanium Tube	-27°	0°	+6°	449-1203	449-0203
and Molar - Damon™ Tube (Stainless Steel)	-27°	0°	+10°	438-2105	438-2106
MANDIBULAR				0001	0000
MANDIBULAR				.022L	.022R
st Molar - SnapLink Tube	-28°	+2°	+2°	438-2191	438-2190
st Molar - SL Buccal Tube	-28°	+2°	+2°	438-2101	438-2102
st Molar - SL Buccal Tube - Weldable	-28°	+2°	+2°	513-1241	513-1242
st Molar - Accent Mini Tube	-28°	0°	+10°	513-0165	513-0164
nd Molar - Accent Mini Tube	-10°	0°	0°	513-0173	513-0172
nd Molar - Titanium Tube	-10°	O°	+5°	449-2127	449-2027

DAMON CLEAR BRACKET DIMENSIONS

tooth	slot	mesial - distal	mesial-distal (incl. pad)	buccal - lingual (incl. pad)	occlusal - gingival (tie wing - tie wing)	occlusal - gingival (under tie wing)
U1	.022 x .028"	0.138"	0.138"	0.105"	0.156"	0.120"
U2	.022 x .028"	0.138"	0.138"	0.107"	0.156"	0.120"
U3	.022 x .028"	0.138"	0.138"	0.097"	0.156"	0.120"
U4-U5	.022 x .028"	0.138"	0.138"	0.103"	0.156"	0.120"

DAMON™ SINGLE PATIENT KITS

Available in 10 different options, Damon Single Patient Kits feature high-end packaging that's appealing to your patients!

DAMON SINGLE PATIENT KITS (Available in 5-5 and 7-7 Damon Q and Damon Clear2)

DESCRIPTION	Part Number
DESCRIPTION	Part Number
5-5 U/L Damon Q Single Patient Kit: Std Tq	740-1400
5-5 U/L Damon Q Single Patient Kit: U2-2 Low Tq	740-1401
5-5 U/L Damon Q Single Patient Kit: U3-3 High Tq, L2-2 Low Tq	740-1402
7-7 U/L Damon Q Single Patient Kit: Std Tq, Snaplink & Ti Tubes	740-1403
7-7 U/L Damon Q Single Patient Kit: U2-2 Low Tq, Snaplink & Ti Tubes	740-1404
7-7 U/L Damon Q Single Patient Kit: U3-3 High Tq, L2-2 Low Tq, Snaplink & Ti Tubes	740-1405
7-7 U/L Damon Clear2 (U3-3), Damon Q & Damon Clear (L3-3) Single Patient Kit: Std Tq, Snaplink & Ti Tubes*	740-1406
5-5 U/L Damon Clear2 (U3-3), Damon Q & Damon Clear (L3-3) Single Patient Kit: Std Tq*	740-1407
5-5 U/L Damon Clear2 (U3-3), Damon Clear (U4&5/L3-3) & Damon Q Single Patient Kit: Std Tq*	740-1408
7-7 U/L Damon Clear2 (U3-3), Damon Clear (U4&5/L3-3) & Damon Q Single Patient Kit: Std Tq, Snaplink & Ti Tubes*	740-1409

Note: When bracket torque is not specified, standard torque brackets are used.

^{*} Hooks on upper cuspid Damon Clear2 brackets




page

12

DAMON[™] 3MX

EXTRAORDINARY STRENGTH

- Stainless steel 17-4 metal-injection molded (MIM) construction
- Passive self-ligation technology with four solid walls for efficient, low-friction tooth movement
- Easy-to-use slide mechanism with deep funnel and backstop for quick wire changes
- Smooth slot corners for reduced binding even in severe deflections
- Vertical slot for removable drop-in hooks and other auxiliaries
- Contoured base design for optimal bond retention



DAMON 3MX MARKING SYSTEM							
			LAS LAS				
	CENTRAL	LATERAL	CUSPID	1 ²⁴ BICUSPID	2 nd BICUSPID		
UPPER'	CENTRAL Dark Blue	LATERAL Pink	CUSPID Green	1º BICUSPID Purple	2 nd BICUSPID Purple		
UPPER* High Torque**							
High Torque**	Dark Blue	Pink	Green				
	Dark Blue Red	Pink Red	Green				
High Torque** Low Torque**	Park Blue Red Green	Pink Red Green	Green Red	Purple	Purple		

^{*} ID dots are distogingival on all brackets including high and low torques.

page

8

^{**} ID markings are located on center of slide.

6

12

DAMON 3MX (Available in Quad™ packaging, 10ea.)

tooth	torque	angulation	rotation	bracket type	part numbers	
MAXILLARY					.022L	.022R
Central	+17°	+5°	0°	High	494-4465	494-4464
Central	+12°	+5°	0°	Standard	494-4461	494-4460
Central	+7°	+5°	0°	Low	494-4463	494-4462
Lateral	+10°	+9°	0°	High	494-4475	494-4474
Lateral	8°	+9°	0°	Standard	494-4471	494-4470
Lateral	+3°	+9°	0°	Low	494-4473	494-4472
Cuspid	+7°	+6°	0°	High	494-4483	494-4482
Cuspid	0°	+6°	0°	Standard	494-4481	494-4480
Bicuspid	-7°	+2°	0°		494-4491	494-4490
Bicuspid — G/O	-7°	+2°	0°		494-4493	494-4492
Damon 3MX Drop-in Hooks, 30/pack					242-0012	

MANDIBULAR					.022L	.022R
Anteriors	-1°	+2°	0°	Standard	494-4411	494-4410
Anteriors	-6°	+2°	0°	Low	494-4413	494-4412
Cuspid	+7°	+5°	0°	High	494-4433	494-4432
Cuspid	0°	+5°	0°	Standard	494-4431	494-4430
1st Bicuspid	-12°	+2°	0°		494-4441	494-4440
1st Bicuspid — G/O	-12°	+2°	0°		494-4443	494-4442
2nd Bicuspid	-17°	+2°	0°		494-4451	494-4450
2nd Bicuspid — G/O	-17°	+2°	0°		494-4453	494-4452
Damon 3MX Drop-in Hooks, 30/pack					242-0012	

^{*} Bondable tubes. Contact Ormco for weldable tube options.

BUCCAL TUBES

2nd Molar - Titanium Tube

tooth	torque	angulation	rotation	part numbers	
MAXILLARY				.022L	.022R
st Molar - SnapLink™ Tube	-18°	0°	+12°	438-2161	438-2160
st Molar - SL Buccal Tube	-18°	0°	+12°	438-2103	438-2104
Ist Molar - SL Buccal Tube - Weldable	-18°	0°	+12°	513-1243	513-1244
1st Molar - Accent™ Mini Tube	-18°	0°	+12°	515-0163	513-0162
2nd Molar - Accent Mini Tube	-27°	0°	+6°	513-0171	513-0170
2nd Molar – Titanium Tube	-27°	0°	+6°	449-1203	449-0203
2nd Molar - Damon™ Tube (Stainless Steel)	-27°	0°	+10°	438-2105	438-2106
MANDIBULAR				.022L	.022R
1st Molar - SnapLink Tube	-28°	+2°	+2°	438-2191	438-2190
1st Molar - SL Buccal Tube	-28°	+2°	+2°	438-2101	438-2102
1st Molar - SL Buccal Tube - Weldable	-28°	+2°	+2°	513-1241	513-1242
st Molar - Accent Mini Tube	-28°	0°	+10°	513-0165	513-0164
2nd Molar - Accent Mini Tube	-10°	0°	0°	513-0173	513-0172

0°

-10°

APPLIANCE SYSTEMS

449-2127

449-2027

+5°

DAMON[™] 3

EXTRAORDINARY BEAUTY

- A combination of clear material and stainless steel for aesthetics and strength
- Passive self-ligation technology with four solid walls for efficient, low-friction tooth movement
- Ultra-smooth contours and rounded edges





DAMON 3 MARKING SYSTEM



	CENTRAL	LATERAL	CUSPID	1st BICUSPID	2 nd BICUSPID
UPPER*	Dark Blue	Pink	Green	Purple	Purple
High Torque**	Red	Red	Red		
Low Torque**	Green	Green			

LOWER*	Yellow	Yellow	Light Blue	White	Red
High Torque**			Red		
Low Torque**	Green	Green			

 $[\]mbox{{\fontfamily{\footnote{1}}}}\mbox{{\fontfamily{0.5}}}\mbox{{\fo$

 $[\]ensuremath{^{**}}\xspace$ ID markings are located on center of slide.

DAMON 3 (Available in Quad™ packaging, 10ea.)

tooth	torque	angulation	rotation	bracket type	part numbers	
MAXILLARY					.022L	.022R
Central	+17°	+5°	0°	High	491-4141	491-4140
Central	+12°	+5°	0°	Standard	491-4111	491-4110
Central	+7°	+5°	0°	Low	491-4121	491-4120
Lateral	+10°	+9°	0°	High	491-4241	491-4240
Lateral	+8°	+9°	0°	Standard	491-4211	491-4210
Lateral	+3°	+9°	0°	Low	491-4221	491-4220
Cuspid	+7°	+6°	0°	Super	491-4361	491-4360
Cuspid	0°	+6°	0°	Standard	491-4331	491-4330
Cuspid - hook	+7°	+6°	0°	High	491-5361	491-5360
Cuspid - hook	0°	+6°	0°	Standard	491-5331	491-5330
Bicuspid	-7°	+2°	0°		491-4521	491-4520
Bicupid - hook	-7°	+2°	0°		491-5521	491-5520

MANDIBULAR					.022L	.022R
Anteriors	-1°	+2°	0°	Standard	491-4021	491-4020
Anteriors	-6°	+2°	0°	Low	491-4051	491-4050
Cuspid	+7°	+5°	0°	High	491-4461	491-4460
Cuspid	0°	+5°	0°	Standard	491-4431	491-4430
Cuspid – hook	+7°	+5°	0°	High	491-5461	491-5460
Cuspid – hook	0°	+5°	0°	Standard	491-5431	491-5430
1st Bicuspid	-12°	+2°	0°		491-4621	491-4620
1st Bicuspid - hook	-12°	+2°	0°		491-5621	491-5620
2nd Bicuspid	-17°	+2°	0°		491-4721	491-4720
2nd Bicuspid - hook	-17°	+2°	0°		491-5721	491-5720

BUCCAL TUBES

2nd Molar - Titanium Tube

tooth	torque	angulation	rotation	part numbers	
MAXILLARY				.022L	.022R
1st Molar - SnapLink™ Tube	-18°	0°	+12°	438-2161	438-2160
1st Molar - SL Buccal Tube	-18°	0°	+12°	438-2103	438-2104
1st Molar - SL Buccal Tube - Weldable	-18°	0°	+12°	513-1243	513-1244
1st Molar - Accent™ Mini Tube	-18°	0°	+12°	515-0163	513-0162
2nd Molar - Accent Mini Tube	-27°	0°	+6°	513-0171	513-0170
2nd Molar – Titanium Tube	-27°	0°	+6°	449-1203	449-0203
2nd Molar - Damon™ Tube (Stainless Steel)	-27°	0°	+10°	438-2105	438-2106
WANDIDIU AD				0001	0000
MANDIBULAR				.022L	.022R
1st Molar - SnapLink Tube	-28°	+2°	+2°	438-2191	438-2190
1st Molar - SL Buccal Tube	-28°	+2°	+2°	438-2101	438-2102
1st Molar - SL Buccal Tube - Weldable	-28°	+2°	+2°	513-1241	513-1242
1st Molar - Accent Mini Tube	-28°	0°	+10°	513-0165	513-0164
2nd Molar - Accent Mini Tube	-10°	O°	0°	513-0173	513-0172

0°

-10°

page

2

3

4

6

7

8

9

11

12

13

449-2027

449-2127

+5°

DAMON AUXILIARY PRODUCTS

HOOKS, POWER PRODUCTS & ELASTICS	Part Number
Damon Q Drop-in Hooks (U/L 5-5), 30 per pack	242-0114
Damon 3MX Drop-in Hooks (U/L 5-5), 30 per pack	242-0012
Damon Tieback Modules – Size 1 (gray), 40 per pack	637-0011
Damon Tieback Modules – Size 1 (clear), 40 per pack	637-0012
Damon Tieback Modules – Size 2 (gray), 40 per pack	637-0021
Damon Tieback Modules – Size 2 (clear), 40 per pack	637-0022
Generation II Power Chain – closed space (gray)	639-0001
Generation II Power Chain – closed space (clear)	639-0002
Generation II Power Chain – open space (gray)	639-0003
Generation II Power Chain – open space (clear)	639-0004
Zoo Pack Elastics, 1/4" Extra Heavy Ram	630-0051
Zoo Pack Elastics, 5/16" Extra Heavy Moose	630-0052
Open Coil Springs 15" Medium Force (spool)	704-6054
Closed Coil Springs 9mm Medium Force (10)	704-6066
Closed Coil Springs 12mm Medium Force (10)	704-6062
Bite Turbos	350-0000
Damon Arch Symmetry Chart	704-1065
AOA LAB PRODUCTS - Contact AOA at 800.262.5221 or aoalab.com	
Archwire Extenders	MATER34
Damon Retention Splint	Custom Order
INSTRUMENTS	
SpinTek™ Opening Tool (Use with Damon Q, Damon Clear and SnapLink tubes)	866-4014
SpinTek Opening / Closing Tool (Use with Damon Q, Damon Clear & SnapLink tubes)	866-4016
Damon 3/3MX Dual Tip Opening Instrument – 45°/90° (single piece)	866-4012
Damon 3/3MX Dual Tip Opening Instrument – 0°/90° (single piece)	866-4013
Damon Cool Tool (archwire director)	866-4003
Positive Positioner (for bondable molar tubes)	800-2222
Damon Q Debonding/Repositioning Instrument	866-4008
Damon Clear Debonding Instrument	866-4019
Inspire Debonding Instrument (for Damon 3 only)	803-0205
Damon 3MX Debonding/Repositioning Instrument	866-4015

page

DAMON AUXILIARY PRODUCTS (cont'd) Blūgloo" Two-Way Color-Change Adhesive Syringe Kit (Damon Clear and Damon 3) 740-0274 Blūgloo Adhesive Syringe Refill 740-0272 Blūgloo Adhesive Unidose Kit 740-0275 Blūgloo Adhesive Unidose Refill 740-0273 Grēngloo™ Two-Way Color-Change Adhesive Syringe Kit (Damon Q & Damon 3MX) 740-0320 Grēngloo Adhesive Syringe Refill 740-0321 Grēngloo Adhesive Unidose Kit 740-0322 Grēngloo Adhesive Unidose Refill 740-0323 Ortho Solo™ Sealant and Bond Enhancer Kit 740-0270 Ortho Solo Unidose Pack 740-0269 Ortho Solo Refill 740-0271 Disposable Setup Trays (40/pk) 740-0076

DAMON ARCHWIRE COLLECTION

See the archwire section for more information

PHASE I: INITIAL LIGHT ROUND WIRES						
.013	Damon Optimal Force Copper Ni-Ti w/ Archwire Stops	205-1909				
.014	Damon Optimal Force Copper Ni-Ti w/ Archwire Stops	205-1902				
.016	Damon Optimal Force Copper Ni-Ti w/ Archwire Stops	205-1903				
.018	Damon Optimal Force Copper Ni-Ti w/ Archwire Stops	205-1904				

PHASE II: HIGH-TECHNOLOGY EDGEWISE WIRES					
.014 x. 025	Damon Optimal Force Copper Ni-Ti w/ Archwire Stops	210-1905			
.016 x. 025	Damon Optimal Force Copper Ni-Ti w/ Archwire Stops	210-1906			
.018 x. 025	Damon Optimal Force Copper Ni-Ti w/ Archwire Stops	210-1907			
.016 x. 025 34mm	Damon Ni-Ti w/20° Ant Torque**	227-0341			
.017 x. 025 34mm	Damon Ni-Ti w/20° Ant Torque**	227-0342			
.019 x. 025 34mm	Damon Ni-Ti w/20° Ant Torque**	227-0343			
.016 x. 025 38mm	Damon Ni-Ti w/20° Ant Torque**	227-0381			
.017 x. 025 38mm	Damon Ni-Ti w/20° Ant Torque**	227-0382			
.019 x. 025 38mm	Damon Ni-Ti w/20° Ant Torque**	227-0383			
.016 x. 025 34mm	Damon Rev Curve Ni-Ti w/20° Ant Torque**	216-3416			
.017 x. 025 34mm	Damon Rev Curve Ni-Ti w/20° Ant Torque**	216-3417			
.019 x. 025 34mm	Damon Rev Curve Ni-Ti w/20° Ant Torque**	216-3419			
.016 x. 025 38mm	Damon Rev Curve Ni-Ti w/20° Ant Torque**	216-3816			
.017 x. 025 38mm	Damon Rev Curve Ni-Ti w/20° Ant Torque**	216-3817			
.019 x. 025 38mm	Damon Rev Curve Ni-Ti w/20° Ant Torque**	216-3819			
.016 x. 025	Damon Rev Curve Ni-Ti without Ant Torque**	216-3806			
.017 x. 025	Damon Rev Curve Ni-Ti without Ant Torque**	216-3807			
.019 x. 025	Damon Rev Curve Ni-Ti without Ant Torque**	216-3809			

PHASE III & IV	: MAJOR MECHANICS & FINIS	HING
.016 x. 025	Damon Low-Friction TMA	227-1111
.017 x. 025	Damon Low-Friction TMA	227-1112
.019 x. 025	Damon Low-Friction TMA	227-1113
.016 x. 025	Damon Low-Friction Purple TMA**	227-1141
.017 x. 025	Damon Low-Friction Purple TMA**	227-1142
.019 x. 025	Damon Low-Friction Purple TMA**	227-1143
.016 x. 025	Damon Low-Friction Honeydew TMA**	227-1151
.017 x. 025	Damon Low-Friction Honeydew TMA**	227-1152
.019 x. 025	Damon Low-Friction Honeydew TMA**	227-1153
.016 x. 025	Damon Stainless Steel No Dimple	227-1067
.019 x. 025	Damon Stainless Steel No Dimple	227-1071
.016 x. 025 24mm	Damon Posted Stainless Steel	227-1026
.019 x. 025 24mm	Damon Posted Stainless Steel	227-1027
.016 x. 025 26mm	Damon Posted Stainless Steel	227-1028
.019 x. 025 26mm	Damon Posted Stainless Steel	227-1029
.016 x. 025 28mm	Damon Posted Stainless Steel	227-1030
.019 x. 025 28mm	Damon Posted Stainless Steel	227-1031
.016 x. 025 30mm	Damon Posted Stainless Steel	227-1032
.016 x. 025 32mm	Damon Posted Stainless Steel	227-1034
.016 x. 025 34mm	Damon Posted Stainless Steel	227-1036
.016 x. 025 36mm	Damon Posted Stainless Steel	227-1038
.016 x. 025 38mm	Damon Posted Stainless Steel	227-1040
.016 x. 025 40mm	Damon Posted Stainless Steel	227-1042
.019 x. 025 30mm	Damon Posted Stainless Steel	227-1033
.019 x. 025 32mm	Damon Posted Stainless Steel	227-1035
.019 x. 025 34mm	Damon Posted Stainless Steel	227-1037
.019 x. 025 36mm	Damon Posted Stainless Steel	227-1039
.019 x. 025 38mm	Damon Posted Stainless Steel	227-1041
.019 x. 025 40mm	Damon Posted Stainless Steel	227-1043

^{** 5/}pk. All other wires packaged in packs of 10. **Note**: Bold indicates most frequently used archwires

2

3

4

6

7

8

9

11

12

INSPIRE ICE™

Optimal Aesthetics. Proven Performance.


Inspire ICE crystal clear brackets are designed as a true twin made of monocrystalline with a sapphire finish that provides unmatched clarity to blend with any tooth shade, and also ensures superior torque and tie wing strength.¹²

- Inspire ICE brackets are more transparent than brackets made of polycrystalline, which means they naturally adapt and blend in with any tooth shade
- Ormco's unique heat-treatment and processing technology provides unmatched strength and clarity.
- Superior tie wing strength provides brackets that are 2X stronger than the leading competitor²
- ullet 3X more torque strength than the leading competitor for treatment flexibility 2
- Easy to debond and with less enamel damage than other ceramic appliances³ due to Ormco's proprietary ball base technology that ensures ample bond strengths, but reduces the force required to debond when using the Inspire ICE debonding tool
- Lowest profile monocrystalline bracket ²
- Ultrasmooth heat polished surface and rounded contours for patient comfort
- Fast and accurate placement due to the rhomboid shape, tooth specific pad contours and unique FacePaint[™] system
- Will not stain

Inspire ICE is part of Ormco's Straight-Wire $^{\mathbb{M}}$ family and may be combined with any other Straight-Wire bracket without compromising treatment.

EASY TO DEBOND

Inspire Ice features Ormco's proprietary ball-base design, which reduces the force to debond for safe, easier single piece removal.³



Using the Inspire ICE bracket removal plier ensures brackets come of easily and consistently. Simply engage the Inspire ICE debonding instrument under the tie wing area and advance the instrument toward the bracket pad.



¹ Cited: Johnson, Gerald, Walker P. Mary, Katherine. "Fracture strength of ceramic bracket tie wings subject to tension" Angle Orthodontist, Vol. 75, No.1 2005 ² Data on file ³ Suliman, Sam N.; Trojan, Terry M.; Tantbirojn, Daranee; Versluis, Antheunis. "Enamel loss following ceramic bracket debonding: A quantitative analysis in vitro." Angle Orthodontist, Vol. 85, No. 4, 2015 pp. 651-656.



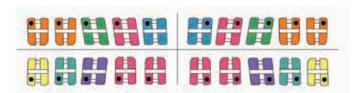
SECTION 01

APPLIANCE SYSTEMS

800.854.1741 | 714.516.7400 | ormco.com



INSPIRE ICE FACE-PAINT™ IDENTIFICATION SYSTEM



Inspire ICE also incorporates Ormco's proprietary Face-Paint System, which is designed to facilitate bracket placement as well as identification. The facial surface is coated with a nontoxic, water-soluble dye and the recesses of the archwire slot and inner tie wing are uncolored. This creates a "cross-hairs" effect that facilitates fast, accurate placement.

Inspire ICE Debonding Plier	866-4020
-r · · · · · · · · · · · · · · · · · · ·	

tooth	torque	angulation	rot.	bracket type	part numbers	5			
MAXILLARY					.018 L	.018 R	.022 L	.022 R	
Central	+12°	+5°	0°	Twin	443-0111	443-0110	444-0111	444-0110	
Lateral	+8°	+9°	0°	Twin	443-0211	443-0210	444-0211	444-0210	
Cuspid	-2°	+13°	4°	Twin	443-0311	443-0310	444-0311	444-0310	
Cuspid – hook	-2°	+13°	4°	Twin	443-1311	443-1310	444-1311	444-1310	
Bicuspid	-7°	0°	2°	Twin	443-0511	443-0510	444-0511	444-0510	
Bicuspid - hook	-7°	0°	2°	Twin	443-1511	443-1510	444-1511	444-1510	
MANDIBULAR					.018 L	.018 R	.022 L	.022 R	
Anterior	-1°	0°	0°	Twin	443-0011/Universal		444-00	444-0011/Universal	
Cuspid	-11°	+7°	2°	Twin	443-0411	443-0410	444-0411	444-0410	
Cuspid - hook	-11°	+7°	2°	Twin	443-1411	443-1410	444-1411	444-1410	
1st Bicuspid	-17°	-1°	4°	Twin	443-0611	443-0610	444-0611	444-0610	
1st Bicuspid - hook	-17°	-1°	4°	Twin	443-1611	443-1610	444-1611	444-1610	
2nd Bicuspid	-22°	-1°	4°	Twin	443-0711	443-0710	444-0711	444-0710	
2nd Bicuspid - hook	-22°	-1°	4°	Twin	443-1711	443-1710	444-1711	444-1710	
SINGLE-PATIENT KITS					.018 L	.018 R	.022 L	.022 R	
Single-Patient Kit	Upper 3	– 3, hooks on	Cuspids		74	6-4300	74	6-4400	
Single-Patient Kit	Upper 5	– 5, hooks on	Cuspids		74	6-4301	74	6-4401	
Single-Patient Kit	Upper/L	ower 3 – 3, ho	oks on C	uspids	74	6-4302	74	6-4402	
Single-Patient Kit	Upper 5	- 5/Lower 3 -	- 3, hooks	s on Cuspids	746-4303		74	6-4403	
Single-Patient Kit	Upper/L	_ower 3 - 3, no	hooks		746-4304		74	6-4404	
Single-Patient Kit	Upper 5	- 5/Lower 3 -	- 3, no ho	oks	74	6-4305	74	6-4405	
Single-Patient Kit	Upper/L	ower 5 5, no h	ooks		74	6-4306	74	6-4406	
Single-Patient Kit	Upper/L	ower 5 – 5, ho	oks		74	6-4307	746-4407		

page

2

3

10

12

INSPIRE ICE (Available in Quad packaging; 5 ea.; single-patient kit) McLAUGHLIN, BENNETT & TREVISI* Rx

tooth	torque	angulation	rot.	bracket type	part numbers				
MAXILLARY					.018 L	.018 R	.022 L	.022 R	
Central	+17	+4°	0°	twin	443-2111	443-2110	444-2111	444-2110	
Lateral	+10°	+8°	0°	twin	443-2211	443-2210	444-2211	444-2210	
Cuspid - Hook	0°	+8°	0°	twin	443-3311	443-3310	444-3311	444-3310	
Bicuspid - Hook	-7°	0°	0°	twin	443-3511	443-3510	444-3511	444-3510	

MANDIBULAR					.018 L	.018 R	.022 L	.022 R	
Anterior	-6°	0°	0°	twin	443-2011 Universal		444-2011	44-2011 Universal	
Cuspid - Hook	0°	+3°	0°	twin	443-3411	443-3410	444-3411	444-3410	
1st Bicuspid - Hook	-12°	+2°	0°	twin	443-3611	443-3610	444-3611	444-3610	
2nd Bicuspid - Hook	-17°	+2°	0°	twin	443-3711	443-3710	444-3711	444-3710	

SINGLE-PATIENT KITS		.018 L	.018 R	.022 L	.022 R
Single-Patient Kit	Inspire ICE-Upper/Lower 5 – 5, with hooks	ower 5 – 5, with hooks 746-4309			
Single-Patient Kit	Inspire ICE-Upper 5 – 5, with hooks	746-4310		746-4410	
Single-Patient Kit	Inspire ICE-Upper/Lower 3 – 3, with hooks	746-	4311	746-4	1411

^{*}Does not imply endorsement

INSPIRE ICE SUPER TORQUE & SPECIAL OPTIONS

tooth	torque	angulation	rot.	bracket type	part numbers	part numbers				
MAXILLARY					.018 L	.018 R	.022 L	.022 R		
Central	+22°	+5°	0°	Twin	443-0143	443-0142	444-0143	444-0142		
Central	+17°	+5°	0°	Twin	443-0141	443-0140	444-0141	444-0140		
Lateral	+14°	+8°	0°	Twin	443-0243	443-0242	444-0243	444-0242		
Lateral	+10°	+9°	0°	Twin	443-0241	443-0240	444-0241	444-0240		
Cuspid	+7°	+10°	0°	Twin	443-0343	443-0342	444-0343	444-0342		
Cuspid	-2°	+9°	4°	Twin	443-0351	443-0350	444-0351	444-0350		
Cuspid - hook	+7°	+10°	0°	Twin	443-1343	443-1342	444-1343	444-1342		
Cuspid – hook	-2°	+9°	4°	Twin	443-1351	443-1350	444-1351	444-1350		
Cuspid - hook	+3°	+9°	4°	Twin	443-1341	443-1340	444-1341	444-1340		

All hooks are disto-gingival unless otherwise noted.

SPIRIT MB

MECHANICAL BASE BONDING FOR AESTHETICS YOU CAN DEPEND ON

With its track record of clinical performance, Spirit™ MB is an aesthetic bracket made of a proprietary combination of polymers and a patterned base for increased mechanical retention. Spirit MB is ideal for cases where enamel wear may be a concern.



3

4

6

8

9

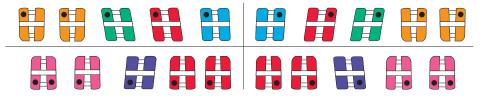
10

11

12

13

SPIRIT MB FACE-PAINT™ IDENTIFICATION SYSTEM



SpiritMB also incorporates Ormco's proprietary Face-Paint System, which is designed to facilitate bracket placement as well as identification. The facial surface is coated with a nontoxic, water-soluble dye and the recesses of the archwire slot and inner tie wing are uncolored. This creates a "cross-hairs" effect that makes placement a breeze.

MAXILLARY:

Centrals - Blue

Laterals - Red

Cuspids - Green

Bicuspids - Orange

MANDIBULAR:

Anteriors - Red

Cuspids - Purple

Bicuspids - Pink

SPIRIT MB - LEVEL ARCH MODERN (Available in 5 ea.; single-patient kit)

tooth	torque	angulation	bracket type	M/D	1/0	part numbers	5		
MAXILLARY				In Milli	meters	.018 L	.018 R	.022 L	.022 R
Central	+14°	+5°	Twin	3.5	1.3	494-0111	494-0110	495-0111	495-0110
Lateral	+7°	+8°	Twin	3.5	1.5	494-0211	494-0210	495-0211	495-0210
Cuspid	0°	+10°	Twin	3.5	1.0	494-0301	494-0300	495-0301	495-0300
Cuspid - hook	0°	+10°	Twin	3.5	1.0	494-1301	494-1300	495-1301	495-1300
Bicuspid	-7°	0°	Twin	3.1	1.0	494-0514	/Universal	495-0514	/Universal
Bicuspid - hook	-7°	0°	Twin	3.1	1.0	494-1514	/Universal	495-1514	/Universal

MANDIBULAR				In Milli	meters	.018 L	.018 R	.022 L	.022 R
Anteriors	-1°	0°	Twin	3.1	1.4	494-0025	/Universal	495-0025	/Universal
Cuspid	-7°	+6°	Twin	3.5	0.8	494-0411	494-0410	495-0411	495-0410
Cuspid - hook	-7°	+6°	Twin	3.5	0.8	494-1411	494-1410	495-1411	495-1410
1st Bicuspid	-11°	0°	Twin	3.1	1.0	494-0615	/Universal	495-0615	/Universal
1st Bicuspid - hook	-11°	0°	Twin	3.1	1.0	494-1615	/Universal	495-1615	/Universal
2nd Bicuspid	-17°	0°	Twin	3.1	1.0	494-0725	/Universal	495-0725	/Universal

All hooks are disto-gingival unless otherwise noted.

continued on next page

SPIRIT MB - LEVEL ARCH MODERN (cont'd)

SINGLE-PATIENT KITS		.018 L .018 R	.022 L .022 R
Single-Patient Kit	Upper 3 – 3		740-0222
Single-Patient Kit	Upper 3 – 3, hooks on Cuspids	740-1221	740-1222
Single-Patient Kit	Upper/Lower 3 – 3		740-0224
Single-Patient Kit	Upper/Lower 3 – 3, hooks on Cuspids	740-1223	740-1224
Single-Patient Kit	Upper 5 – 5, hooks on Cuspids	740-1225	740-1226
Single-Patient Kit	Upper/Lower 5 – 5	740-0227	740-0228
Single-Patient Kit	Upper/Lower 5 - 5, hooks on Cuspids	740-1227	740-1228

All hooks are disto-gingival unless otherwise noted.

SPIRIT MB - ADDITIONAL OPTIONS

tooth	torque	angulation	bracket type	M/D	1/0	part number	's		
MAXILLARY				In Milli		.018 L	.018 R	.022 L	.022 R
Central	+22°	+5°	Twin	3.5	1.3	494-0121	494-0120	495-0121	495-0120
Lateral	+14°	+8°	Twin	3.5	1.5	494-0221	494-0220	495-0231	495-0230
Cuspid	+7°	+10°	Twin	3.5	1.0	494-0321	494-0320	495-1301	495-1300
Cuspid - hook	+7°	+10°	Twin	3.5	1.0	494-1321	494-1320	495-1301	495-1300
MANDIBULAR				In Milli	meters	.018 L	.018 R	.022 L	.022 R
Cuspid	+7°	+5°	Twin	3.5	0.8	494-0421	494-0420	495-1301	495-1300
Cuspid – hook	+7°	+5°	Twin	3.5	0.8	494-1421	494-1420	495-0411	495-0410

All hooks are disto-gingival unless otherwise noted.

ALIAS[™]



THE WORLD'S FIRST SELF-LIGATING **SQUARE SLOT BRACKET**

Developed through collaboration with world-renowned lingual leaders, Drs. Kyoto Takemoto and Giuseppe Scuzzo, Alias offers an aesthetic alternative to labial brackets or aligners, but with the efficiency of Straight-Wire™ mechanics. Alias' unique square slot allows for optimized movement and the greater interbracket distances make the aligning stage easier.





2

3

6

8

9

12

13

Dr. Kyoto Takemoto Dr. Giuseppe Scuzzo

BRACKET FEATURES



Low bracket profile and rounded contours provides comfort, optimal fit and allows for placement on maloccluded teeth

Sliding mechanism opens easily with the lingual hinge cap opener, closes securely with slim weingart plier

Patented square slot, maximizes torque and rotational control



80 gauge mesh provides mechanical retention to the adhesive bonding base for secure bonding and custom fit

The Alias lingual bracket system features rounded contours and a low profile design for both clinical performance and patient comfort.

Simplicity

- Easy open and close Self-ligating slide makes archwire changes faster and easier.
- Custom indirect bonding setup AOA Lab creates custom setups, making bracket placement fast, simple and accurate.
- Streamlined inventory Single-patient kits to suit preferences and treatments needs.

Efficiency

Passive self-ligating mechanics - Alias is designed to minimize friction while producing light, continuous orthodontic forces that allow the teeth to move more smoothly.

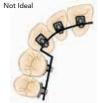
- **Enhanced sliding mechanics** Straight-Wire shape facilitates easier sliding.
- Simplified finishing bends Lingual wire replicates the labial Straight-Wire arch form, making wire bends intuitive.
- Enhanced rotational and torque control -Patented .018 x .018 square slot provides optimal control and results.

Comfort

• Enhanced patient comfort - Designed with low bracket profiles and rounded contours.







SIMPLIFIED WIRE CHANGES AND OPENING/CLOSING

The Lingual Hinge Cap Opener and Slim Weingart instruments facilitate easy and fast wire changes.

ANTERIOR | OPEN







ANTERIOR | CLOSE





POSTERIOR | OPEN





POSTERIOR | CLOSE





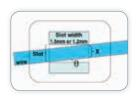
.018 X .018 SQUARE ARCHWIRE SLOT

The patented .018 x .018 square passive self-ligating slot and enhanced Straight-WireTM sliding mechanics improve torque and rotational control. Lingual brackets using the .018 x .025 slot have more play, thus less torque control, versus Alias.*



3rd-order play between square and rectangular slots and different sizes of archwires.

Square slot	.016" x .016" wire	.017" x .017" wire	.0175" x .0175" wire
.018" x .018"	~7–8° play	~3-4° play	~1–2° play
Rectangular slot	.016" x .022" wire	.017" x .022" wire	.017" x .025" wire
.018" x .025"	~5-6° play	~2-3° play	~2–3° play



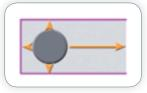
2nd-order play between STb SL Square Slot lingual brackets* with .018"x .018"square slots and different sizes of archwires.

Upper Anterior	.016" x .016" wire	.017" x .017" wire	.0175" x .0175" wire	
.018" x .018" (1.5mm wide)			~0-1° play	
Lower Anterior	.016" x .016" wire	.017" x .017" wire	.0175" x .0175" wire	
.018" x .018" (1.2mm wide)	~2–3° play	~1–2° play	~0-1° play	

Square slot .018" x .018" slot







With both round and square wires:

Tipping control: square slot = rectangular slot Rotation control: square slot superior to rectangular slot

page

20

^{*} G. Scuzzo, MD, DDS, K. Takemoto, DDS, PHD, Y. Takemoto, DDS, G. Scuzzo, DDS, L. Lombardo, DDS. "A New Self-Ligating Lingual Bracket with Square Slots", Journal of Clinical Orthodontics, Volume XLV, No. 12 (2011): 682 - 683.

GENERAL PROTOCOLS AND ARCHWIRE SEQUENCE

PROVIDED BY DRS. TAKEMOTO AND SCUZZO*

OPEN COIL SPRINGS To resolve rotations when teeth are too crowded and bracket placement isn't possible, place an open coil spring 1.3x – 1.4x the interbracket distance to help open the space.

BUCCAL ATTACHMENTS A variety of clear buccal attachments may be used to enhance buccal leveling, using inter-maxillary elastics, and for creating space.

BITE TURBOS/BITE BLOCKS As with labial treatment, the patient's bite may create a bracket to tooth interference. With lingual treatment, it is common after initial bonding for the lower anterior edge to contact the upper anterior bracket(s). Temporary resin fillings (bite turbos/bite blocks) should be placed to prevent this.

WIRE SEQUENCE

Non-Extraction Cases

Initial Leveling	
Archwire	Objective
.013 CuNiTi	For severe crowing
Option: .014 CuNiTi	For moderate crowding

Completing Leveling and Rotational Control

Archwire	Objective
.016 CuNiTi	Complete leveling and alignment including rotation correction; partial arch form stabilization
.016x016 CuNiTi	Initial torque leveling and arch form stabilization

Torque and Arch Form Control

Archwire	Objective
.018x.018 CuNiTi	Complete torque leveling and arch form stabilization

Finishing or Detailing

Archwire	Objective
.0175x.0175 TMA	If necessary for torque refinements and/or final detailing
Option: .016 TMA	Final detailing
.018x.018 SS	Control width of both U&L arches in cases with initial width discrepancy

Extraction Cases

Initial Leveling	<u> </u>
Archwire	Objective
.013 CuNiTi	For severe crowing
Option: .014 CuNiTi	For moderate crowding

Completing Leveling and Rotational Control

Archwire	Objective
.016 CuNiTi	Complete leveling and alignment including rotation correction; partial arch form stabilization
.016x016 CuNiTi	Initial torque leveling and arch form stabilization

Torque and Arch Form Control

Archwire	Objective
.018x.018 CuNiTi	Complete torque leveling and arch form stabilization
.0175x.0175 TMA	Torque establishment

Space Closure

.017x .017 SS or .018x.018 SS (if full torque control is needed with reduced posterior wire size for sliding)

Option: .016x.016 SS (if there is no need for torque control)

Finishing or Detailing

Archwire	Objective
.0175x.0175 TMA	If necessary for torque refinements and/or final detailing
Option: .016 TMA .018x.018 SS	Final detailing Control width of both U&L arches in cases with initial width discrepancy

Note: .018 x .018 archwires may fit snuggly due to normal manufacturing tolerances.

pag

2

3

4

6

7

8

9

11

12

^{*} The opinions expressed are those of Drs. Takemoto and Scuzzo. Ormco is a medical device manufacturer and does not dispense medical advice. Clinicians should use their own professional judgment in treating their patients. Drs. Takemoto and Scuzzo are paid consultants for Ormco.

SINGLE PATIENT KITS AND ARCHWIRE PACKS (Packs of 10)

part number
204-2101
204-2102
204-2103
204-2131
204-2132
204-2133

finishing or detailing:	part number
.0175 X .0175 TMA	
Straight-Wire TMA .0175 X .0175 Sm Pk10	204-2211
Straight-Wire TMA .0175 X .0175 Med Pk10	204-2212
Straight-Wire TMA .0175 X .0175 Lg Pk10	204-2213
.016 X .016 SST	
Straight-Wire SST .016 X .016 Sm Pk10	204-2321
Straight-Wire SST .016 X .016 Med Pk10	204-2322
Straight-Wire SST .016 X .016 Lg Pk10	204-2323

completing leveling and rotational control:	part number
.016 CUNITI	
Straight-Wire CuNiTi .016 Dia Sm Pk10	204-2111
Straight-Wire CuNiTi .016 Dia Med Pk10	204-2112
Straight-Wire CuNiTi .016 Dia Lg Pk10	204-2113
.016 X .016 CUNITI	
Straight-Wire CuNiTi .016 X .016 Sm Pk10	204-2121
Straight-Wire CuNiTi .016 X .016 Med Pk10	204-2122
Straight-Wire CuNiTi .016 X .016 Lg Pk10	204-2123

space closure for extraction cases:	part number
.017 X .017 SST	
Straight-Wire SST .017 X .017 Sm Pk10	204-2331
Straight-Wire SST .017 X .017 Med Pk10	204-2332
Straight-Wire SST .017 X .017 Lg Pk10	204-2333
.018 X .018 SST	
Straight-Wire SST .018 X .018 Sm Pk10	204-2301
Straight-Wire SST .018 X .018 Med Pk10	204-2302
Straight-Wire SST .018 X .018 Lg Pk10	204-2303

Bracket kits	oart number
5 PACKS	
Upper 2-2 .018 +60/0/0 3	69-0020
Lower 2-2 .018 +45/0/0 3	69-0002
U3R .018 +60/+08/+06	69-0030
U3L .018 +60/+08/+06	69-0031
L3R .018 +45/+08/+06	69-0012
L3L .018 +45/+08/+06	69-0011
Upper 4's & Lower 4's & 5's .018 0/0/0 3	69-0040
Upper 5's .018 0/0/0 3	69-0050
U6R .018 +10/0/+05	69-0060
U6L .018 +10/0/+05	69-0061
Lower 6's .018 0/0/0 3	69-0080
U7R .018 +10/0/+05 HK	69-1070
U7L .018 +10/0/+05 HK	69-1071
L7R .018 0/0/0 HK	69-1090
L7L .018 0/0/0 HK	69-1091

torque una aren renni controll	part names
.018 X .018 CUNITI	
Straight-Wire CuNiTi .018 X .018 Sm Pk10	204-2141
Straight-Wire CuNiTi .018 X .018 Med Pk10	204-2142
Straight-Wire CuNiTi .018 X .018 Lg Pk10	204-2143

instruments	part number
Slim Weingart Plier	803-0601
Lingual Hinge-cap Opener	802-1001

ALL INCLUSIVE PATIENT KITS WITH INDIRECT BONDING SETUP

AOA Lab will prepare your ALIAS patient set up for easy and convenient indirect bonding (IDB). Bracket placement accuracy is optimized with our C.L.A.S.S. system which follows your Rx, and incorporates a custom composite base, which ensures the bracket base matches each tooth's anatomy. Our experienced technicians use the Straight-Wire template and high quality adhesive products to prepare the tray for placement in your office on bonding day.

- Decrease bonding time and improve bracket placement¹
 Full assortment of ALIAS brackets and wires on hand at AOA
- Full 7X7 U/L available Soft tray holds brackets with a rigid outer tray to ensure stability and easy placement

740-0430

AOA Lab

Upper/Lower 7-7

For your complete Indirect Bonding Set up, contact AOA Lab at 800-262-5221.

Use the online Rx and order form through AOA access:

https://www.aoaaccess.com/Products/Indirect-Bonding/Alias-Straight-Wire-Indirect-Bonding-Sys

¹John. H. Hickham, D. M. (1993). Predictable Indirect Bonding. Journal of Clinical Orthodontics, 215-218.

page

LINGUAL BRACKETS

4.57 mm





3

6

8

9

11

12

13

Early Lingual Bracket

STb™ LIGHT LINGUAL SYSTEM

The STb Lingual system is designed for light-force mechanics, with reduced friction to allow teeth to move with efficiency. In most cases, a full TARG or CLASS setup is not required. Indirect bonding application can be fabricated in your own practice or by AOA laboratory.

- Designed for patient comfort to minimize impact on speech
- Discreet, aesthetic option eliminates compliance issues and misplaced aligners
- Low bracket profile at 1.5mm and rounded design provides improved comfort
- Most cases without TARG or CLASS set-up

STb™ SOCIAL 6 LIGHT LINGUAL SYSTEM

The most aesthetic option available within the STb family, STb Social 6 is aimed towards patients motivated to correct minor to moderate crowding or spacing issues affecting anterior teeth.

- Simple two-wire sequence unravels and aligns teeth
- No custom wire shaping and reduced need for composite buttons

Complete STb™ System (7-7)



Treatment Time: 6 Months

STb™ Social 6 (3-3)





Treatment Time: 8 Weeks

page

STb™ STRAIGHT-WIRE SYSTEM

Designed for treatment efficiency and patient comfort, the STb Straight-Wire and Bicuspid brackets accommodate varying patient anatomy to facilitate ideal archform development and occlusion. The bases of the brackets include compensation for use with Straight-Wire.

STb Straight-Wire Bicuspid brackets have been specifically engineered to accommodate the STb Straight-Wire. These brackets feature a lower profile than the original STb Bicuspid brackets and are available with and without a hook.

STb™ Straight-Wire (upper)



STb™ Straight-Wire (lower)



STb™ STRAIGHT-WIRE MARKING SYSTEM

5	4	3	2	1	1	2	3	4	5
	0							4	
5	4	3	2	1	1	2	∣3	4	5

	central	lateral	cuspid	1st bicuspid	2 nd bicuspid
UPPER*	Dark Blue	Pink	Green	Purple	Purple
High Torque**	Red	Red	Red		
Low Torque**	Green	Green			

LOWER*	Yellow	Yellow	Light Blue	White	Red
High Torque**			Red		
Low Torque**	Green	Green			

^{*}ID dots are disto-gingival on all brackets, including high and low torques.

^{**}ID dots are located on center of slide.

STb STRAIGHT-WIRE SYSTEM (Available in 10 ea.; single-patient kit)

tooth	torque	angle	d/o	part number
ANTERIORS				
Jpper 3 – 3 Universal*	+55°	0°	0°	369-2102
Upper 3 – 3 Universal, hook*	+55°	0°	0°	369-3102
Lower 3 – 3 Universal*	+40°	0°	0°	369-2110
Lower 3 – 3 Universal, hook*	+40°	0°	0°	369-3110
BICUSPIDS				
Upper/Lower 4 & 5 Universal	+11°	0°	0°	369-2402
Upper/Lower 4 & 5 Universal, hook	+11°	0°	0°	369-3402
Upper/Lower 4 & 5 Universal	0°	0°	0°	369-2403
Upper/Lower 4 & 5 Universal, hook	0°	0°	0°	369-3403
MOLARS				
Upper 6R, hook	+10°	0°	+5°	369-3600
Upper 6L, hook	+10°	0°	+5°	369-3601
Upper 7R, hook	+10°	0°	+5°	369-3700
Upper 7L, hook	+10°	0°	+5°	369-3701
Lower 6R, hook	0°	0°	0°	369-3610
Lower 6L, hook	0°	0°	0°	369-3611
Lower 7R, hook	0°	0°	0°	369-3710
Lower 7L, hook	0°	0°	0°	369-3711
SINGLE-PATIENT KITS				
Extraction Upper & Lower 7-7				740-0421
Upper & Lower 7-7				740-0422
Upper Only 7-7				740-0424
Extraction Upper Only 7-7		740-0425		

^{*}Parts for STb Social 6 cases

Please reference lingual arch form wires for STb light lingual system archwire part numbers $(See\ Section\ 5,\ Page\ 116)$

page

3

9

12

STb LIGHT LINGUAL SYSTEM (Available in 10 ea.; single-patient kit)

tooth	torque	angle	d/o	part number
ANTERIORS				
Upper 3 − 3 Universal*	+55°	0°	0°	369-2102
Upper 3 – 3 Universal, hook*	+55°	0°	0°	369-3102
Lower 3 – 3 Universal*	+40°	0°	0°	369-2110
Lower 3 – 3 Universal, hook*	+40°	0°	0°	369-3110

BICUSPIDS				
Upper/Lower 4 & 5 Universal	+11°	0°	0°	369-2400
Upper/Lower 4 & 5 Universal, hook	+11°	0°	0°	369-3400
Upper/Lower 4 & 5 Universal	0°	0°	0°	369-3401
Upper/Lower 4 & 5 Universal, hook	0°	0°	0°	369-2401

MOLARS				
Upper 6R, hook	+10°	0°	+5°	369-3600
Upper 6L, hook	+10°	0°	+5°	369-3601
Upper 7R, hook	+10°	0°	+5°	369-3700
Upper 7L, hook	+10°	0°	+5°	369-3701
Lower 6R, hook	0°	0°	0°	369-3610
Lower 6L, hook	0°	0°	0°	369-3611
Lower 7R, hook	0°	0°	0°	369-3710
Lower 7L, hook	0°	0°	0°	369-3711

SINGLE-PATIENT KITS		
Extraction Upper & Lower 7-7		740-0411
Upper & Lower 7-7		740-0412
Upper Only 7-7		740-0414
Upper Only 7-7		740-0415
Upper 3-3 Only*		740-0416
Upper & Lower 3-3*		740-0417
All hooks are disto-qingival unless otherwise noted.		

^{*}Parts for STb Social 6 cases

Please reference lingual arch form wires for STb light lingual system archwire part numbers (See Section 5, Page 116)

COMPLEMENTARY PRODUCTS

See various sections of this catalog for the following product that complement the Lingual brackets.

- Grengloo (See Section 6)
- Lingual Wires (See Section 5)
- Lingual Straight Wires (See Section 5)
- Demi Plus (See Section 6)

page

26

GEN 7 COMPLETE

LINGUAL APPLIANCE SYSTEM

Ormco's original lingual appliance system

- Easy to ligate more under-tie wing area
- Easy archwire insertion rounded slot openings and gingival ramp guide wires into slots
- Comfortable and compact



For Exceptional Lingual Indirect Bonding Service, Call AOA.

C.L.A.S.S. (Custom Lingual Appliance Setup Service) setups and T.A.R.G. (Torque Angulation Reference Guide) services are available from AOA. AOA maintains a complete inventory of Ormco lingual brackets and archwires. Call 800.262.5221 to discuss your lingual orthodontic needs.

GEN 7 LINGUAL APPLIANCE Available in single-patient and two-patient kit

tooth	bracket type	part numbe	part numbers				
MAXILLARY		.018 L	.018 R	.022 L	.022 R		
Central	Lingual	367-5011	367-5001	368-5011	368-5001		
Lateral	Lingual	367-5012	367-5002	368-5012	368-5002		
Cuspid	Lingual	367-5013	367-5003	368-5013	368-5003		
Bicuspid	Lingual	367-504	367-5044/Universal 36		-5044/Universal		
Molar	Twin	367-1816	367-1806	368-1816	368-1806		
Molar - weldable	Twin	367-1916	367-1906	368-1916	368-1906		
Molar - weldable	Twin, transpalatal sheath	367-004	9/Universal	368-004	19/Universal		
Molar	Hinge cap	367-1616	367-1606	368-1616	368-1606		
Molar - weldable	Hinge cap	367-1716	367-1706	368-1716	368-1706		
Molar	Terminal tube	367-1316	367-1306	368-1216	368-1206		
Molar - weldable	Terminal tube	367-1016	367-1006	136-1616	136-1606		

page

5	
_	

10

. . .

GEN 7 LINGUAL APPLIANCE (cont'd) Available in single-patient and two-patient kit

tooth	bracket type	part numbe	part numbers				
MANDIBULAR		.018 L	.018 R	.022 L	.022 R		
Anterior	Lingual	367-505	0/Universal	368-505	0/Universal		
Cuspid	Lingual	367-5033	367-5023	368-5033	368-5023		
Bicuspid	Lingual	367-504	4/Universal	368-504	14/Universal		
Molar	Twin	367-1836	367-1826	368-1836	368-1826		
Molar - weldable	Twin	367-1936	367-1926	368-1936	368-1926		
Molar	Hinge cap	367-1636	367-1626	368-1636	368-1626		
Molar - weldable	Hinge cap	367-1736	367-1726	368-1736	368-1726		
Molar	Terminal tube	367-1336	367-1326	368-1236	368-1226		
Molar - weldable	Terminal tube	367-1036	367-1026				
SINGLE-PATIENT KITS		.018 L	.018 R	.022 L	.022 R		
Anterior	Lingual	367-505	0/Universal	368-505	0/Universal		
Cuspid	Lingual	367-5033	367-5023	368-5033	368-5023		

All lingual brackets include a hook, except the upper molar twin with transpalatal sheath.



Molar – Twin with Transpalatal Sheath



Molar – Twin with Hook



Anterior Assembly



Molar – Hinge Cap with Hook

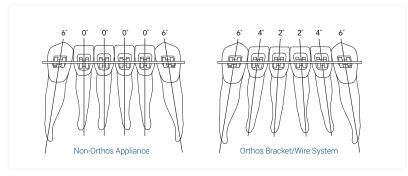
ORTHOSTM

Straight-Wire Simplified

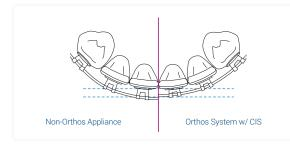


INS AND OUTS OF ORTHOS

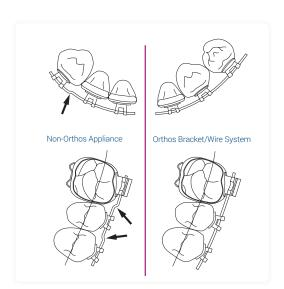
Orthos is derived from computer-aided anatomical analysis of hundreds of orthodontic cases and was the first scientifically based, computer-engineered, coordinated system of brackets and wires. The bracket geometries and a coordinated arch form are designed to help reduce the common challenges of everyday treatment and the need for compensating wire bends when compared with non-Orthos appliances.



▲ Progressive distal root tip for ideal root alignment



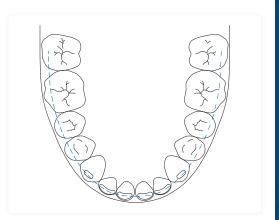
◆ Low-profile lower anterior brackets with compensated-slot cuspids and a coordinated arch form are designed to reduce occlusal interference and provide greater patient comfort.



 Improved cuspid-to-lateral and bicuspid-to-molar transitions reduce the need for common first-order bends

COORDINATED ARCHWIRE SYSTEM

The bio-engineered geometries of the Orthos appliance are designed to work specifically with the coordinated archwire system. The Orthos arch form comes in a full complement of sizes, alloys and configurations to treat your cases effectively and efficiently from start to finish.



 Orthos Bracket/Wire System achieves a smooth, coordinated arch form

page

APPLIANCE SYSTEMS

3

5

6

8

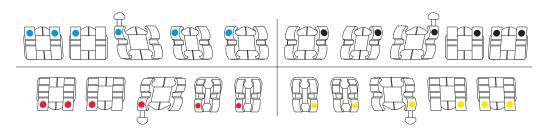
9

10

11

12

ORTHOS MARKING SYSTEM



All brackets are color-coded by quadrant:

Upper right - Blue Upper Left - Black Lower right - Red Lower Left - Yellow

- The dimple or paint mark is on the distogingival tie wing unless otherwise noted
- Upper and lower 2nd bicuspids have dimples/paint on both gingival tie wings
- Upper centrals are wider than upper laterals
- The lower laterals, cuspids and bicuspids also feature a scribe line on the occlusal tie wing

 Because of the specificity of the Orthos appliance, there are no universal brackets

To achieve the proper expression of the Orthos appliance, all brackets should be placed at the following heights (based on the average patient):

	MAXILLARY	MANDIBULAR
Central	4.4 mm	3.9 mm
Lateral	3.8 mm	3.9 mm
Cuspid	4.4 mm	4.6 mm
1st Bicuspid	4.1 mm	3.9 mm
2nd Bicuspid	3.6 mm	3.9 mm

ORTHOS

tooth	torque	angle	rot.*	bracket type	part numbers			
MAXILLARY					.018 L	.018 R	.022 L	.022 R
Central	+15	+5	0	Twin	454-0111	454-0110	455-0111	455-0101
Lateral	+9	+9	-4.5°	Twin	454-0211	454-0210	455-0211	455-0210
Lateral	+9	+9	0°	Twin	454-0213	454-0212	455-0213	455-0212
Cuspid	-3	+10	0°	Twin	454-0311	454-0310	455-0311	455-0310
Cuspid - hook	-3	+10	0	Twin	454-1311	454-1310	455-1311	455-1310
1st Bicuspid	-6	0	0	Twin G/O	454-0411	454-0410	455-0411	455-0410
1st Bicuspid - hook	-6	0	0	Twin G/O	454-1411	454-1410	455-1411	455-1410
1st Bicuspid	-6	0	0	Twin	454-0413	454-0412	455-0413	455-0412
1st Bicuspid - hook	-6	0	0	Twin	454-1413	454-1412	455-1413	455-1412
2nd Bicuspid	-8	+4	0	Twin G/O	454-0511	454-0510	455-0511	455-0510
2nd Bicuspid - hook	-8	+4	0	Twin G/O	454-1511	454-1510	455-1511	455-1510
2nd Bicuspid	-8	+4	0	Twin	454-0513	454-0512	455-0513	455-0512

All hooks are disto-gingival unless otherwise noted. *Compensation in Slot/Distal offset

continued on next page

page

ORTHOS (cont'd)

tooth	torque	angle	rot.*	bracket type	part numbe	rs		
MAXILLARY					.018 L	.018 R	.022 L	.022 R
2nd Bicuspid - hook	-8	+4	0	Twin	454-1513	454-1512	455-1513	455-1512
1st Molar	-10	0	15	Accent single	340-5116	340-4116	342-5115	342-4115
1st Molar - weldable	-10	0	15	Peerless .045 combo	195-0210	196-0210	195-0209	196-0209
2nd Molar	-10	0	15	Accent single	340-5116	340-4116	342-5115	342-4115
2nd Molar - weldable	-10	0	15	Accent single	515-0116	514-0116	515-0115	514-0115
MANDIBULAR					.018 L	.018 R	.022 L	.022 R
Central	-5	+2	0	Twin	454-0615	454-0610	455-0615	455-0610
Lateral	-5	+4	0	Twin	454-0625	454-0620	455-0625	455-0620
Lateral	-5	+4	-4.5	Twin	454-0635	454-0630	455-0635	455-0630
Cuspid	-5	+4	-4.5	Twin	454-0711	454-0710	455-0711	455-0710
Cuspid - hook	-5	+4	-4.5	Twin	454-1711	454-1710	455-1711	455-1710
1st Bicuspid	-7	+3	0	Twin - G/O	454-0813	454-0812	455-0813	455-0812
1st Bicuspid - hook	-7	+3	0	Twin - G/O	454-1813	454-1812	455-1813	455-1812
1st Bicuspid	-7	+3	0	Twin	454-0815	454-0814	455-0815	455-0814
1st Bicuspid - hook	-7	+3	0	Twin	454-1815	454-1814	455-1815	455-1814
2nd Bicuspid	-9	+3	0	Twin - G/O	454-0911	454-0910	455-0911	455-0910
2nd Bicuspid - hook	-9	+3	0	Twin - G/O	454-1911	454-1910	455-1911	455-1910
2nd Bicuspid	-9	+3	0	Twin	454-0913	454-0912	455-0913	455-0912
2nd Bicuspid - hook	-9	+3	0	Twin			455-1913	455-1912
1st Molar	-10	0	0	Accent single	340-5118	340-4118	342-5117	342-4117
1st Molar - weldable	-10	0	0	Peerless .045 combo	189-0300	190-0300	189-0299	190-0299
2nd Molar	-10	0	5	Accent single	340-4114	340-5114	342-4113	342-5113
2nd Molar - weldable	-10	0	5	Accent single	514-0114	515-0114	514-0113	515-0113

All hooks are disto-gingival unless otherwise noted. *Compensation in Slot/Distal offset

TITANIUM ORTHOS™

Straight-Wire Perfected

COORDINATED SYSTEM

Titanium Orthos combines the scientifically-based Orthos Rx bracket and wire system with the material benefits of titanium.

- Hypoallergenic, made without nickel
- Tooth-shaped pads for ideal placement
- Biocompatible and corrosion-resistant





FIT AND FORGET

Tooth-specific pad shapes and contours make Titanium Orthos brackets easy to place for more accurate finishing and minimizes mid-treatment repositioning.

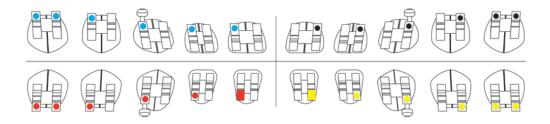
- Tooth-shaped pads on every bracket for easy and consistent placement
- Excellent mechanical bond retention due to material and pad design

COMPENSATION IN SLOT (CIS)

Compensation is cut into the slot of the lower cuspid brackets to allow the archwire to sweep as close to the tooth surface as is practical. This allows a reduction in the profile of the lower anterior brackets. The Compensation In Slot (CIS) geometry does not "rotate" the tooth. The CIS geometry does, in conjunction with the archwires, compensate for 1st order discrepancies.

page

TITANIUM ORTHOS MARKING SYSTEM



TITANIUM ORTHOS (Available in Quad™ packaging, 10ea; single-patient kits)

tooth	torque	angle	rot.*	bracket type	part number	'S		
MAXILLARY					.018 L	.018 R	.022 L	.022 R
Central	+22°	+5°	0°	High	448-8119	448-8118	449-8119	449-8118
Central	+15°	+5°	0°	Standard	448-6111	448-6110	449-6111	449-6110
Lateral	+14°	+9°	-4.5°	High	448-8219	448-8218	449-8219	449-8218
Lateral	+14°	+9°	0°	High, non CIS	448-8217	448-8216	449-8217	449-8216
Lateral	+9°	+9°	-4.5°	Standard	448-6211	448-6210	449-6211	449-6210
Lateral	+9°	+9°	0°	Standard, non CIS	448-6213	448-6212	449-6213	448-6212
Lateral - hook	+9°	+9°	-4.5°	Standard	448-9211	448-9212	449-9211	448-9212
Cuspid	+7°	+10°	0°	Super	448-8319	448-8318		
Cuspid - hook	+7°	+10°	0°	Super, M/G hook	448-9319	448-9318	449-9319	449-9318
Cuspid	-3°	+10°	0°	Standard	448-6311	448-6310	449-6311	449-6310
Cuspid - hook	-3°	+10°	0°	Standard	448-7311	448-7310	449-7311	449-7310
1st Bicuspid	-6°	0°	0°	Standard, G/O	448-6411	448-6410	449-6411	449-6410
1st Bicuspid - hook	-6°	0°	0°	Standard, G/O	448-6413	448-6412	449-6413	449-6412
2nd Bicuspid	-8°	+4°	0°	Standard, G/O	448-6511	448-6510	449-6511	449-6510
2nd Bicuspid - hook	-8°	+4°	0°	Standard, G/O	448-6513	448-6512	449-6513	449-6512
1st Molar - hook	-10°	0°	10°	Single	448-1201	448-0201	449-1201	449-0201
1st Molar - hook	-10°	0°	15°	Single	448-2116	448-2016	449-2116	449-2016
2nd Molar - hook	-10°	0°	15°	Single	448-2117	448-2017	449-2117	449-2017
2nd Molar - hook	-10°	0°	6°	Single	448-1202	448-0202	449-1202	449-0202
2nd Molar - hook	-27°	0	6	Single	448-1203	448-0203	449-1203	449-0203

All bicuspid brackets are gingivally offset. All hooks are distogingival unless otherwise noted.

*Compensation in Slot/Distal offset

continued on next page

SECTION 01

3

4

6

8

9

11

12

TITANIUM ORTHOS (cont'd)

tooth	torque	angle	rot.*	bracket type	part number	part numbers		
MANDIBULAR					.018 L	.018 R	.022 L	.022 R
Central	-5	+2	0	Standard	448-6615	448-6610	449-6615	449-6610
Central	-10	+2	0	Low	448-8617	448-8612	449-8617	449-8612
Lateral	-5°	+4°	-4.5°	Standard	448-6625	448-6620	449-6625	449-6620
Lateral	-5°	+4°	0°	Standard, non CIS	448-8629	448-8624	449-8629	449-8624
Lateral	-10°	+4°	0°	Low	448-8627	448-8622	449-8627	449-8622
Cuspid	+7°	+6°	-4.5°	High	448-8719	448-8718		
Cuspid - hook	+7°	+6°	-4.5°	High, M/G hook	448-9719	448-9718		
Cuspid - hook	+7°	+6°	-4.5°	High			449-9721	449-9720
Cuspid	+6°	+6°	-4.5°	Standard	448-6711	448-6710	449-6711	449-6710
Cuspid - hook	+6°	+6°	-4.5°	Standard	448-7711	448-7710	449-7711	449-7710
1st Bicuspid	-7°	+3°	0°	Standard, G/O	448-6813	448-6812	449-6813	449-6812
1st Bicuspid - hook	-7°	+3°	0°	Standard, G/O	448-6815	448-6814	449-6815	449-6814
2nd Bicuspid	-9°	+3°	0°	Standard, G/O	448-6911	448-6910	449-6911	449-6910
2nd Bicuspid - hook	-9°	+3°	0°	Standard, G/O	448-6913	448-6912	449-6913	449-6912
2nd Bicuspid	+17°	+3°	0°	Low, G/O	448-8917	448-8916		
2nd Bicuspid - hook	+17°	+3°	0°	Low, G/O	448-9917	448-9916		
1st Molar - hook	-10°	0°	0°	Single	448-2126	448-2026	449-2126	449-2026
1st Molar - hook	-22°	0°	0°	Single	448-1204	448-0204	449-1204	449-0204
1st Molar - hook	-22°	0°	5°	Single	448-1206	448-0206	449-1206	449-0206
2nd Molar - hook	-10°	0°	5°	Single	448-2127	448-2027	449-2127	449-2027
2nd Molar - hook	-22°	0°	5°	Single	448-1205	448-0205	449-1205	449-0205

SINGLE-PATIENT KITS			
Single-Patient Kit	Upper/Lower 5 — 5, hooks on Cuspids	740-1278	740-1279
Single-Patient Kit	Upper/Lower 7 — 7, hooks on Cuspids and Molars	740-1280	740-1281

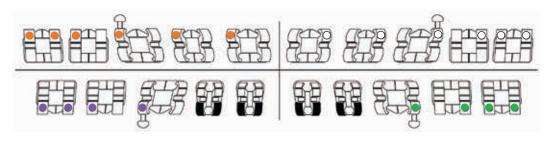
 $\label{eq:all-bicuspid} \mbox{All bicuspid brackets are gingivally offset}.$

All hooks are disto-gingival unless otherwise noted.

^{*}Compensation in Slot/Distal offset

ORTHOS AP™

ORTHOS AP MARKING SYSTEM



• All brackets are color-coded by quadrant:

Upper right - Orange Lower right - Purple

Upper Left - White Lower Left - Green

Lower anteriors - Black

The dimple or paint mark is on the disto-gingival tie wing unless otherwise noted

- Upper and lower 2nd bicuspids have dimples/paint on both gingival tie wings
- Upper centrals are wider than upper laterals

The lower laterals, cuspids and bicuspids also feature a scribe line on the occlusal tie wing

To achieve the proper expression of the Orthos appliance, all brackets should be placed at the following heights (based on the average patient):

	MAXILLARY	MANDIBULAR
Central	4.6 mm	4.0 mm
Lateral	3.9 mm	4.0 mm
Cuspid	4.7 mm	4.8 mm
1st Bicuspid	4.5 mm	4.0 mm
2nd Bicuspid	3.6 mm	4.0 mm

ORTHOS AP (Available in Quad packaging, 10 ea)

				1				
tooth	torque	angle	rot.*	bracket type	part number	'S		
MAXILLARY					.018 L	.018 R	.022 L	.022 R
Central	+11	+4	0	Twin	348-8111	348-8110	349-8111	349-8110
Lateral	+9	+6	-3	Twin	348-8211	348-8210	349-8211	349-8210
Cuspid - hook	0	+8	-4	Twin	348-9311	348-9310	349-9311	349-9310
1st Bicuspid	-2	+4	0	Twin - G/O	348-8411	348-8410	349-8411	349-8410
2nd Bicuspid	-3	+6	0	Twin - G/O	348-8511	348-8510	349-8511	349-8510
MANDIBULAR					.018 L	.018 R	.022 L	.022 R
Central	+3	0	0	Twin	348-862	0/Universal	349-862	:0/Universal
Lateral	-2	+2	-6	Twin	348-8711	348-8710		
Cuspid - hook	-2	+2	-6	Twin	348-9711	348-8812	349-9711	349-9710
1st Bicuspid	-8	+3	0	Twin - G/O	348-8813	348-8812	349-8813	349-8812
2nd Bicuspid	-8	+6	0	Twin - G/O	348-8911	348-8910	349-8911	349-8910

All hooks are disto-gingival unless otherwise noted.

*Compensation in Slot

3

6

8

9

11

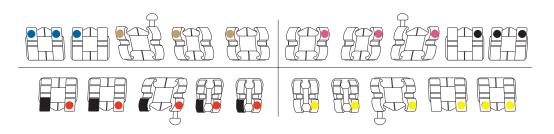
12

BIOS™ SYSTEM

Bringing Orthos Technology To A Light-Wire, High-Torque Prescription



BIOS MARKING SYSTEM



• All brackets are color-coded by quadrant:

Upper right - Blue, Tan
Lower right - Red

Upper Left - Pink, Black Lower Left - Yellow

- The dimple or paint mark will be on the disto-gingival tie wing, unless otherwise noted
- Upper and lower 2nd bicuspids have dimples/paint on both gingival tie wings
- Upper centrals are wider than upper laterals
- Lower laterals, cuspids and bicuspids also feature a scribe line on the occlusal tie wings

 Because of the specificity of the Bios appliance, there are no universal brackets

To achieve the proper expression of the Bios appliance, all brackets should be placed at the following heights (based on the average patient):

	MAXILLARY	MANDIBULAR
Central	4.4 mm	3.9 mm
Lateral	3.8 mm	3.9 mm
Cuspid	4.4 mm	4.6 mm
1st Bicuspid	4.1 mm	3.9 mm
2nd Bicuspid	3.6 mm	3.9 mm

BIOS

tooth	torque	angle	rot.*	bracket type	part numbers			
MAXILLARY					.018 L	.018 R	.022 L	.022 R
Central	+22	+5	0	Twin	348-6119	348-6118		
Lateral	+14	+9	-4.5	Twin	348-6219	348-6218		
Cuspid	+7	+10	0	Twin	348-6319	348-6318		
Cuspid - hook	+7	+10	0	Twin, M/G hook	348-7319	348-7318		
1st Bicuspid	-6	0	0	Twin			455-0413	455-0412

All hooks are disto-gingival unless otherwise noted.

*Compensation in Slot/Distal offset

continued on next page

page

36

APPLIANCE SYSTEMS

BIOS (cont'd)

tooth

MAXILLARY					.018 L	.018 R	.022 L	.022 R
1st Bicuspid - hook	-6	0	0	Twin, G/O			455-1411	455-1410
2nd Bicuspid	-8	+4	0	Twin, G/O			455-0511	455-0510
2nd Bicuspid - hook	-8	+4	0	Twin, G/O			455-1511	455-1510
1st Molar	-10	0	15	Accent double	340-1240	340-0240	342-1239	342-0239
1st Molar - weldable	-10	0	15	Accent double	521-0238	520-0238	521-0239	520-0239
2nd Molar	-10	0	15	Accent single, distal extension	340-5216	340-4216	342-5215	342-4215
2nd Molar - weldable	-10	0	15	Accent single, distal extension	515-0216	514-0216	515-0215	514-0215
MANDIBULAR					.018 L	.018 R	.022 L	.022 R
Central	-5	+2	0	Twin			455-0615	455-0610
Lateral	-5	+4	0	Twin			455-0625	455-0620
Cuspid	+7	+6	-4.5	Twin	348-6719	348-6718		
Cuspid - hook	+7	+6	-4.5	Twin, M/G hook	348-7719	348-7718		
Cuspid - hook	+7	+6	-4.5	Twin			455-1721	455-1720
1st Bicuspid	-7	+3	0	Twin - G/O			455-0813	455-0812
1st Bicuspid - hook	-7	+3	0	Twin - G/O			455-1813	455-1812
2nd Bicuspid	-17	+3	0	Twin - G/O	348-6917	348-6916		
2nd Bicuspid - hook	-17	+3	0	Twin - G/O	348-7917	348-7916		
2nd Bicuspid	-17	+3	0	Twin	454-0919	454-0918		
2nd Bicuspid - hook	-17	+3	0	Twin	454-1919	454-1918		
1st Molar	-27	0	+5	Accent double	340-5132	340-4132	342-1231	342-0231
1st Molar - hook - weldable	-27	0	+5	Accent double	521-0232	520-0232	521-0231	520-0231
2nd Molar	-27	0	+5	Accent single, distal extension	340-5232	340-4232	342-5231	342-4231
2nd Molar - hook - weldable	-27	0	+5	Accent single, distal extension	515-0232	514-0232	515-0231	514-0231

torque angle rot.* bracket type part numbers

All hooks are disto-gingival unless otherwise noted.

*Compensation in Slot/Distal offset

3

2

4

5

6

7

8

10

9

11

12

MINI DIAMOND™ TWIN



The Mini Diamond was developed in response to a patient need for a smaller, more aesthetic metal bracket. Mini Diamond offers improved aesthetics in a miniaturized bracket without compromising function.

- Designed for patient comfort
- Improved utility with refined Hemi Hooks™ and permanent I.D. marking system
- Made from extremely durable stainless steel for strength and performance

MINI DIAMOND TWIN

tooth	torque	angle	bracket type	M/D	1/0	part number	'S		
MAXILLARY				In Mill	meters	.018 L	.018 R	.022 L	.022 R
Central	0	0	Twin	3.8	0.8	350-010	4/Universal	351-010	4/Universal
Central	+7	+5	Twin	3.8	0.8	350-0121	350-0120	351-0121	351-0120
Central	+14	+5	Twin	3.8	0.8	350-0131	350-0130	351-0131	351-0130
Central	+14	+5	Twin	3.4	0.8	350-0171	350-0170	351-0171	351-0170
Central	+22	+5	Twin	3.8	0.8	350-0141	350-0140	351-0141	351-0140
Central	+22	+5	Twin	3.4	0.8	350-0181	350-0180	351-0181	351-0180
Lateral	0	0	Twin	3.1	1.0	350-020	4/Universal	351-020	4/Universal
Lateral	0	+8	Twin	3.1	1.0	350-0211	350-0210		
Lateral	+3	+8	Twin	3.1	1.0	350-0241	350-0240	351-0241	351-0240
Lateral	+7	+8	Twin	3.1	1.0	350-0251	350-0250	351-0251	351-0250
Lateral - hook	+7	+8	Twin	3.1	1.0	350-1251	350-1250	351-1251	351-1250
Lateral	+7	+8	Twin	2.7	0.8	350-0271	350-0270	351-0271	351-0270
Lateral - hook	+7	+8	Twin	2.7	0.8	350-2271	350-2270		
Lateral	+14	+8	Twin	3.1	0.8	350-0231	350-0230	351-0231	351-0230
Lateral	+14	+8	Twin	3.1	0.8	350-0261	350-0260	351-0261	351-0260

All hooks are disto-gingival unless otherwise noted.

continued on next page

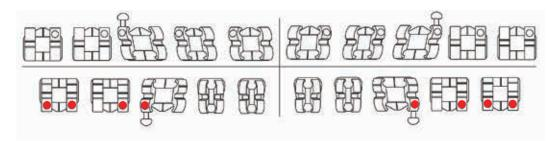
tooth	torque	angle	bracket type	M/D	1/0	part number	rs		
MAXILLARY				In Mill	meters	.018 L	.018 R	.022 L	.022 R
Cuspid	+7	+10	Twin	3.4	0.5	350-0341	350-0340	351-0341	351-0340
Cuspid - hook	+7	+10	Twin	3.4	0.5	350-1341	350-1340		
Cuspid - hook	+7	+10	Twin, M/G hook	3.4	0.5	350-1361	350-1360		
Cuspid/Bicuspid - hook	+7	+10	Twin	3.2 0.5 350-1381		350-1380	351-1381	351-138	
Bicuspid	-7	0	Twin	3.2	0.5	350-0514	4/Universal	351-051	4/Universal
Bicuspid	-7	0	Twin, G/O	3.2	0.5	351-0534	4/Universal	351-053	4/Universal
Bicuspid - hook	-7	0	Twin	3.2	0.5	350-1511	350-1510	351-1511	351-151
Bicuspid	0	0	Twin	3.2	0.5	350-050	5/Universal	351-050	5/Universal
Bicuspid	0	0	Twin, G/O	3.2	0.5	350-0526	5/Universal	351-052	5/Universal
MANDIBULAR				In Mill	meters	.018 L	.018 R	.022 L	.022 R
Anterior	-6	0	Twin, semi-wedge	2.3	1.2		5/Universal		5/Universal
Anterior	-1	0	Twin, semi-wedge on mini pad	2.3	1.2		5/Universal		5/Universal
Anterior	-1	0	Twin, semi-wedge	2.3	1.2	350-006	5/Universal	351-006	5/Universal
Anterior	0	0	Twin, semi-wedge	2.3	1.2	350-001	5/Universal	351-001	5/Universal
Anterior	+4	0	Twin, semi-wedge	2.3	1.2			351-004	5/Universal
Cuspid	-11	+6	Twin	3.2	0.4	350-0443	350-0442	351-0443	351-044
Cuspid - hook	-11	+6	Twin	3.2	0.4	350-1443	350-1442	351-1443	351-144
Cuspid	-7	+6	Twin	3.2	0.4	350-0433	350-0432	351-0433	351-043
Cuspid - hook	-7	+6	Twin	3.2	0.4	350-1433	350-1432	351-1433	351-143
Cuspid	0	+6	Twin	3.2	0.4	350-0423	350-0422	351-0423	351-042
Cuspid - hook	0	+6	Twin	3.2	0.4	350-1423	350-1422	351-1423	351-142
Cuspid	+7	+5	Twin	3.2	0.4	350-0463	350-0462	351-0463	351-046
Cuspid - hook	+7	+5	Twin, M/G hook	3.2	0.4	350-1473	350-1472		
1st Bicuspid	-17	0	Twin	3.2	0.5	350-062	5/Universal	351-073	5/Universa
1st Bicuspid - hook	-17	0	Twin	3.2	0.5	350-1623	350-1622	351-1623	351-162
1st Bicuspid	-17	0	Twin	3.2	0.5	350-064	5/Universal	351-064	5/Universa
1st Bicuspid - hook	-17	0	Twin	3.2	0.5	350-1643	350-1642	351-1643	351-164
1st Bicuspid	-11	0	Twin	3.2	0.5	350-061	5/Universal	351-061	5/Universa
1st Bicuspid - hook	-11	0	Twin	3.2	0.5	350-1613	350-1612	351-1613	351-161
1st Bicuspid	-11	0	Twin	3.2	0.5	350-063	5/Universal	351-063	5/Universa
1st Bicuspid - hook	-11	0	Twin	3.2	0.5	350-1633	350-1632	351-1633	351-163
2nd Bicuspid	-22	0	Twin	3.2	0.5	350-073	5/Universal	351-073	5/Universa
2nd Bicuspid - hook	-22	0	Twin	3.2	0.5	350-1733	350-1732	351-1733	351-173
2nd Bicuspid	-22	0	Twin	3.2	0.5	350-075	5/Universal	351-075	5/Universa
2nd Bicuspid - hook	-22	0	Twin	3.2	0.5	350-1753	350-1752	351-1753	351-175
2nd Bicuspid	-17	0	Twin	3.2	0.5	350-073	5/Universal	351-073	5/Universa
2nd Bicuspid - hook	-17	0	Twin	3.2	0.5	350-1723	350-1722	351-1723	351-172
2nd Bicuspid	-17	0	Twin	3.2	0.5	350-073	5/Universal	351-073	5/Universa
2nd Bicuspid - hook	-17	0	Twin	3.2	0.5	350-1743	350-1742	351-1743	351-174
					1				

APPLIANCE SYSTEMS

All hooks are disto-gingival unless otherwise noted.

MINI DIAMOND

MINI DIAMOND MARKING SYSTEM



- Open dimple (°) = Maxillary
- Red dimple (•) = Mandibular
- On Mini Diamond or other angulated assemblies, the dimple is on the disto-gingival tie wing (twin) or gingival tie wing (single)
- On non-angulated assemblies, dimples can be on either gingival tie wing
- On lower bicuspids, where torques differ, the 2nd bicuspids have dimples on both gingival tie wings
- The lower cuspids and bicuspids also feature a scribe line on the occlusal tie wings

MINI DIAMOND VERTICAL SLOT (.018 x .018)

tootii	torque	aligie	Diacket type	11/0	'/ -	Part Hulliber	3			
MAXILLARY				In Milli	meters	.018 L	.018 R	.022 L	.022 R	
Central	+14	+5	Vertical Slot	3.4	0.8	350-6131	350-6130	351-6131	351-6130	
Lateral	+7	+8	Vertical Slot	2.7	1.1	350-6251	350-6250	351-6251	351-6250	
Cuspid	0	+10	Vertical Slot	3.2	0.6	350-6331	350-6330	351-6331	351-6330	
Cuspid - hook	0	+10	Vertical Slot	3.2	0.6	350-7331	350-7330	351-7331	351-7330	
Bicuspid	-7	0	Vertical Slot	3.2	0.6	350-6514	/Universal	351-6514	1/Universal	
Bicuspid	-7	0	Vertical Slot, G/O	3.2	0.6	350-6534	l/Universal	351-6534/Universal		
Bicuspid	0	0	Vertical Slot	3.2 0.6		351-6506/Universal				
Bicuspid	0	0	Vertical Slot, G/O	3.2 0.6 350-653		350-6536	J/Universal	351-6536	5/Universal	
MANDIBULAR				In Mill	meters	.018 L	.018 R	.022 L	.022 R	
Anterior	-1	0	Vertical Slot, semi-wedge	2.3	1.3	350-6025	J/Universal	351-6025	5/Universal	
Cuspid	-7	+6	Vertical Slot	3.2	0.6	350-6433	350-6432	351-6433	351-6432	
Cuspid - hook	-7	+6	Vertical Slot	3.2	0.6	350-7433	350-7432	351-7433	351-7432	
1st Bicuspid	-11	0	Vertical Slot	3.2	0.6	350-6615	J/Universal	351-6618	5/Universal	
1st Bicuspid	-11	0	Vertical Slot, G/O	3.2	0.6	350-6635	5/Universal	351-6635	5/Universal	
2nd Bicuspid	-17	0	Vertical Slot	3.2	0.6	350-6725	5/Universal	351-6725/Universal		
2nd Bicuspid	-17	0	Vertical Slot, G/O	3.2	0.6	350-6745	5/Universal	351-6745/Universal		

All hooks are disto-gingival unless otherwise noted.

page

MINI-TWIN[™]

The Mini-Twin brings a rhomboid design to a Straight-Wire™ appliance system. The Mini-Twin is designed to give you the control you demand in an appliance that is more aesthetic and comfortable for your patients.



3

4

6

8

9

10

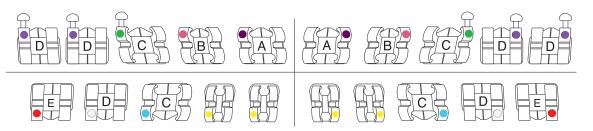
11

12

13

- Mini-Twin appliances feature 80 guage mesh pads on both upper and lower bicuspids
- The vertical scribe line aligns with the crown-long axis, simplifying bracket placement. As is the case with all Straight-Wire appliances, the archwire slot of Mini-Twin appliances is engineered to align with the horizontal axis of the tooth
- Mini-Twins are available in Andrews and Roth* prescriptions, and are fully interchangeable with any other Straight-Wire appliance system. Options include hooks/no hooks, gingival offsets on bicuspids, super torque on upper anteriors and surgical sets

MINI-TWIN MARKING SYSTEM



Bracket ID illustration represents the Andrews prescription.

The color ID is on the disto-gingival tie wing, so that bracket identification is easy. For added accuracy, the upper brackets have a cast dot ID and all brackets have cast letters in the saddle of the bracket identifying the tooth position.

	central	lateral	cuspid	1 st bicuspid	2 nd bicuspid
UPPER	Dark Blue	Pink	Green	Purple	Purple
Andrews	D/G dot, "A"	D/G dot, "B"	D/G dot, "C"	D/G dot, "D"	D/G dot, "D"
Roth*	D/G dot, "X"	D/G dot, "Y"	D/G dot, "H"	D/G dot, "J"	D/G dot, "J"
Super Torque	D/G dot, "L"	D/G dot, "O"	D/G dot, "N"		
Surgical Set			D/G dot, "S"		

LOWER	Yellow	Yellow	Light Blue	White	Red
Andrews	No mark	No mark	D/G dot,"C"	D/G dot,"D"	D/G dot, "E"
Roth*	No mark	No mark	D/G dot, "H"	D/G dot, "J"	D/G dot, "K"

All hooks are disto-gingival unless otherwise noted.

pag

^{*} Does not imply endorsement.

MINI-TWIN (Available in Quad packaging, 10 ea.)

tooth	torque	angle	rot.	bracket type	part numbe	part numbers				
MAXILLARY					.018 L	.018 R	.022 L	.022 R		
Central	+17°	+5°	0°	Twin	328-0141	328-0140	329-0141	329-0140		
Central	+12°	+5°	0°	Twin	328-0111	328-0110	329-0111	329-0110		
Central	+7°	+5°	0°	Twin	328-0121	328-0120	329-0121	329-0120		
Lateral	+3°	+9°	0°	Twin	328-0221	328-0220	329-0221	329-0220		
Lateral	+8°	+9°	0°	Twin	328-0211	328-0210	329-0211	329-0210		
Lateral	+10°	+9°	0°	Twin	328-0241	328-0240	329-0241	329-0240		
Lateral – hook	+3°	+9°	0°	Twin	328-1221	328-1220				
Cuspid	-7°	+11°	0°	Twin	328-0321	328-0320	329-0321	329-0320		
Cuspid	-2°	+9°	4°	Twin			329-0351	329-0350		
Cuspid	-2°	+13°	4°	Twin			329-0313	329-0312		
Cuspid - hook	-7°	+11°	0°	Twin	328-1321	328-1320	329-1321	329-1320		
Cuspid – hook	-2°	+9°	4°	Twin	328-1351	328-1350	329-1351	329-1350		
Cuspid – hook	-2°	0°	4°	Twin	328-1317	328-1316				
Cuspid – hook	-2°	+13°	4°	Twin, long radius			329-1311	329-1310		
Cuspid - hook	-2°	+13°	4°	Twin	328-1313	328-1312	329-1313	329-1312		
Cuspid – hook	0°	+6°	0°	Twin	328-1331	328-1330	329-1331	329-1330		
Cuspid – hook	+3°	+9°	4°	Twin			329-1341	329-1340		
Bicuspid	-7°	0°	2°	Twin	428-0511	428-0510	429-0511	429-0510		
Bicuspid	-7°	0°	0°	Twin	428-0521	428-0520	429-0521	429-0520		
Bicuspid	-7°	0°	0°	Twin, G/O	428-0571	428-0570	429-0571	429-0570		
Bicuspid	-7°	0°	2°	Twin, G/O	428-0575	428-0574	429-0575	429-0574		
Bicuspid - hook	-7°	0°	2°	Twin	428-1511	428-1510	429-1511	429-1510		
Bicuspid - hook	-7°	0°	0°	Twin	428-1521	428-1520	429-1521	429-1520		
Bicuspid - hook	-7°	0°	0°	Twin, G/O	428-1571	428-1570	429-1571	429-1570		
Bicuspid - hook	-7°	0°	2°	Twin, G/O			429-1573	429-1572		
Bicuspid - hook	-7°	0°	2°	Twin, M/G hook			429-2511	429-2510		
Bicuspid - hook	-7°	0°	0°	Twin, M/G hook	428-2521	428-2520				
MANDIBULAR					.018 L	.018 R	.022 L	.022 R		
Anterior	-1°	0°	0°	Twin	328-0021	328-0020	329-0021	329-0020		
Anterior – hook	-1°	0°	0°	Twin	328-1021	328-1020				
Cuspid	-11°	+5°	0°	Twin	328-0421	328-0420	329-0421	329-0420		
Cuspid	-11°	+7°	2°	Twin			329-0411	329-0410		
Cuspid – hook	-11°	+5°	0°	Twin	328-1421	328-1420	329-1421	329-1420		

page

MINI-TWIN (cont'd)

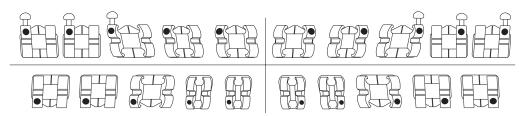
tooth	torque	angle	rot.	bracket type	part numbers				
MANDIBULAR					.018 L	.018 R	.022 L	.022 R	
Cuspid – hook	-11°	+7°	2°	Twin	328-1411	328-1410	329-1411	329-1410	
Cuspid – hook	0°	+5°	0°	Twin	328-1431	328-1430	329-1431	329-1430	
1st Bicuspid	-17°	0°	4°	Twin	428-0611	428-0610	429-0611	429-0610	
1st Bicuspid	-17°	0°	0°	Twin	428-0621	428-0620	429-0621	429-0620	
1st Bicuspid	-17°	0°	0°	Twin, G/O	428-0671	428-0672	429-0671	429-0674	
1st Bicuspid	-17°	0°	4°	Twin, G/O			429-0673	429-0672	
1st Bicuspid - hook	-17°	0°	4°	Twin	428-1611	428-1610	429-1611	429-1610	
1st Bicuspid - hook	-17°	0°	0°	Twin	428-1621	428-1620	429-1621	429-1620	
1st Bicuspid - hook	-17°	0°	0°	Twin, G/O			429-1671	429-1670	
1st Bicuspid - hook	-17°	0°	4°	Twin, G/O	428-1673	428-1672	429-1673	429-1672	
2nd Bicuspid	-22°	0°	4°	Twin	428-0711	428-0710	429-0711	429-0710	
2nd Bicuspid	-22°	0°	0°	Twin	428-0721	428-0720	429-0721	429-0720	
2nd Bicuspid	-22°	0°	4°	Twin, G/O	428-0771	428-0770	429-0771	429-0770	
2nd Bicuspid	-22°	0°	0°	Twin, G/O	428-0773	428-0772	429-0773	429-0772	
2nd Bicuspid - hook	-22°	0°	4°	Twin	428-1711	428-1710	429-1711	429-1710	
2nd Bicuspid - hook	-22°	0°	0°	Twin	428-1721	428-1720	429-1721	429-1720	
2nd Bicuspid - hook	-22°	0°	0°	Twin, G/O			429-1771	429-1770	
2nd Bicuspid - hook	-22°	0°	4°	Twin, G/O			429-1773	429-1772	

All hooks are disto-gingival unless otherwise noted.

MINI-TWIN VS™

The color ID is on the disto-gingival tie wing, so that bracket identification is easy. For added accuracy the upper brackets have a cast dot ID. The vertical slot is an .018 x .018 dimension.

MINI-TWIN VERTICAL SLOT MARKING SYSTEM



	central	lateral	cuspid	1 st bicuspid	2 nd bicuspid
UPPER*	Blue	Pink	Green	Purple	Purple
Roth*	D/G dot	D/G dot	D/G dot	D/G dot	D/G dot
Bi-dimensional	D/G dot	D/G dot, M/G	D/G dot, M/O	D/G dot, D/O	D/G dot, D/O
UPPER*	Yellow	Yellow	Light Blue	White	Red
Roth*	D/G dash	D/G dash	D/G dash, M/G	D/G dash, O/M	D/G dash, D/O
Bi-dimensional	D/G dash	D/G dash	D/G dash, M/G	D/G dash, O/M	D/G dash, D/O

All hooks are disto-gingival unless otherwise noted. * Does not imply endorsement

MINI-TWIN VERTICAL SLOT

tooth	torque	angle	rot.	bracket type	part numbe	rs		
MAXILLARY					.018 L	.018 R	.022 L	.022 R
Central	+12°	+5°	0°	Twin	318-0111	318-0110	319-0111	319-0110
Lateral	+8°	+9°	0°	Twin	318-0211	318-0210	319-0211	319-0210
Cuspid	-2°	+13°	4°	Twin			319-0311	319-0310
Cuspid - hook	-2°	+13°	4°	Twin	318-1311	318-1310	319-1311	319-1310
Cuspid – hook	-2°	+9°	4°	Twin, large radius	318-1351	318-1350		
Bicuspid	-7°	0°	2°	Twin	492-0511	492-0510	493-0511	493-0510
Bicuspid - hook	-7°	0°	2°	Twin			493-1511	493-1510
MANDIBULAR					.018 L	.018 R	.022 L	.022 R
Anterior	-1°	+2°	0°	Twin	318-0021	318-0020	319-0021	319-0020
Cuspid	-11°	+7°	2°	Twin			319-0411	319-0410
Cuspid - hook	-11°	+7°	2°	Twin	318-1411	318-1410	319-1411	319-1410
1st Bicuspid	-17°	-1°	4°	Twin			493-0611	493-0610
1st Bicuspid - hook	-17°	-1°	4°	Twin			493-1611	493-1610
2nd Bicuspid	-22°	-1°	4°	Twin			493-0711	493-0710
2nd Bicuspid - hook	-22°	-1°	4°	Twin	492-1711	492-1710	493-1711	493-1710

All hooks are disto-gingival unless otherwise noted

STRAIGHT-WIRE SYNTHESIS



TRADITIONAL STRAIGHT-WIRE FEATURES

Compound Contour – Each Synthesis bracket is designed with tooth-specific contours in the base. These contours mirror the anatomy of the middle third of each tooth for ease of placement and optimal fit.

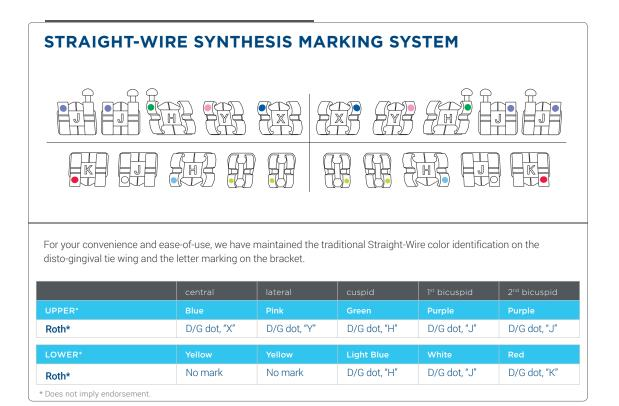
Torque-in-Base – With the Synthesis appliance, the center of the slot and the center of the base are always on the same plane. Torque-in-base is designed for consistent placement and makes level slot lineup possible.

Level Slot Lineup for Less Wire Bending – With the Synthesis appliance, the slot of the bracket is parallel to the occlusal plane of the arch, helping to eliminate time-consuming wire bends.

PROVEN ENHANCEMENTS

Rhomboid Design – The rhomboid bracket and pad design, incorporated throughout the Synthesis System, provides numerous references for easier bracket placement. The horizontal aspects align parallel to the occlusal plane and the vertical aspects align parallel to the crown-long axis of each tooth. These visual cues aid in bracket placement.

Functionality with Aesthetics – Synthesis is engineered to combine the rotational control of the Straight-Wire™ appliance with the aesthetics of the Mini-Twin in applicable brackets.



page

APPLIANCE SYSTEMS

SECTION 01

7
/

8

\cap
9
_

10

11

STRAIGHT-WIRE™ SYNTHESIS

tooth	inclin.	angle	rot.	bracket type	part number	S		
MAXILLARY					.018 L	.018 R	.022 L	.022 R
Central	+7°	+5°	0°	Twin	338-0121	338-0120	339-0121	339-0120
Central	+12°	+5°	0°	Twin	338-0111	338-0110	339-0111	339-0110
Central	+17°	+5°	0°	Twin	338-0141	338-0140	339-0141	339-0140
Lateral	+3°	+9°	0°	Twin	338-0221	338-0220	339-0221	339-0220
Lateral	+8°	+9°	0°	Twin	338-0211	338-0210	339-0211	339-0210
Lateral	+10°	+9°	0°	Twin	338-0241	338-0240	339-0241	339-0240
Cuspid - hook	+3	+9	+4	Twin	338-1341	338-1340	339-1341	339-1340
Cuspid – hook	-2°	+9°	+4°	Twin	338-1351	338-1350	339-1351	339-1350
Cuspid	-2°	+13°	+4°	Twin	338-0311	338-0310	339-0311	339-0310
Cuspid – hook	-2°	+13°	+4°	Twin	338-1311	338-1310	339-1311	339-1310
Cuspid	-7°	+11°	0°	Twin			339-0321	339-0320
Cuspid – hook	-7°	+11°	0°	Twin	338-1321	338-1320	339-1321	339-1320
Bicuspid	-7°	0°	+2°	Twin, G/O	338-0511	338-0510	339-0511	339-0510
Bicuspid - hook	-7°	0°	+2°	Twin, G/O	338-1511	338-1510	339-1511	339-1510
Bicuspid	-7°	0°	+2°	Twin	338-0531	338-0530	339-0531	339-0530
Bicuspid - hook	-7°	0°	+2°	Twin	338-1531	338-1530	339-1531	339-1530
Bicuspid – hook	-7°	0°	+2°	Twin, M/G hook	338-2531	338-2530	339-2531	339-2530
Bicuspid – hook	-7°	0°	+2°	Twin, G/O, M/G hook	338-2511	338-2510	339-2511	339-2510
Bicuspid	-7°	+2°	0°	Twin, G/O	338-0521	338-0520	339-0521	339-0520
Bicuspid	-7°	+2°	0°	Twin			339-0541	339-0540
Bicuspid - hook	-7°	+2°	0°	Twin	338-2543	338-2542	339-2543	339-2542
Bicuspid - hook	-7°	+2°	0°	Twin, G/O	338-2523	338-2522	339-2523	339-2522
Bicuspid - hook	-7°	+2°	0°	Twin, M/G hook			339-2541	339-2540
Bicuspid - hook	-7°	+2°	0°	Twin, G/O, M/G hook	338-2521	338-2520	339-2521	339-2520

All hooks are disto-gingival unless otherwise noted. See your Ormco representative about bondable molar tube options. continued on next page

STRAIGHT-WIRE™ SYNTHESIS (cont'd)

tooth	inclin.	angle	rot.	bracket type	part numbe	'S		
MANDIBULAR					.018 L	.018 R	.022 L	.022 R
Anterior	-1°	+2°	0°	Twin	338-0011	338-0010	339-0011	339-0010
Anterior	-6°	+2°	0°	Twin	338-0021	338-0020	339-0021	339-0020
Cuspid	-11°	+5°	0°	Twin			339-0421	339-0420
Cuspid – hook	-11°	+5°	0°	Twin	338-1421	338-1420	339-1421	339-1420
Cuspid	-11°	+7°	+2°	Twin	338-0411	338-0410	339-0411	339-0410
Cuspid – hook	-11°	+7°	+2°	Twin	338-1411	338-1410	339-1411	339-1410
1st Bicuspid	-17°	-1°	+4°	Twin, G/O	338-0611	338-0610	339-0611	339-0610
1st Bicuspid	-17°	-1°	+4°	Twin	338-0631	338-0630	339-0631	339-0630
1st Bicuspid - hook	-17°	-1°	+4°	Twin, G/O	338-1611	338-1610	339-1611	339-1610
1st Bicuspid - hook	-17°	-1°	+4°	Twin	338-1631	338-1630	339-1631	339-1630
1st Bicuspid	-17°	+2°	0°	Twin, G/O			339-0621	339-0620
1st Bicuspid	-17°	+2°	0°	Twin			339-0641	339-0640
1st Bicuspid - hook	-17°	+2°	0°	Twin, G/O, M/G hook	338-2621	338-2620	339-2621	339-2620
1st Bicuspid - hook	-17°	+2°	0°	Twin, M/G hook			339-2641	339-2640
1st Bicuspid - hook	-17°	+2°	0°	Twin, D/G hook			339-2643	339-2642
1st Bicuspid - hook	-17°	+2°	0°	Twin, G/O, D/G hook	338-2623	338-2622	339-2623	339-2622
2nd Bicuspid	-22°	-1°	+4°	Twin, G/O	338-0711	338-0710	339-0711	339-0710
2nd Bicuspid	-22°	-1°	+4°	Twin	338-0731	338-0730	339-0731	339-0730
2nd Bicuspid - hook	-22°	-1°	+4°	Twin			339-1731	339-1730
2nd Bicuspid - hook	-22°	-1°	+4°	Twin, G/O			339-1711	339-1710
2nd Bicuspid	-22°	+2°	0°	Twin, G/O			339-0721	339-0720
2nd Bicuspid	-22°	+2°	0°	Twin			339-0741	339-0740
2nd Bicuspid – hook	-22°	+2°	0°	Twin			339-2743	339-2742
2nd Bicuspid – hook	-22°	+2°	0°	Twin, G/O	338-2723	338-2722	339-2723	339-2722
2nd Bicuspid – hook	-22°	+2°	0°	Twin, M/G hook			339-2741	339-2740
2nd Bicuspid – hook	-22°	+2°	0°	Twin, G/O, M/G hook	338-2721	338-2720	339-2721	339-2720

All hooks are disto-gingival unless otherwise noted.

COMPLEMENTARY PRODUCTS

See various sections of this catalog for the following products that complement Synthesis brackets.

- Standard High-Retention Bands
- Direct Bond and Weldable Buccal Tubes

• Archwires in the Tru-Arch Arch Form (Stainless Steel, Align SE 200 and Copper Ni-Ti)

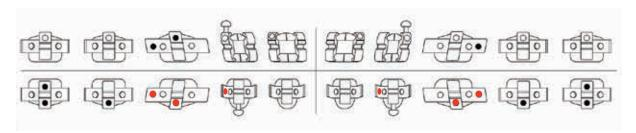
page

3

12

MINI-WICK SYSTEM™

MINI-WICK MARKING SYSTEM



- Open dimple (°) = Maxillary
- Red dimple (•) = Mandibular
- In order to provide left/right identification, all left Mini-Wick cuspids have a Black (maxillary) or a Red (mandibular) mark on the distal rotation wing (only left assemblies feature a distal mark)
- Mini-Wick lower 2nd bicuspids have Red dimples on both gingival and occlusal tie wings
- The angulated lower laterals have an arrowhead on the gingival tie wing that points to distal
- The lower cuspids and bicuspids also feature a scribe line on the occlusal tie wings

MINI-WICK

tooth	torque	angle	bracket type	part numbe	rs			
MAXILLARY				.018 L	.018 R	.022 L	.022 R	
Central	+14°	+5°	Twin	350-0131	350-0130	351-0131	351-0130	
Lateral - hook	+7°	+8°	Twin	350-1251	350-1250	351-1251	351-1250	
Cuspid	-3°	+10°	Flat wing	350-3311	350-3310	351-3311	351-3310	
Cuspid – hook	-3°	+10°	Flat wing	350-4311	350-4310	351-4311	351-4310	
Bicuspid	-7°	0°	Raised wing	350-351	4/Universal	351-3514/Universal		
Bicuspid	-7°	0°	Raised wing, G/O	350-352	4/Universal	351-352	4/Universal	
Bicuspid - hook	-7°	0°	Raised wing	350-451	4/Universal	351-4514/Universal		
MANDIBULAR				.018 L	.018 R	.022 L	.022 R	
Anterior	-1°	0°	Curved wing, semi-wedge	350-304	5/Universal	351-304	5/Universal	
Anterior – hook	-1°	0°	Curved wing, semi-wedge	350-404	5/Universal			
Anterior	-5°	0°	Curved wing, semi-wedge	350-305	5/Universal	351-305	55/Universal	
Anterior	-5°	0°	Curved wing, semi-wedge	350-302	· · · · · · · · · · · · · · · · · · ·		25/Universal	
Anterior – hook	-5°	0°	Curved wing, semi-wedge	350-402	5/Universal	351-402	25/Universal	
All hooks are disto-gingival un	less otherwise noted					continued	on next pag	

page

MINI-WICK (cont'd)

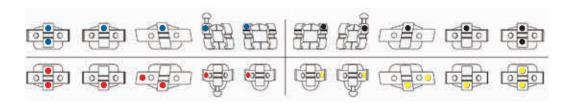
All hooks are disto-gingival unless otherwise noted.

tooth	torque	angle	bracket type	part number	s			
MANDIBULAR				.018 L	.018 R	.022 L	.022 R	
Central	-5°	+2°	Curved wing, semi-wedge	350-3073	350-3072	351-3073	351-3072	
Lateral – hook	-5°	+6°	Curved wing, semi-wedge	350-4063	350-4062	355-4063	355-4062	
Cuspid	-7°	+6°	Flat wing	350-3343	350-3342	351-3343	351-3342	
Cuspid – hook	-7°	+6°	Flat wing	350-4343	350-4342	351-4343	351-4342	
1st Bicuspid	-11°	0°	Raised wing	350-361	350-3615/Universal 351-36		15/Universal	
1st Bicuspid	-11°	0°	Raised wing, G/O	350-362	5/Universal	351-3625/Universal		
1st Bicuspid - hook	-11°	0°	Raised wing	350-461	5/Universal	351-461	5/Universal	
2nd Bicuspid	-17°	0°	Raised wing	350-372	5/Universal	351-372	5/Universal	
2nd Bicuspid	-17°	0°	Raised wing, G/O	350-373	5/Universal	351-373	5/Universal	
2nd Bicuspid - hook	-17°	0°	Raised wing	350-472	5/Universal	351-472	5/Universal	

•

ALEXANDER SIGNATURE LINE

ALEXANDER SIGNATURE LINE MARKING SYSTEM



All brackets are color coded by quadrant

 Upper right - Blue
 Lower right - Red
 Upper Left - Black
 Lower Left - Yellow

ALEXANDER SIGNATURE LINE

tooth	torque	angle	rot*	bracket type	part numbers	
MAXILLARY					.018L	.018R
Central	+15°	+5°	0°	Twin	454-0111	454-0110
Lateral – hook	+9°	+9°	-4.5°	Twin	454-1211	454-1210
Cuspid	-3	+10	0	Flat wing	354-3311	354-3310
1st Bicuspid	-6°	0°	0°	Raised wing, G/O	354-3511	354-3510
2nd Bicuspid	-8°	+4°	0°	Raised wing, G/O	354-3515	354-3514
1st Molar	-10°	0°	0°	Peerless single	340-2359	340-2259
1st Molar – weldable	-10°	0°	15°	Peerless .045 combo	195-0210	196-0210
2nd Molar	-10	0	+15	Accent Terminal, distal extension	340-5216	340-4216
2nd Molar - weldable	-10	0	+15	Accent Terminal, distal extension	515-0216	514-0216
MANDIBULAR					.018L	.018R
Central	-5	+2	0	Curved wing	354-4073	354-4072
Lateral - hook	-5	+6	0	Curved wing	354-4063	354-4062
Cuspid	-7	+6	0	Flat wing	354-3343	354-3342
1st Bicuspid	-7	0	0	Raised wing, G/O	354-3615	354-3614
2nd Bicuspid	-9	0	0	Raised wing, G/O	354-3725	354-3724
1st Molar	-10	0	0	Peerless single	340-2356	340-2256
1st Molar - weldable	-10	-6	0	Peerless lip bumper tube	175-0104	176-0104
2nd Molar	0	0	+5	Accent Terminal, distal extension	340-4202	340-5202
2nd Molar – weldable	r – weldable 0 0 +5 Accent Terminal, distal extension		Accent Terminal distal extension	514-0202	515-0202	

Dr. Alexander recommends -6° angulation for buccal tube placement on bands. All hooks are disto-gingival unless otherwise noted.

page

50

APPLIANCE SYSTEMS

PRESCRIPTION ANALYZER

MAXILLARY ARCH	cen	tral	late	ral	cus	pid	bicu	spids		1st molar			2nd molai	
Technique	Torque	Ang.	Torque	Ang.	Torque	Ang.	Torque	Ang.	Torque	Ang.		Torque	Ang.	
Alexander Mini-Wick	+14°	+5°	+7°	+8°	-3°	+10°	-7°	0°	-10°	0°	15°	-10°	0°	12°
Alexander Signature	+15°	+5°	+9°	+9°*	-3°	+10°	-6°/-8°	0°/+4°	-10°	0°	15°	-10°	0°	15°
Andrews	+7°	+5°	+3°	+9°	-7°	+11°	-7°	+2°	-9°	+5°	10°	-9°	+5°	10°
Bios	+22°	+5°	+14°	+9°*	+7°	+10°	-6°/-8°	0°/+4°	-10°	0°	15°	-10°	0°	15°
Damon System 2	+12°	+5°	+8°	+9°	0°	+6°	-7°	+2°	-9°	0°	10°	-9°	0°	10°
Hilgers	+22°	+5°	+14°	+8°	+7°	+10°	-7°	0°	-10°	0°	15°	-10°	0°	12°
Level Arch Modern	+14°	+5°	+7°	+8°	0°	+10°	-7°	0°	-10°	0°	15°	-10°	0°	12°
McLaughlin, Bennett, Trevisi*	+17°	+4°	+10°	+8°	0°	+8°	-7°	0°						
Orthos	+15°	+5°	+9°	+9°*	-3°	+10°	-6°/-8°	0°/+4°	-10°	0°	15°	-10°	0°	12°
Orthos AP	+11°	+4°	+9°	+6°**	0°	+8°***	-2°/-3°	+4°/+6°	-10°	0°	15°	-10°	0°	15°
Roth*	+12°	+5°	+8°	+9°	-2°	+13°†	-7°	0°††	-14°	0°	10°	-14°	0°	14°
Titanium Orthos	+15°	+5°	+9°	+9°*	-3°	+10°	-6°/-8°	0°/+4°	-10°	0°	15°	-10°	0°	15°

Note: Super Torque applies to only maxillary centrals, laterals and cuspids. *-4.5° Compensation in slot. **-3° Compensation in slot. **-4° Compensation in slot. †4° Rotation in slot. †4° Rotation in slot.

MANDIBULAR ARCH		erior	cus	pid	1st bic	uspid	2nd bicuspids			1st mola		:	2nd molai	
Technique	Torque	Ang.	Torque	Ang.	Torque	Ang.	Torque	Ang.	Torque	Ang.		Torque	Ang.	
Alexander Mini-Wick	-1/-5°	0°	-7°	+6°	-11°	0°	-17°	O°	-22°	-6°	5°	-27°	0°	6°
Alexander Signature	-5°	+2°/+6°	-7°	+6°	-7°	0°	-9°	O°	-10°	-6°	5°	0°	0°	5°
Andrews	-1°	+2°	-11°	+5°	-17°	+2°	-22°	+2°	-30°	+2°	0°	-31°	+2°	0°
Bios	-5°	+2°/+4°	7°	+6°*	-7°	+3°	-17°	+3°	-27°	0°	5°	-27°	0°	5°
Damon System 2	-1°	2°	+8°	+5°	-17°	+2°	-22°	+2°	-30°	+2°	0°	-10°	+2°	0°
Hilgers	-1°	0°	+14°	+5°	-11°	0°	-17°	0°	-27°	0°	5°	-27°	0°	6°
Level Arch Modern	-1°	0°	+7°	+6°	-11°	0°	-17°	0°	-20°	0°	0°	-27°	0°	6°
McLaughlin, Bennett, Trevisi*	-6°	0°	0°	+3°	-12°	+2°	-17°	+2°						
Orthos	-5°	+2°/+4°	+9°	+6°*	-7°	+3°	-9°	+3°	-10°	0°	0°	-10°	0°	5°
Orthos AP	+3°	0°	+9°	+2***	-8°	+3°	-8°	+6°	-10°	0°	4°mesial	-10°	0°	5°
Roth*	-1°	2°	-7°	+11°	-17°	0°††	-22°	-1°†	-30°	-1°	4°	-30°	-1°	4°
Titanium Orthos	-5°	+2°/+4°*	6°	+6°*	-7°	+3°	-9°	+3°	-10°	0°	0°	-10°	0°	5°

 $^{^*}$ -4.5° Compensation in slot. ** -6° Compensation in slot. † 4° Rotation in slot. †† 2° Rotation in slot.

page


^{*}Does not imply endorsement.

^{*}Does not imply endorsement.

page

52

DIGITAL SYSTEMS



DIGITAL SYSTEMS

INSIGNIA[™]



THE ALL-INCLUSIVE DIGITAL ORTHODONTIC PLATFORM FOR CUSTOM TREATMENT PLANNING

Insignia is an integrated system of 3-D digital orthodontics with customizable appliances for an all-inclusive single patient solution. Insignia allows you to combine your treatment strategy with the precision of computer-aided smile design to give every patient an optimal occlusion and smile arc specifically proportioned to their unique facial features.

- Patient-specific bracket prescriptions built with the end-result in mind
- Customizable archwires with fully coordinated arch forms
- 3D printed placement jigs provide a direct view into indirect bonding
- Approver software puts control and precision in your hands

A culmination of decades of research and innovation, Insignia uses advanced algorithms in combination with unique dental anatomy to create a 3-D virtual model of the patient's anatomy. With Insignia, you have complete control of each case.

- User friendly software to treatment plan and visualize the end result
- Time-consuming procedures (bracket bonding) may be administered by staff members allowing you to focus on diagnostics and treatment planning
- No start-up software, licensing or inventory costs
- View final smile design prior to treatment a powerful consultation tool





BRACKETS

- Self-Ligating Metal
- Self-Ligating Ceramic



WIRES

- CuNi-Ti
- Ni-Ti
- Stainless Steel
- TMA



BUCCAL TUBES

- Custom TIB Buccal Tube
- SnapLink
- Accent Mini



PLACEMENT JIGS

3D printed for each patient

page

54

DIGITAL SYSTEMS

INSIGNIA APPROVER

Insignia puts the power of virtual treatment planning in your hands for increased flexibility and control. A 3D representation of your patient's malocclusion and setup allows you to manipulate and parse the entire dentition as well as tease out nuances for positioning individual teeth. The result? Smile aesthetics and functional occlusions that can improve the quality of your finishes.



SEE MORE. KNOW MORE. PLAN BETTER.

Easy manipulation of the dentition and occlusion takes much of the guesswork out of treatment planning.



ACHIEVE COMPLETE 3D CONTROL

Dramatically* improved software flattens the learning curve and makes fine-tuning the final occlusion easier.

*Data on file



DIAL-IN AESTHETICS

Simple tools let you evaluate and design the smile arc, evaluate marginal ridges, interdigitation and contact points and more!

Treatment Time - 10.5 months, 7 appointments*

















*Case treated by Dr. Jeff Kozlowski

INSIGNIA AUXILIARY PRODUCTS

242-0050	Insignia SL 180° Bent Hook, 30 per pack	242-0060	Insignia SL 90° Bent Hook, 30 per pack	
----------	---	----------	--	--

To incorporate Insignia Advanced Smile Design into your office, contact your Ormco Sales Representative

page

SECTION 02

age

3

6

8

9

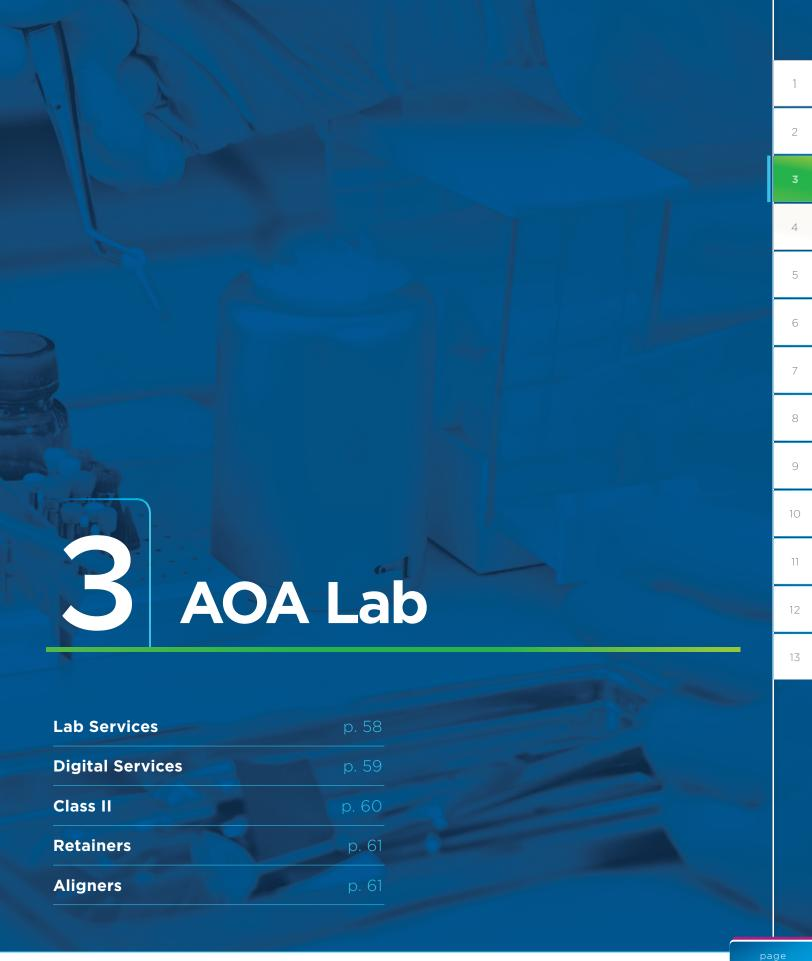
10

12

page

56

AOA



AOA LAB

AOA, a trusted source for customized orthodontic appliances. We are a full-service, digital orthodontic laboratory that fabricates customized appliances for dental professionals worldwide. With a rich 35+ history, we are known for our creative appliance designs, world-class customer service and extensive orthodontic knowledge, Our goal is to continue to combine innovation, technology and customer preferences to provide clinicians with the latest appliances.

FEATURED APPLIANCES

Aligners Spring Jets

Herbst™ RPE's

MARA™ Hawley Retainers

Twin Block[™] Spring Retainers

Bionator Positioners

AOB Splint Frankels

AOB Retainer Labial Indirect Bonding

Breathe Easy Lingual Indirect Bonding

Typodonts Distal Jet™

Pendulums

Transpalatal Appliances
Digital Models

Temporary

Appliances

Anchorage Devices and much more!

AOA is investing in the future of technology to innovate, educate, and partner with you.

Call us today at **800.262.5221**, or visit us online at **aoalab.com** to learn more on how we can help your practice.



INDIRECT BONDING

Adding indirect bonding to your routine makes the best use of technological advances in today's bracket and archwire systems. AOA's indirect bonding service is designed to provide a more accurate placement and transfer of brackets en masse to the patient's teeth using a variety of bracket systems and adhesives along with moisture tolerant sealants. AOA offers labial, lingual, STb Social 6, Straight-Wire and full indirect bonding services.





POSITIONER

The positioner has long been found to be beneficial in finishing orthodontic treatment. Combining modern materials and fabrication techniques with the experience of AOA's technical staff has advanced the positioner to a multipurpose appliance. All of our positioners and mouthguards are custom trimmed. Their height and thickness can be tailored to produce the perfect blend of patient comfort and appliance efficacy.



page

DIGITAL SERVICES

There is a wide variety of rapid prototyping methods available for printing digital models that range in cost and varying degrees of accuracy. Due to our commitment to quality and craftsmanship, our preferred method is Stereo Lithography, commonly known as SLA, and is highly regarded as the premier method of rapid prototyping. AOA went one step further to incorporate a sophisticated print material developed specifically to produce digital-dental models with better accuracy and highend resolution.

AOA has worked with our supplier to develop a separating compound that does not interact with the product. It doesn't stick, or leave any residue on the model. This new separating agent allows for us to build your appliance directly on the digital printed models while producing a more accurate product.

- AOA continues to add more SLA printers to keep up with our growing demand
- · Taking digital scans replaces PVS and alginate impressions
- Submitting them digitally can help you DECREASE CHAIR TIME and may INCREASE ACCURACY and EFFICIENCIES
- AOA can receive scans from Lythos, iTero or any other "open" scanner to make digital case submission very easy from any method you choose



AOA REWARDS

AOA offers a rewards program based on your quarterly sales volume. A credit memo is issued at the conclusion of each quarter.

Contact your AOA rep for more details and to see where you qualify.



For additional information, please contact our customer care at **800.262.5221**, or visit us online at **aoalab.com**

рада

12

CLASS II

AOA has a large selection of designs and mechanisms. Choose the appliance that works best for you and your practice. We have design options to address the following needs:

Aesthetics
 Patient Comfort

Durability

Functionality

Predictability

AOA has over twenty-five years of Herbst[™] fabrication experience, and helped introduce the MARA to the Orthodontic market producing over 25,000 Class II appliances annually. You can count on AOA to have the right solution for your Class II cases.

MARATM

For over 20 years the MARA has been providing clinicians the option to provide a simple, compact appliance for their CL II treatment. This small design can accommodate a full bracket set up, 5-5, which provides the doctor the ability to combine fixed bracket mechanics with their CL II treatment. The 3.0 version offers a sleek forged lower arm design that provides a smaller profile than previous generations.

- Over 10,000 appliances produced annually
- Mixed or permanent dentition designs
- Available in chairside kit or custom fabricated







ADVANSYNC™ 2

AdvanSync 2 offers a compact solution that provides the ability to bracket 5-5 while simultaneously correcting CL II malocclusions. This combination has the potential to increase treatment efficiencies by reducing overall treatment time. Its size also provides a benefit to both patient comfort as well as being more aesthetic than other Class II appliance options.

- Class II correction in Class I time
- Engineered for efficient correction
- Available as a custom appliance or chairside kit







Herbst is a registered trademark of Dentaurum Inc.,

RETAINERS

YOUR PATIENTS DESERVE TO KEEP THEIR SMILE!

Prevent relapse and maintain a beautiful smile with Prezurv invisible retainers. Due to extended wear, retainers fatigue and begin to lose their shape. The Prezurv system provides multiple sets of retainers to assure teeth stay in their optimal position. Patients worry less about lost, broken or discolored retainers. Efficient and cost effective system to help maintain long term smile protection.



ALIGNERS

3 DIFFERENT NEEDS, 3 DIFFERENT SYSTEMS, THE CHOICE IS YOURS!

We offer 3 - 20 tray options depending on case requirements. All three systems have special single arch pricing for added value.

Two complimentary refinement appliances per arch if your case falls short of desired outcome.

Design & control set-up movements with Approver software for Clearguide and use morphing technology to show patients their projected outcome.











For additional information, please contact our customer care at **800.262.5221**, or visit us online at **aoalab.com**


page

12

page

62

BUCCAL TUBES



SnapLink Buccal Tubes	p. 64
Titanium Tubes	p. 66
Accent Buccal Tubes	p. 68

Peerless Cast Buccal Tubes	p. 71
Gingivally Offset Tubes	p. 76
Micro Tubes	p. 77

BUCCAL TUBES

SNAPLINK[™] BUCCAL TUBES



Whether you treat with conventional twins or self-ligating brackets, the SnapLink re-convertible tube offers tie-less convenience and low friction, which makes wire changes and posterior tooth movement a snap.

CONVERT AND RE-CONVERT FOR MORE EFFECTIVE TREATMENT

 Dual functionality allows you to convert the tube to easily engage second molars with either round or rectangular archwires, or place auxiliaries while maintaining your patient's natural wire sequence; convert and reclose as often as needed

RECIPROCAL FORCES

- Innovative SpinTek slide employs reciprocal forces during opening; a slight twist dispenses forces in opposite directions, resulting less pressure for the patient
- Low profile with rounded corners and angled hook minimize occlusal interference

IMPROVED SLIDING MECHANICS AND GAIN GREATER CONTROL

- Tie-less tube reduces friction for smoother sliding mechanics
- Four solid walls provide the control of a standard tube for predictable posterior tooth movement

FASTER WIRE CHANGES

- Tie-less tube helps to eliminate tying and retying ligatures
- Chamfered mesial slot opening enables easy wire engagement and removal even when the slide is closed

INCREASE BOND RELIABILITY

• Contoured base with 80-gauge mesh pads help minimizes "rocking" for reliable bond retention.

EASY CONNECTION TO SECOND MOLARS



Convertible tubes require frequent tying of ligatures once the cap has been removed, which results in lengthy wire-change appointments, especially for cases involving impacted second molars.



The SnapLink re-convertible tube eliminates the need for constant tying, making it easy to connect to second molars – even when making wire bends – without downsizing to a smaller wire.

page

64

BUCCAL TUBES

SNAPLINK TUBES (Available in Quad packaging, 10 ea.)


type	torque	angle	rotation	part numbers		
TUBES				.022L	.022R	
Upper	-18°	0°	12°	438-2161	438-2160	
Lower	-28°	2°	2°	438-2191	438-2190	

INSTRUMENTS

866-4016	SpinTek™ Slide Opening/Closing Instrument	866-4014	SpinTek Slide Opening Instrument

Now Available with Insignia!

See Section 2



. .

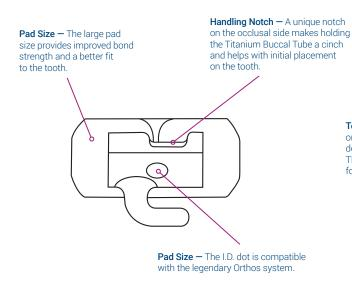
2

3

12

TITANIUM BUCCAL TUBES

Titanium buccal tubes combine the shock absorbency of titanium with the added benefit of being hypoallergenic since they are made without nickel.



In-Face Funneled Slot Opening — A patented funneled slot opening makes archwire engagement easy.

Teardrop Design — Buccal tubes on the lower arch feature a teardrop design to keep them out of occlusion. There are also no tie wings to create food traps and inhibit patient comfort.

Comfortable Hook Design — The Ormco hook design tilts away from the gingiva to avoid impingement for patient comfort.













Second Molar

Comparison with Ormco's Accent and Peerless tubes shows a significant reduction in profile as well as an increase in bonding surface with Titanium buccal tubes.

page

66

BUCCAL TUBES

TITANIUM BUCCAL TUBES (Available in Quad packaging, 10 ea.)

			d/o	part numbers			
UPPER				.018 L	.018 R	.022 L	.022 R
First Molar	-10°	0°	15°	448-2116	448-2016	449-2116	449-2016
First Molar	-10°	0°	10°	448-1201	448-0201	449-1201	449-0201
First Molar	-18°	0°	12°			449-1011	449-0011
Second Molar	-10°	0°	15°	448-2117	448-2017	449-2117	449-2017
Second Molar	-10°	0°	6°	448-1202	448-0202	449-1202	449-0202
Second Molar	-27°	0°	6°	448-1203	448-0203	449-1203	449-0203
LOWER				.018 L	.018 R	.022 L	.022 R
First Molar	-10°	0°	0°	448-2126	448-2026	449-2126	449-2026
First Molar	-22°	0°	0°	448-1204	448-0204	449-1204	449-0204
First Molar	-22°	0°	5°	448-1206	448-0206	449-1206	449-0206
First Molar	-28°	2°	2°			449-1015	449-0015
Second Molar	-10°	0°	5°	448-2127	448-2027	449-2127	449-2027
Second Molar	-22°	0°	5°	448-1205	448-0205	449-1205	449-0205

All tubes are single, bondable and have integral mesio-gingival hooks. No distal extension available.

Titanium buccal tubes are color-coded by quadrant - Upper right: Blue, Upper left: Black, Lower right: Red, Lower left: Yellow.

2

3

6

8

9

11


12

ACCENT BUCCAL TUBES

The Accent buccal tube is designed to help eliminate occlusal tie wing interference and premature cap failure that can occur with convertible tubes. Accent is non-convertible, has no tie wings and features an accentuated mesial opening.

ACCENT TUBES





- All cast tubes have integral mesio-gingival hooks
- All auxiliary tubes have 0° torque and no distal offset
- No convertible caps or tie wings
- 3.88 mm mesio-distal measurement

ACCENT TUBES (Available 10 ea.)

type	torque	d/o	weldable part numbers				bondable part numbers				
UPPER 1 ST MOLAR			.018 L	.018 R	.022 L	.022 R	.018 L	.018 R	.022 L	.022 R	
Double	-10°	15°	521-0238	520-0238	521-0239	520-0239	340-1240	340-0240	342-1239	342-0239	
Single	-10°	15°	515-0116	514-0116	515-0115	514-0115	340-5116	340-4116	342-5115	342-4115	
UPPER 2 ND MOLAR			.018 L	.018 R	.022 L	.022 R	.018 L	.018 R	.022 L	.022 R	
Single	-10°	5°	515-0112	514-0112	515-0111	514-0111	340-5112	340-4112	342-5111	342-4111	
Single*	0°	5°	515-0202	514-0202	515-0201	514-0201	340-5202	340-4202	342-5201	342-4201	
Single*	-10°	15°	515-0216	514-0216	515-0215	514-0215	340-5216	340-4216	342-5215	342-4215	
Single*	-10°	5°	515-0212	514-0212	515-0211	514-0211	340-5212	340-4212	342-5211	342-4211	
LOWER 1ST MOLAR			.018 L	.018 R	.022 L	.022 R	.018 L	.018 R	.022 L	.022 R	
Double	-10°	0°	521-0236	520-0236	521-0237	520-0237	340-1236	340-0236	342-1241	342-0241	
Double	-27°	5°	521-0232	520-0232	521-0231	520-0231	340-1232	340-0232	342-1231	342-0231	
Single	-10°	0°	515-0118	514-0118	515-0117	514-0117	340-5118	340-4118	342-5117	342-4117	
Single	-22°	5°	515-0122	514-0122	515-0121	514-0121			342-5121	342-4121	
LOWER 2 ND MOLAR			.018 L	.018 R	.022 L	.022 R	.018 L	.018 R	.022 L	.022 R	
Single*	0°	5°	514-0202	515-0202	514-0201	515-0201	340-4202	340-5202	342-4201	342-5201	
Single*	-10°	5°	514-0214	515-0214	514-0213	515-0213	340-4214	340-5214	342-4213	342-5213	
Single	-10°	5°	514-0114	515-0114	514-0113	515-0113	340-4114	340-5114	342-4113	342-5113	
Single*	-27°	5°	515-0232	514-0232	515-0231	514-0231	340-5232	340-4232	342-5231	342-4231	
Single	-22°	5°					340-5122	340-4122	342-5121	342-4121	
Single	-27°	5°	515-0132	514-0132	515-0131	514-0131	340-5132	340-4132	342-5131	342-4131	

* Distal extension

ACCENT MINI TUBES (Available 10 ea.)





Lower 1st Molar Tube



Upper 2nd Molar Tube



Accent Mini's precision design provides optimal fit and reliable performance that is also low profile to help eliminate occlusal interferences. Smaller than standard Accent tubes, Accent Mini is constructed of stainless steel.

- Contoured low-profile design with convenient occlusal-gingival scaler notch for easy adhesive loading and bracket placement.
- Proprietary laser etched pad for optimal bond reliability.

Now available with Insignia!

See Section 2

- Funneled mesial slot opening for easy wire insertion.
- "T" hook and bendable "J" hook designed and angled for patient comfort and elastic retention.
- Distal extension on second molar tubes for lacing mechanics.

ACCENT MINI TUBES (Available 10 ea.)

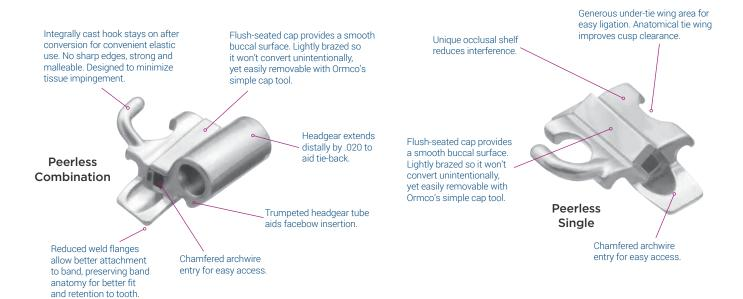
Damon Rx	torque	angle	d/o	bondable part numbers				
UPPER				.018 L	.018 R	.022 L	.022 R	
First Molar	-18	0	12			513-0163	513-0162	
Second Molar	-27	0	+6			513-0171	513-0170	
LOWER				.018 L	.018 R	.022 L	.022 R	
First Molar	-28	2	2			513-0165	513-0164	
Second Molar	-10	0	+5			513-0173	513-0172	

torque	angle	d/o	bondable part numbers			
			.018 L	.018 R	.022 L	.022 R
-14	0	10	340-1365	340-1364	342-1365	342-1364
-14	0	10	340-1375	340-1374	342-1375	342-1374
			.018 L	.018 R	.022 L	.022 R
-20	0	0	340-1367	340-1366	342-1367	342-1366
-10	0	5	340-1377	340-1376	342-1377	342-1376
	-14 -14	-14 0 -14 0	-14 0 10 -14 0 10	.018 L -14	.018 L .018 R -14	JO18 L JO18 R JO22 L -14 0 10 340-1365 340-1364 342-1365 -14 0 10 340-1375 340-1374 342-1375 JO18 L JO18 R JO22 L -20 0 0 340-1367 340-1366 342-1367

*Does not imply enorsement.

PEERLESS CAST BUCCAL TUBES

Ormco's casting technology delivers strong, small precision tubes to reduce occlusal interference and gingival impingement.









Combo/Occlusal

HG





page

2

3

6

8

9

11

12

13

BUCCAL TUBES

PEERLESS UPPER FIRST MOLAR (Available 10 ea.)

type	torque	d/o	headgear	weldable par	t numbers									
LOWER 2 ND MOLAR				.018 L	.018 R	.022 L	.022 R							
Triple*	0°	10°	.045	193-0402	194-0402									
Triple	-10°	15°	.045	173-0422	174-0422	173-0421	174-0421							
Triple (Burstone)	-10°	10°	.045	173-0424	174-0424	173-0423	174-0423							
Triple (Cetlin)**	-10°	15°	.045	173-1422	174-1422	173-1421	174-1421							
Triple*	-10°	10°	.045	193-0406	194-0406	193-0405	194-0405							
Combination*	0°	0°	.045	193-0102	194-0102	193-0101	194-0101							
Combination	0°	0°	.045	195-0208	196-0208									
Combination	0°	10°	.045	195-0206	196-0206	195-0205	196-0205							
Combination	-10°	15°	.045	195-0210	196-0210	195-0209	196-0209							
Combination	-10°	15°	.051	195-0212	196-0212	195-0211	196-0211							
Combination	-10°	10°	.045	195-0202	196-0202									
Combination	-10°	10°	.051	195-0204	196-0204									
Combination*	-10°	10°	.045	193-0106	194-0106	193-0105	194-0105							
Combination*	-10°	10°	.051			194-0107	193-0107							
Double	-10°	12°		171-0436	172-0436	171-0435	172-0435							
Single	-10°	15°		183-0318	190-0318	189-0317	190-0317							
Single	-10°	10°		187-0308	188-0308	187-0307	188-0307							
type	torque	d/o	headgear	bondable part numbers										
				.018 L	.018 R	.022 L	.022 R							
Double	-10°	12°		340-0036	340-0136	342-0036	342-0136							
Single	-10°	15°		340-2359	340-2259	342-2359	342-2259							
Single	-10°	10°		340-2106	340-2006	342-2106	342-2006							

^{*} Gingival headgear tube.

^{** .028} auxiliary tube.



Single/Distal Extension



PEERLESS UPPER SECOND MOLAR (Available 10 ea.)

type	torque	d/o					bondable part numbers				
			.018 L	.018 R	.022 L	.022 R	.018 L	.018 R	.022 L	.022 R	
Single	0°	6°	513-2202	512-2202	513-2201	512-2201	340-6807	340-6707	342-6807	342-6707	
Single*	0°	6°	513-2102	512-2102	513-2101	512-2101	340-4807	340-4707	342-4807	342-4707	
Single	-10°	12°	516-2104	517-2104	516-2103	517-2103	340-0556	340-0456	342-0555	342-0455	

^{*} Gingival headgear tube.

continued on next page

page

PEERLESS UPPER SECOND MOLAR (cont'd)

type	torque	d/o					bondable part numbers			
			.018 L	.018 R	.022 L	.022 R	.018 L	.018 R	.022 L	.022 R
Single*	-10°	15°	516-2204	517-2204	516-2203	517-2203				
Single*	-10°	6°	512-2110	513-2110	512-2109	513-2109	340-5147	340-5047	342-5147	342-5047
Single	-10°	6°	512-2210	513-2210	512-2209	513-2209	340-6147	340-6047	342-6147	342-6047

* Distal extension



Convertible Double



Lip Bumper w/o Hook



Lip Bumper



Lip Bumper/Triple



2

3

6

7

8

9

11

12

13

Lip Bumper / Non-convertible



PEERLESS LOWER FIRST MOLAR (Available 10 ea.)

type	torque	d/o	weldable pa	rt numbers			bondable pa	art numbers		
			.018 L	.018 R	.022 L	.022 R	.018 L	.018 R	.022 L	.022 R
Double	0°	5°	171-0432	172-0432	171-0431	172-0431				
Double	-10°	0°	171-0412	172-0412	171-0411	172-0411	340-0156	340-0046	342-0156	342-0046
Double	-22°	5°	171-0434	172-0434	171-0433	172-0433				
Double	-27°	12°	171-0422	172-0422	171-0421	172-0421				
Double*	-27°	5°	171-0426	172-0426	171-0425	172-0425	340-0526	340-0426	342-0525	342-0425
Double (aux. torq17°)	-27°	5°	171-0430	172-0430	171-0429	172-0429				
Lip Bumper (no hook)	-10°	0°	175-0104	176-0104	175-0103	176-0103				
Lip Bumper (no hook)	-25°	5°	175-0102	176-0102	175-0101	176-0101				
Lip Bumper (triple)*	-27°	5°	171-0872	172-0872						
Lip Bumper (triple)*†	-27°	5°	171-0626	172-0626	171-0625	172-0625				
Single	0°	0°	189-0302	190-0302	189-0301	190-0301				
Single	0°	5°	187-0302	188-0302	187-0301	188-0301	340-2326	340-2226	342-2326	342-2226
Single	-10°	0°	189-0300	190-0300	189-0299	190-0299	340-2356	340-2256	342-2356	342-2256
Single (Orthos AP)	-10°	-4°	189-0310	190-0310	189-0309	190-0309	340-2358	340-2258	342-2358	342-2258

 \star .022 auxiliary tube = .022 x .027; .018 auxiliary tube = .018 x .027. † Indicated non-convertible.

continued on next page

PEERLESS LOWER FIRST MOLAR (cont'd)

type	torque	d/o	weldable part numbers				bondable part numbers				
			.018 L	.018 R	.022 L	.022 R	.018 L	.018 R	.022 L	.022 R	
Single	-22°	0°	189-0304	190-0304	189-0303	190-0303					
Single	-22°	5°	187-0304	188-0304	187-0303	188-0303	340-2306	340-2206	342-2306	342-2206	
Single	-27°	0°	189-0306	190-0306	189-0305	190-0305					
Single	-27°	5°	187-0306	188-0306	187-0305	188-0305	340-2316	340-2216	342-2316	342-2216	



Single/Distal Extension



Single/No Distal Extension

- Peerless M-D dimensions: Triples 3.5 mm, Doubles 3.4 mm, Singles 3.3 mm, M/P and Pix 2 mm
- All tubes have integral mesio-gingival hooks unless otherwise noted
- First molar tubes are convertible unless otherwise noted. Cap Tool #801-0094 makes conversion easy and improves safety
- All facebow and lip bumper tubes are .045 and occlusal unless otherwise noted
- All auxiliary, facebow and lip bumper tubes have 0° torque and 0° distal offset except as noted
- Regarding triple and double tubes: all .018 main slots have an .018 x .025 auxiliary; .022 main slots have an .021 x .025 auxiliary except as noted

PEERLESS LOWER SECOND MOLAR (Available 10 ea.)

type	torque	d/o					bondable part numbers				
			.018 L	.018 R	.022 L	.022 R	.018 L	.018 R	.022 L	.022 R	
Single*	0°	6°	512-2102	513-2102	512-2101	513-2101	340-4707	340-4807	342-4707	342-4807	
Single	0°	6°	512-2202	513-2202	512-2201	513-2201	340-6707	340-6807	342-6707	342-6807	
Single*	-10°	6°	513-2120	512-2120	513-2119	512-2119	340-5057	340-5157	342-5057	342-5157	
Single	-10°	6°	513-2220	512-2220	513-2219	512-2219	340-6057	340-6157	342-6057	342-6157	
Single*	-20°	6°	512-2104	513-2104	512-2103	513-2103	340-5317	340-5217	342-5317	342-5217	
Single	-20°	6°	512-2204	513-2204	512-2203	513-2203			342-6317	342-6217	
Single*	-27°	6°	512-2106	513-2106	512-2105	513-2105	340-5327	340-5227	342-5327	342-5227	
Single	-27°	6°	512-2206	513-2206	512-2205	513-2205	340-6327	340-6227	342-6327	342-6227	
Single	-27°	12°	516-2108	517-2108	516-2107	517-2107	340-0546	340-0446	342-0545	342-0445	
Single*	-32°	6°	512-2108	513-2108	512-2107	513-2107	340-5337	340-5237	342-5337	342-5237	
Single	-32°	6°	512-2208	513-2208	512-2207	513-2207					

PEERLESS BONDABLE MINI BUCCAL TUBES





M/P

Bondable M/P Terminal Tubes are small, (2 mm m-d dimension), Peerless tubes on curved bases adapted to fit on the mesio-buccal cusps of partially erupted molars.

Pix

Bondable Pix Tubes are small (2 mm m-d dimension) Peerless tubes on standard bases for upper or lower, right or left second molars.constructed of stainless steel.

PEERLESS BONDABLE MINI BUCCAL TUBES (Available 10 ea.)

type	torque	distal offset	part numbers		
M/P TERMINAL TUBES			.018	.022	
Upper Left/Lower Right	O°	0°	340-0011	342-0011	
Upper Right/Lower Left	0°	0°	340-0012	342-0012	
Upper Right	-10°	0°	340-0014	342-0014	
Upper Left	-10°	0°	340-0013	342-0013	
Lower Right	-22°	0°	340-0016	342-0016	
Lower Left	-22°	0°	340-0015	342-0015	
PIX TUBES			.018	.022	
Upper/Lower Seconds	0°	0°	300-0098	300-0099	

. .

2

3

8

9

11

12

GINGIVALLY OFFSET BUCCAL TUBES

Our Gingivally Offset Bicuspid brackets offer a more desirable alternative to banding bicuspids, and bring you the same benefits in bonding first molars. Like our bicuspids, we have positioned the buccal tube at the most gingival edge of the first molar pad. This allows you to bond away from the problematic gingival third of the enamel without compromising bracket position. We have also significantly increased the mesio-distal dimension of the pad to provide a larger bonding area.



GINGIVALLY OFFSET BUCCAL TUBES (Available 10 ea.)										
type	torque	distal offset	part numbers							
UPPER 1 ST MOLAR			.018 L	.018 R	.022 L	.022 R				
Peerless	-10°	15°	340-2110	340-2010	342-2110	342-2010				
Peerless (Damon System)	-9°	0°			342-2120	342-2020				
type	torque	distal offset	part numbers							
LOWER 1 ST MOLAR			.018 L	.018 R	.022 L	.022 R				
Peerless	-10°	0°	340-2111	340-2011	342-2111	342-2011				
Peerless (Damon System)	-30°	2°			342-2121	342-2021				

SL WELDABLE BUCCAL TUBES (Available 10 ea.)										
MAXILLARY				.022 L	.022 R					
1st Molar - SL Buccal Tube - Weldable	-18°	0°	+12°	513-1243	513-1244					
MANDIBULAR	torque	ang.	rot.	.022 L	.022 R					
1st Molar - SL Buccal Tube - Weldable	-28°	+2°	+2°	513-1241	513-1242					

MICRO TUBES

Built with the Straight-Wire[™] method in mind, Micro Tubes offer you a full range of choices that can all be used interchangeably within the Straight-Wire system. Micro Tubes are smaller than traditional buccal tubes while still offering you control and reliability.

THE BENEFITS INCLUDE:

- Reduced occlusal interference, especially on the second molars
- Improved hygiene due to the reduced size

• Increased space between first and second molars due to the reduced size



Triple/Gingival Headgear



Triple/Occlusal Headgear



Combination / Gingival Headgear



Combination / Occlusal Headgear



2

3

9

12

13

Double Rectangular

MICRO WELDABLES (Available 10 ea.)

type	torque	d/o	ang.	headgear	part number	rs		
UPPER 1 ST MOLAR					.018 L	.018 R	.022 L	.022 R
Single (SS RMT)	-14°	14°	0°		137-0008	138-0008	137-0011	138-0011
Single (SS MT)	-9°	10°	0°		137-0006	138-0006	137-0007	138-0007
Combination (OBT RMT)	-14°	14°	0°	Occlusal	137-0062	138-0062	137-0115	138-0115
Combination (OBT MT)	-9°	10°	+5°	Occlusal	137-0056	138-0056	137-0107	138-0107
Combination (OBT MT 0°)	-9°	10°	0°	Occlusal	137-0054	138-0054	137-0105	138-0105
Combination (OBT MT 0°)	-9°	10°	0°	Gingival	137-0018	138-0018	137-0031	138-0031
Combination (CBT MT)	-9°	10°	+5°	Gingival	137-0020	138-0020	137-0033	138-0033
Combination (CBT RMT)	-14°	14°	0°	Gingival	137-0036	138-0036	137-0067	138-0067
Combination (CBT MT E-2)	-14°	14°	+2°	Gingival			137-0049	138-0049
Double Rectangular (UDBT NT MT) No HG Tube	-14°	14°	0°		137-0206	138-0206	137-0293	138-0293
Triple (TBT RMT)	-14°	14°	0°	Occlusal	137-0086	138-0086	137-0143	138-0143
Triple (TBT RMT)	-14°	14°	0°	Occlusal .051			137-0157	138-0157
Triple (TBBT MT)	-10°	15°	0°	Occlusal	137-0074	138-0074		
Triple (TBT MT)	-9°	10°	5°	Occlusal	137-0084	138-0084	137-0137	138-0137
Triple (TBT MT 0°)	-9°	10°	0°	Occlusal	137-0082	138-0082	137-0135	138-0135

All Headgear is .045 unless indicated

continued on next page

page

MICRO WELDABLES (cont'd)

type	torque	d/o		headgear	part numbers					
UPPER 1 ST MOLAR					.018 L	.018 R	.022 L	.022 R		
Triple (TGBT MT)	-10°	14°	0°	Gingival	137-0096	138-0096	137-0161	138-0161		
Triple (TGBT RMT)	-10°	14°	0°	Gingival .051			137-0165	138-0165		
Triple (TBT RMT 0°/0°)	-14°	0°	0°	Occlusal			137-0141	138-0141		

All Headgear is .045 unless indicated



Double Rectangular Special



Lower First Double



Lower First Triple



Lower First Single



Lower Second Single



Lower Second Single

MICRO WELDABLES (Available 10 ea.)

type	torque	d/o	ang.	headgear	part numbers				
UPPER 2 ND MOLAR					.018 L	.018 R	.022 L	.022 R	
Single (MT)	-9°	10°	+5°		137-0100	138-0100	137-0169	138-0169	
Single (MT 0°)	-9°	10°	0°		137-0098	138-0098	137-0167	138-0167	
Single (RMT)	-14°	14°	0°		137-0106	138-0106	137-0181	138-0181	
Single (DT 0°/0° MT)	-14°	0°	0°				137-0191	138-0191	
Double Rectangular Special (RSPEC)	-14°	14°	0°				137-0187	138-0187	

LOWER 1 ST MOLAR				.018 L	.018 R	.022 L	.022 R
Single (SS RMT)	-30°	4°	-1°	137-0134	138-0134	137-0221	138-0221
Single Low Torque	-10°	0°	0°	137-0132	138-0132	137-0231	138-0231
Single (STD MT)	-30°	0°	+2°	137-0122	138-0214	137-0197	138-0197
Double (DBBT MT)	-27°	12°	0°	137-0154	138-0154		
Double (DBT MT)	-30°	0°	+2°	137-0162	138-0162	137-0245	138-0245
Double (DBT RMT)	-30°	4°	-1°	137-0166	138-0166	137-0249	138-0249

All Headgear is .045 unless indicated

continued on next page

page

78

MICRO WELDABLES (cont'd)

type	torque	d/o	ang.	headgear	part number			
LOWER 1 ST MOLAR					.018 L	.018 R	.022 L	.022 R
Double (RMT Balanced)	-30°	4°	-1°		137-0170	138-0170	137-0251	138-0251
Combination (RMT) w/ Tube (Lip Bumper) [†]	-30°	4°	-1	Center	137-0144	138-0144	137-0235	138-0235
Triple (LTBT RMT) [†]	-30°	4°	-1°	Gingival	137-0186	138-0186	137-0269	138-0269
Triple (LTBT RMT) [†]	-30°	9°	-1°	Gingival			137-0273	138-0273

LOWER 2 ND MOLAR				.018 L	.018 R	.022 L	.022 R
Single (MT)	-31°	0°	+2°	137-0190	138-0190	137-0275	138-0275
Single (RMT)	-30°	4°	-1°	137-0200	138-0200	137-0285	138-0285
Single Low Torque (MT -10)	-10°	0°	+2°	137-0198	138-0198	137-0289	138-0289
Single (LBBT MT)	-27°	2°	0°			137-0291	138-0291

All Headgear is .045 unless indicated

† Indicated non-convertible



Triple/Gingival Headgear



Triple/Occlusal Headgear



Combination / Gingival Headgear



Combination / Occlusal Headgear



2

3

6

8

9

11

12

13

Double Rectangular



Double Rectangular Special



Upper Second Single

MICRO BONDABLES (Available 10 ea.)

type	torque	d/o	ang.	headgear	part number	rs		
UPPER 1 ST MOLAR					.018 L	.018 R	.022 L	.022 R
Single (SS RMT)	-14°	14°	0°		437-0134	437-0034	438-0156	438-0056
Single (SS MT)	-9°	10°	0°		437-0132	437-0032	438-0155	438-0055
Combination (OBT RMT)	-14°	14°	0°	Occlusal			438-0160	438-0060
Combination (CBT MT)	-9°	10°	+5°	Gingival			438-0140	438-0040
Combination (CBT RMT)	-14°	14°	0°	Gingival			438-0148	438-0048
Combination (CBT MT E-2)	-14°	14°	+2°	Gingival			438-0141	438-0041

All Headgear is .045 unless indicated

continued on next page

page

MICRO BONDABLES (cont'd)

type	torque	d/o	ang.	headgear	part number			
UPPER 1 ST MOLAR					.018 L	.018 R	.022 L	.022 R
Double Rectangular (UDBT NT MT) No HG Tube	-14°	14°	0°		437-0142	437-0042	438-0174	438-0074
Triple (TBT RMT)	-14°	14°	0°	Occlusal			438-0165	438-0065
Triple (TBT MT)	-9°	10°	+5°	Occlusal	437-0138	437-0038		
Triple (TBT MT 0°)	-9°	10°	0°	Occlusal			438-0164	438-0064

UPPER 2 ND MOLAR				.018 L	.018 R	.022 L	.022 R
Single (MT)	-9°	10°	+5°	437-0144	437-0044	438-0177	438-0077
Single (MT 0°)	-9°	10°	0°	437-0143	437-0043	438-0176	438-0076
Single (RMT)	-14°	14°	0°	437-0148	437-0048	438-0185	438-0085
Single (DT 0°/0° MT)	-14°	0°	0°			438-0184	438-0084
Double Rectangular Special (RSPEC)	-14°	14°	0°			438-0188	438-0088

All Headgear is .045 unless indicated



Lower First Triple



Lower First Single



Lower Second Single



Lower Second Single



Lower First Double

MICRO BONDABLES (Available 10 ea.)

type	torque	d/o	ang.	headgear	part number			
LOWER 1 ST MOLAR					.018 L	.018 R	.022 L	.022 R
Single (SS RMT)	-30°	4°	-1°		437-0108	437-0008	438-0110	438-0010
Single Low Torque	-10°	0°	0°		437-0110	437-0010	438-0112	438-0012
Single (STD MT)	-30°	0°	+2°		437-0104	437-0004	438-0103	438-0003
Double (DBT MT)	-30°	0°	+2°				438-0116	438-0016
Double (DBT RMT)	-30°	4°	-1°		437-0114	437-0014	438-0119	438-0019
Double (RMT Balanced)	-30°	4°	-1°				438-0120	438-0020

LOWER 2 ND MOLAR				.018 L	.018 R	.022 L	.022 R
Single (MT)	-31°	0°	+2°	437-0116	437-0016	438-0126	438-0026
Single (RMT)	-30°	4°	-1°	437-0120	437-0020	438-0131	438-0031
Single Low Torque (MT -10)	-10°	0°	+2°	437-0121	437-0021	438-0133	438-0033
Single (LBBT MT)	-27°	2°	0°			438-0134	438-0034

page

80



Precision Placement & Prewelding Services	p. 82
Ultima First Molars	p. 84
Standard High-Retention First & Second Molars	p. 85
Trimline First & Second Molars	p. 87

Washbon First & Second Molars	p. 89
Ormco Bicuspids	p. 91
UltiMAX Maximum-Retention Molars	p. 92

BANDS

81

MOLAR BAND WELDING OPTIONS

PRECISION PLACEMENT


Ormco has refined placement of all buccal tubes, specific to each type of band and prescription.

THE BENEFITS TO YOU INCLUDE:

- Process controls and years of expertise are translated into excellence in design and production
- Precision placement takes into account all the variables: band size, buccal tube dimensions and prescription







Easy-to-Read Laser Marking

Micro-etched for Dependable Performance

PREWELDING SERVICES

Ormco bands can be prewelded in "standard weld position" or "custom weld position," described and illustrated here.

STANDARD WELD POSITION

The adjacent drawings provide an overview of the various standard positions and illustrate the attachment welded at 0° angulation to the band (the bracket slot will be parallel to the occlusal edge of the band).

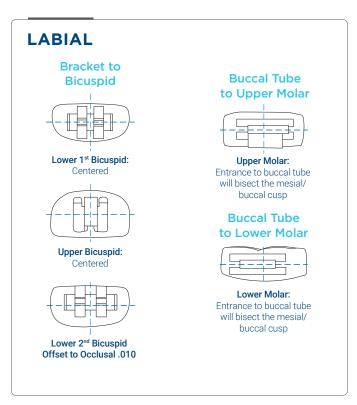
CUSTOM WELD POSITION

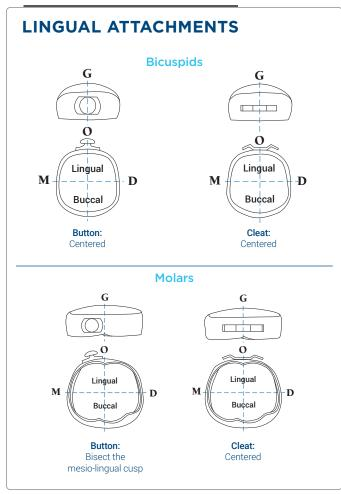
Custom assemblies are Ormco brackets and bands prewelded in anything other than standard position. If you need a custom placement, indicate direction and amount of change from standard (e.g., 0.5 mm more occlusal). If specifying a custom angulation, indicate a plus (+) for distal root tip or a minus (-) for mesial root tip. If no position criterion is provided on the order, it will be welded in the standard position.

Custom items are not returnable.

page

82





page

ULTIMA[™] FIRST MOLARS

Ultima molar bands give you the best of everything: ease of fitting, ease of adaptation and security of retention.

- Manufacturing process creates a stiff yet adaptable material
- Proximal walls are straight for fast seating
- Mesio-buccal contour at the gingival aids retention
- Available in four larger sizes and offers closer graduations
- Proportioned in size and occluso-gingival dimension



BAND KIT DISTRIBUTION -

Each kit contains half rights and half lefts.

ULTIMA FIRST MOLAR KITS

BAND SIZE	5	6	7	8	9	10	11	12	13	14	15	16	17	18	19	20	21	22	23	24	25	26	27	28	29	30	31	32	33	34	35	36	TOTAL BANDS
Trial	2	2	2	2	2	2	2	2	2	2	2	4	4	4	4	4	4	6	6	6	6	4	4	4	4	2	2	2	2	2	2	2	100
Introductory	2	2	2	2	2	2	4	4	6	6	6	8	10	10	10	10	12	12	12	10	10	10	8	8	6	6	6	4	4	2	2	2	200
Professional	2	2	4	4	6	6	8	8	10	14	14	16	20	20	24	24	26	26	24	24	20	20	18	14	12	10	8	6	4	2	2	2	400
Master	4	4	6	10	10	12	18	24	28	32	34	34	40	44	48	50	50	50	50	50	44	40	36	26	24	20	14	10	4	4	4	4	800
Refill												6	8	8	8	10	10	10	10	8	8	8	6										100

Trial Kit Treats 25 patients, Introductory kit/50 patients, Professional kit/100 patients, Master kit/200 patients, Refill kit/25 patients.

page

84

STANDARD HIGH-RETENTION FIRST MOLARS



2

3

12

13

- Anatomically contoured with a buccal cusp indent groove and lingual cusp indent contour
- Ideal band/tooth adaptation and reduced occlusal interference
- Fits over the height of greatest contour while the lingual seats high, toward the gingiva
- Interior of bands are micro-etched to increase retention

BAND KIT DISTRIBUTION -

Each kit contains half rights and half lefts.

STANDARD FIRST MOLAR KITS

BAND SIZE	1	2	3	4	5	6	7	8	9	10	11	12	13	14	15	16	17	18	19	20	21	22	23	24	25	26	27	28	29	30	31	32	TOTAL BANDS
Trial	2	2	2	2	2	2	2	2	2	2	2	4	4	4	4	4	4	6	6	6	6	4	4	4	4	2	2	2	2	2	2	2	100
Introductory	2	2	2	2	2	2	4	4	6	6	6	8	10	10	10	10	12	12	12	10	10	10	8	8	6	6	6	4	4	2	2	2	200
Professional	2	2	4	4	6	6	8	8	10	14	14	16	20	20	24	24	26	26	24	24	20	20	18	14	12	10	8	6	4	2	2	2	400
Master	4	4	6	6	10	10	12	18	24	28	32	34	40	44	48	50	50	50	50	50	44	40	36	26	24	20	14	10	4	4	4	4	800
Refill												6	8	8	8	10	10	10	10	8	8	8	6										100

Trial Kit Treats 25 patients, Introductory kit/50 patients, Professional kit/100 patients, Master kit/200 patients, Refill kit/25 patients.

pago

STANDARD HIGH-RETENTION SECOND MOLARS



- Anatomical occluso-gingival buccal design, including lingual/buccal cusp indentation, for proper band/tooth fit
- Band seats at the height of the contour, avoiding occlusal interference
- Contour helps prevent gingival impingement
- Interior of bands are micro-etched to increase retention

BAND KIT DISTRIBUTION -

Each kit contains half rights and half lefts.

STANDARD FIRST MOLAR KITS

BAND SIZE										10										20		22								30		32	TOTAL BANDS
Trial	2	2	2	2	2	2	2	2	2	2	2	4	4	4	4	4	4	6	6	6	6	4	4	4	4	2	2	2	2	2	2	2	100
Introductory	2	2	2	2	2	2	4	4	6	6	6	8	10	10	10	10	12	12	12	10	10	10	8	8	6	6	6	4	4	2	2	2	200
Professional	2	2	4	4	6	6	8	8	10	14	14	16	20	20	24	24	26	26	24	24	20	20	18	14	12	10	8	6	4	2	2	2	400
Master	4	4	6	6	10	10	12	18	24	28	32	34	40	44	48	50	50	50	50	50	44	40	36	26	24	20	14	10	4	4	4	4	800
Refill												6	8	8	8	10	10	10	10	8	8	8	6										100

Trial Kit Treats 25 patients, Introductory kit/50 patients, Professional kit/100 patients, Master kit/200 patients, Refill kit/25 patients.

page

86

TRIMLINE[™] FIRST MOLARS



2

3

12

13

- Straight, reduced proximal walls for fast, easy seating
- Designed to fit securely below marginal ridges and to seat over height of contour
- Size gradation positions buccal and lingual cusp indent for precise fit
- Balanced stiffness and adaptability

BAND KIT DISTRIBUTION -

Each kit contains half rights and half lefts.

TRIMLINE FIRST MOLAR KITS

BAND SIZE	5	6	7	8	9	10	11	12	13	14	15	16	17	18	19	20	21	22	23	24	25	26	27	28	29	30	31	32	33	34	35	36	TOTAL BANDS
Trial	2	2	2	2	2	2	2	2	2	2	2	4	4	4	4	4	4	6	6	6	6	4	4	4	4	2	2	2	2	2	2	2	100
Introductory	2	2	2	2	2	2	4	4	6	6	6	8	10	10	10	10	12	12	12	10	10	10	8	8	6	6	6	4	4	2	2	2	200
Professional	2	2	4	4	6	6	8	8	10	14	14	16	20	20	24	24	26	26	24	24	20	20	18	14	12	10	8	6	4	2	2	2	400
Master	4	4	6	6	10	10	12	18	24	28	32	34	40	44	48	50	50	50	50	50	44	40	36	26	24	20	14	10	4	4	4	4	800
Refill												6	8	8	8	10	10	10	10	8	8	8	6										100

 $Trial\ Kit\ Treats\ 25\ patients,\ Introductory\ kit/50\ patients,\ Professional\ kit/100\ patients,\ Master\ kit/200\ patients,\ Refill\ kit/25\ patients.$

BANDS

TRIMLINE SECOND MOLARS



- Easy to seat
- Less contouring and more malleability
- Balanced stiffness and adaptability
- Designed to come to a positive stop at marginal ridges

BAND KIT DISTRIBUTION -

Each kit contains half rights and half lefts.

TRIMLI	NI	E \$	SE	C	10	ND	N	10	L	٩F	S k	(17	ſS																				
UPPER SIZE	97	98	99	00	1	2	3	4	5	6	7	8	9	10	11	12	13	14	15	16	17	18	19	20	21	22	23	24	25	26	27	28	TOTAL
LOWER SIZE	1	2	3		5			8	9	10	11	12	13	14	15	16	17	18	19	20	21	22	23	24	25	26		28	29	30		32	BANDS
Trial	2	2	2	2	2	2	2	2	2	2	2	4	4	4	4	4	4	6	6	6	6	4	4	4	4	2	2	2	2	2	2	2	100
Introductory	2	2	2	2	2	2	4	4	6	6	6	8	10	10	10	10	12	12	12	10	10	10	8	8	6	6	6	4	4	2	2	2	200
Professional	2	2	4	4	6	6	8	8	10	14	14	16	20	20	24	24	26	26	24	24	20	20	18	14	12	10	8	6	4	2	2	2	400
Master	4	4	6	6	10	10	12	18	24	28	32	34	40	44	48	50	50	50	50	50	44	40	36	26	24	20	14	10	4	4	4	4	800
Refill												6	8	8	8	10	10	10	10	8	8	8	6										100

 $Trial\ Kit\ Treats\ 25\ patients,\ Introductory\ kit/50\ patients,\ Professional\ kit/100\ patients,\ Master\ kit/200\ patients,\ Refill\ kit/25\ patients.$

88

WASHBON[™] FIRST MOLARS

6J 12UR.

2

3

12

13

For the ultimate in custom-fitting anatomy, shape and retention.

- Ormco's most popular molar band
- Shaped to tooth anatomy for snug, secure fit and optimal rentention
- Right and left anatomy is proportioned in all sizes
- Buccal surface has increased height for greater flexibility in positioning attachments

BAND KIT DISTRIBUTION -

Each kit contains half rights and half lefts.

WASHBON FIRST MOLARS

BAND SIZE										10										20		22	23							30		32	TOTAL BANDS
Trial	2	2	2	2	2	2	2	2	2	2	2	4	4	4	4	4	4	6	6	6	6	4	4	4	4	2	2	2	2	2	2	2	100
Introductory	2	2	2	2	2	2	4	4	6	6	6	8	10	10	10	10	12	12	12	10	10	10	8	8	6	6	6	4	4	2	2	2	200
Professional	2	2	4	4	6	6	8	8	10	14	14	16	20	20	24	24	26	26	24	24	20	20	18	14	12	10	8	6	4	2	2	2	400
Master	4	4	6	6	10	10	12	18	24	28	32	34	40	44	48	50	50	50	50	50	44	40	36	26	24	20	14	10	4	4	4	4	800
Refill												6	8	8	8	10	10	10	10	8	8	8	6										100

Trial Kit Treats 25 patients, Introductory kit/50 patients, Professional kit/100 patients, Master kit/200 patients, Refill kit/25 patients.

BANDS 2

WASHBON SECOND MOLARS

For the ultimate in custom-fitting anatomy, shape and retention.

- Occlusal festoon at distal portion of upper 2nd molar band helps eliminate metal overhang and occlusal interface
- Right and left anatomy is proportioned in all dimensions for positive fit
- Material thickness is tapered from occlusal to gingival, permitting band to pass the contact points when driven



BAND KIT DISTRIBUTION -

Each kit contains half rights and half lefts.

WASHBON SECOND MOLAR KITS 100 Trial 8 200 Introductory 16 20 20 24 24 26 26 24 24 20 20 18 14 12 10 10 14 14 400 Professional 44 48 50 50 50 50 50 44 40 36 26 24 20 14 10 4 800 10 10 12 18 24 28 32 34 40 Master Refill 8 10 10 10 10 8 100

Trial Kit Treats 25 patients, Introductory kit/50 patients, Professional kit/100 patients, Master kit/200 patients, Refill kit/25 patients

90

ORMCO BICUSPIDS



2

3

12





BAND KIT DISTRIBUTION -

Each kit contains half rights and half lefts.

UPPER	В	IC	U:	SP	ID	l	JN	IV	ΈΙ	RS	A	L	ΚI	TS	•																		
BAND SIZE										10										20		22								30		32	TOTAL BANDS
Trial	2	2	2	2	2	2	2	2	2	2	2	4	4	4	4	4	4	6	6	6	6	4	4	4	4	2	2	2	2	2	2	2	100
Introductory	2	2	2	2	2	2	4	4	6	6	6	8	10	10	10	10	12	12	12	10	10	10	8	8	6	6	6	4	4	2	2	2	200
Professional	2	2	4	4	6	6	8	8	10	14	14	16	20	20	24	24	26	26	24	24	20	20	18	14	12	10	8	6	4	2	2	2	400
Master	4	4	6	6	10	10	12	18	24	28	32	34	40	44	48	50	50	50	50	50	44	40	36	26	24	20	14	10	4	4	4	4	800
Refill												6	8	8	8	10	10	10	10	8	8	8	6										100

LOWER	R F	FIF	RS	Т	BI	Cl	JS	PI	D	K	IT	S																					
BAND SIZE	1	2	3	4	5	6	7	8	9	10	11	12	13	14	15	16	17	18	19	20	21	22	23	24	25	26	27	28	29	30	31	32	TOTAL BANDS
Trial	2	2	2	2	2	2	2	2	2	2	2	4	4	4	4	4	4	6	6	6	6	4	4	4	4	2	2	2	2	2	2	2	100
Introductory	2	2	2	2	2	2	4	4	6	6	6	8	10	10	10	10	12	12	12	10	10	10	8	8	6	6	6	4	4	2	2	2	200
Professional	2	2	4	4	6	6	8	8	10	14	14	16	20	20	24	24	26	26	24	24	20	20	18	14	12	10	8	6	4	2	2	2	400
Master	4	4	6	6	10	10	12	18	24	28	32	34	40	44	48	50	50	50	50	50	44	40	36	26	24	20	14	10	4	4	4	4	800
Refill												6	8	8	8	10	10	10	10	8	8	8	6										100

LOWER	2 5	E	CC	N	ID	В	IC	U	SF	PIC	S	K	ΙT	S																			
BAND SIZE	1	2	3	4	5	6	7	8	9	10	11	12	13	14	15	16	17	18	19	20	21	22	23	24	25	26	27	28	29	30	31	32	TOTAL BANDS
Introductory	2	2	2	2	2	2	4	4	6	6	6	8	10	10	10	10	12	12	12	10	10	10	8	8	6	6	6	4	4	2	2	2	200
Professional	2	2	4	4	6	6	8	8	10	14	14	16	20	20	24	24	26	26	24	24	20	20	18	14	12	10	8	6	4	2	2	2	400
Master	4	4	6	6	10	10	12	18	24	28	32	34	40	44	48	50	50	50	50	50	44	40	36	26	24	20	14	10	4	4	4	4	800

BANDS

page

SECTION 05

ULTIMAX MAXIMUM-RETENTION MOLARS



UltiMAX delivers the strength required for use with Class II appliances.

BAND KIT DISTRIBUTION -

Each kit contains half rights and half lefts.

ULTIMA	X	M	AX	IM	UN	1-F	REI	T	EN	TI	01	IM	101	LA	R I	KIT	S										
BAND SIZE						10	11				15					20		22	23							30	TOTAL BANDS
Trial	2	2	2	2	2	2	2	4	4	4	4	6	6	6	6	6	4	4	4	4	4	4	4	4	4	4	100
Introductory	2	2	2	2	2	2	4	6	8	10	10	12	12	12	12	12	12	12	12	12	10	10	8	6	4	4	200
Professional	4	4	4	4	4	4	8	12	16	20	20	24	24	24	24	24	24	20	24	24	20	20	16	12	8	8	400
Master	6	6	6	6	8	10	16	24	32	40	40	50	50	50	50	50	50	40	50	50	40	40	32	24	10	10	800
Refill											4	6	8	10	10	12	12	10	10	8	6	4					100

Trial Kit Treats 25 patients, Introductory kit/50 patients, Professional kit/100 patients, Master kit/200 patients, Refill kit/25 patients.

page

92

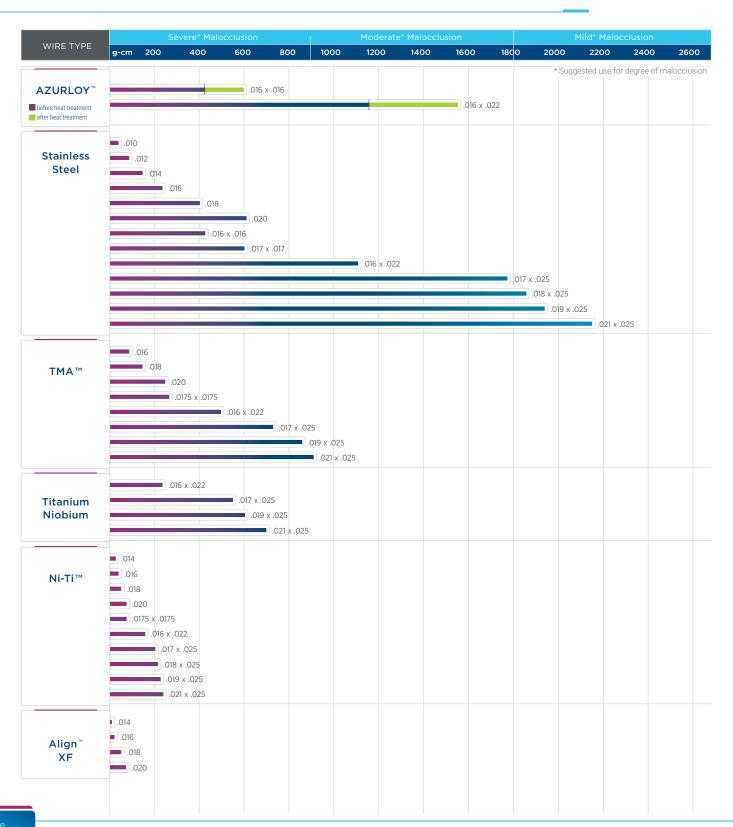
6 Archwires

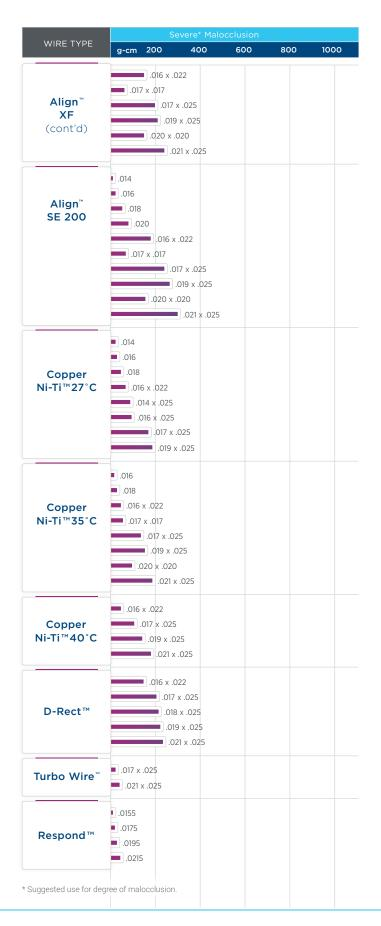
Wire Stiffness Comparison Guide	p. 94
Kleen Pak Wire Dispenser	p. 95
тма	p. 96
Copper Ni-Ti	p. 98
Damon Arch Form	p. 100
Orthos Arch Form	p. 102
Broad Arch Form	p. 105

Vari-Simplex & Teardrop	
Looped Arch Forms	p. 108
Tru-Arch Arch Form	p. 109
Standard Arch Form	p. 114
Lingual Arch Form	p. 116
Straight Length Wire	p. 118
Reverse Curve Wire	p. 119
Archwire Templates	p. 120

ARCHWIRES

WIRE STIFFNESS GUIDE







KLEEN PAK™ WIRE DISPENSER SYSTEM

Archwires are individually packaged and sealed in the Kleen Pak™ and Patient Pack™ single-patient systems.

This attractive archwire dispenser can be placed on any flat surface or conveniently wall mounted. Dispenser fits both Kleen Pak and Patient Pack systems.

771-0012	Dispenser
771 0012	Dioperiser

ARCHWIRES

page

2

3

4

8

9

10

11

12

$\mathsf{TMA}^{\mathsf{TM}}$

"Nothing could be more basic to our science than the control of space. Quite simply, in order to align teeth, we are first concerned with making enough space to fit them all in, then we close what is left over after we have aligned them. One can easily picture the orthodontic pioneers wrestling with this problem, much as we do today. The only difference is that we have more options today, options as to techniques, metals, forces and desired side effects. Understanding the uses, limitations, applications and anticipated actions of this wire can only improve its value to any practitioner. For this one wire can offer tremendous efficiency of time and force utilization."



M. Alan Bagden, DMD —

SPACE CLOSURE IN THE AGE OF "VARIABLE MODULUS" MECHANICS

Ormco helped develop the original Beta Titanium wire more than two decades ago. Over the years, Ormco refined the TMA manufacturing process to a science in order to deliver the TMA brand of Beta Titanium wire that remains the industry standard for consistency and quality.

With half the force but twice the working range of stainless steel, TMA has indications for all stages of treatment. Because of its intermediate stiffness between stainless steel and the nickel-titanium memory alloys, it is especially beneficial as a main working archwire. TMA has good flexibility and springback characteristics along with predictable forces for consistent control.

- Initial Stage TMA is recommended for tooth alignment, space closure and Curve of Spee. Ormco offers preformed Reverse Curve TMA and Reverse Curve TMA with "T" Loops.
- Intermediate Stage TMA is recommended for early torque control with moderate forces. TMA also provides complete
 manipulation of the wire for dimensional control. Indications include use as an ideal retraction arch while exerting
 constant moderate forces over a longer period of time.
- Final Stage TMA is used as a detailing wire with moderate force.

LOW-FRICTION AND COLORED TMA

If sliding mechanics and minimum friction are your goals, then you will appreciate the benefits of Low-Friction and Colored Low-Friction TMA. TMA colors also offer patients exciting new looks.

¹ Kusy, Robert P., 1983. "Use of Nomograms to Determine Elastic Property Rations of Arch wires" AJO-DO vol 83 no. 5 pp 374-381

page

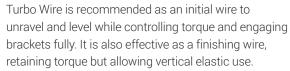
96

Ni-Ti

Ormco's trademark nickel-titanium wire, Ni-Ti has the resiliency and high springback necessary during treatment. Ni-Ti is indicated for initial leveling, aligning and rotational control.

Turbo Wire

Turbo Wire is a nine-strand rectangular braided Ni-Ti, with low stiffness and great flexibility.



Triple Flex

Triple Flex is a three-strand twisted stainless steel wire. It has moderately light forces and is used for initial leveling and alignment.



Respond

Respond is a stainless steel coaxial wire. It is recommended as an initial archwire to level and align because of its light, gentle forces. Respond is also very flexible and possesses great springback characteristics. One of the benefits of Respond includes great control with larger initial wire diameters.

Copper Ni-Ti

Ormco's most popular wire features a unique combination of alloys and processing that provides clinicians with a low hysteresis wire. The addition of copper to traditional nickel-tatnium enhances the thermal reactive properties and consistency of forces. This allows for easy engagement and consistent, light unloading forces. Available in a variety of archforms.

Stainless Steel

Ormco stainless steel wires are made of 300 series alloys. The wires are manufactured to the

highest quality for dimensional precision and surface finish, providing optimum forces for arch stability, resilience, formability and sliding mechanics.

D-Rect

D-Rect is an eight-strand braided stainless steel wire. It can be used throughout treatment where lighter forces with dimensional control are indicated.

Titanium Niobium FA (Finishing Archwire)

Titanium Niobium FA is an archwire made without nickel that is designed for precision tooth-to-tooth finishing. The unique metallurgical properties of Titanium Niobium FA make it a precision intraoral detailing option. It is perfect for holding bends, yet light enough not to override the arch-to-arch relationship. It is recommended for use with finishing elastics even though it feels soft and pliable.

2

3

4

__

8

10

12

13

page

COPPER NI-TI™

Copper Ni-Ti is a quaternary alloy that provides the unique benefit of a low hysteresis, allowing the clinician to easily engage the wire which increases efficiency and provides more comfort for the patient. The addition of copper to traditional nickel titanium enhances thermal reactive properties and consistency of forces.

- Manufacturing temperature consistency and precise dimensional consistency means more reliable outcomes
- True heat activation due to TTR range that is within +/- 2° C tolerance
- Superior resistance to permanent deformation than Ni-Ti
- Easy to engage, even in the most severe cases
- Available in a variety of archforms



Generates constant unloading forces that can result in rapid tooth movement. The loading force is less that other super-elastic wires because of the low hysteresis unique to the copper alloy, while the unloading forces are comparable to traditional super-elastic nickel titanium wires.

35°C THERMO-ACTIVE COPPER Ni-Ti

Generates mid-range, constant force levels until the wire has fully recovered to its original shape. Ligation is easier with full-size archwires due to lower loading forces. When earlier engagement of full-size wires and sustained unloading forces at body temperature is desired, this is the ideal wire.

40°C THERMO-ACTIVE COPPER Ni-Ti

Generates intermittent, light forces and is useful as an initial wire in patients with a low pain threshold. Severely malaligned teeth can be engaged with light force. It is an excellent choice for patients scheduled for long intervals between visits.



Copper

63.546

28

51.996

47.88

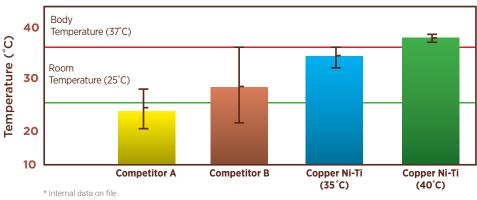
58.693

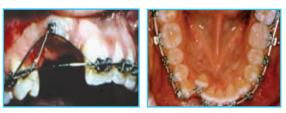
SECTION 06

8 ARCI

Fig. A – The standard deviations explain inconsistencies in the TTR range, whereas Copper NiTi wires produce a very narrow variance. The narrow variance means reliability in the expected forces.

Transformation Temperature with Standard Deviations*







By controlling the transformation temperatures in the manufacturing process, the forces are controlled, providing consistent, light movement. Copper NiTi's narrow manufacturing tolerances mean reliability in the amount of force delivered from batch to batch.



ARCHWIRES

99

2

DAMON ARCH FORM


"In the final phase of treatment, Low-Friction TMA has become an invaluable part of my wire armamentarium. Low-Friction TMA's greater flexibility allows you to more easily bend torque in the archwire with moderate forces without hindering your ability to close the slide. It is also easier to insert the wire and close the slide than stainless steel when small detail bends are desired at the end of treatment."



Dwight Damon, DDS, MSD —

Dr. Dwight Damon developed this arch form after carefully studying 7,000 photographs of exceptional smiles. Dr. Damon believes that a great smile is exemplified by six well-positioned anterior teeth and an arch form that displays the first bicuspid, second bicuspid, and the mesio-buccal surface of the first molar when viewed from the anterior. This arch form prevents the "dark corner syndrome" in the posterior of the mouth.

More importantly, Dr. Damon feels that an arch form must function in a manner consistent with gnathologic principles. After he carefully evaluated several hundred patients and their articulated models, tomograms and headfilms, he concluded that this arch form can help enhance dental function.



100

COPPER Ni-Ti™(w/stops)

All Damon Copper Ni-Ti cross-sections come with archwire stops, pre-loaded, for your convenience. Stops are easily crimped with arch-bending Howe or Weingart pliers.

wire size	part number
DAMON	
.013	205-1909
.014	205-1902
.016	205-1903
.018	205-1904
.014 x .025	210-1905
.016 x .025	210-1906
.018 x .025	210-1907

Ni-Ti™ — PRE-TORQUED

Superb wires for division 2 cases where intrusion and additional torque are indicated. Wires have 20° of anterior torque built in at 34 mm and 38 mm lengths.

anterior torque length - reverse curve	wire size / part number					
DAMON	.016 x .025	.019 x .025				
34 mm	216-3416	216-3417	216-3419			
38 mm	216-3816	216-3817	216-3819			

anterior torque length - flat	wire size / part number					
DAMON	.016 x .025	.019 x .025				
34 mm	227-0341	227-0342	227-0343			
38 mm	227-0381	227-0382	227-0383			

Ni-Ti™-REVERSE CURVE

Ideal when only intrusion is indicated. Comes in Packs of 5.

arch form	wire size / part number					
DAMON	.016 x .025					
	216-3806	216-3807	216-3809			

TMA™— LOW-FRICTION COLORED

wire size	color	color				
DAMON	Purple	Honeydew				
.016 x .025	227-1141	227-1151				
.017 x .025	227-1142	227-1152				
.019 x .025	227-1143	227-1153				
Packs of 5						

TMA™—		\bigcirc	/_EDI	CT	
	-	. U V V	- F K		

wire size	part number
DAMON	
.016 x .025	227-1111
.017 x .025	227-1112
.019 x .025	227-1113

STAINLESS STEEL

wire size	part number
DAMON	
.016 x .025	227-1067
.019 x .025	227-1071

STAINLESS STEEL — POSTED

wire size	color	
DAMON	Purple	Honeydew
24 mm	227-1026	227-1027
26 mm	227-1028	227-1029
28 mm	227-1030	227-1031
30 mm	227-1032	227-1033
32 mm	227-1034	227-1035
34 mm	227-1036	227-1037
36 mm	227-1038	227-1039
38 mm	227-1040	227-1041
40 mm	227-1042	227-1043
70 IIIII	221 1042	221 1040

Stainless steel wires are packaged in Patient Packs of 10.

All wires are packaged in Kleen Paks of 10 unless otherwise noted.

ARCHWIRES

101

2

3

9

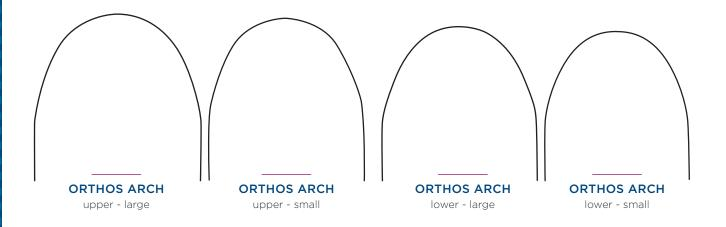
11

12

ORTHOS ARCH FORM

The Orthos* archwire shape is unique because it was derived from the skeletal and dental anatomy of typical orthodontic cases.

Orthos archwires combine a comprehensive selection of various modulus alloys with a fully integrated arch form designed to synchronize with Orthos brackets and buccal tubes. Through Computer Aided Engineering (CAE), both mandibular and maxillary arch forms are coordinated to the complete seven-to-seven Orthos system. Orthos, Orthos AP and Bios are designed to coordinate with the same Orthos arch form.



ARCHWIRE TEMPLATE — ORTHOS

	Part #
Orthos Archwire Template	219-0000

COPPER	Ni-Ti™27°	C	(w/	stops)
--------	-----------	---	-----	--------

ORTHOS - NO DIMPLE	.018
Upper Small	219-0204
Lower Small	219-0104
Upper Large	219-0404
Lower Large	219-0304
ORTHOS - NO DIMPLE	.018
Upper Small	219-7210
Lower Small	219-7202
Lower Small Upper Large	219-7202 219-7226

All wires are packaged in Kleen Paks of 10 unless otherwise noted.

page

102

^{*} Distributed in Europe as Ortho-CIS

COPPER Ni-Ti™35°C

arch form	wire size + part numbers								
ORTHOS - NO DIMPLE	.016	.018	.017 x .017	.020 x .020	.016 x .022	.017 x .025	.019 x .025	.021 x .025	
Upper Small	219-4203	219-4204	219-4209	219-4211	219-4208	219-4210	219-4212	219-4213	
Lower Small	219-4103	219-4104	219-4109	219-4111	219-4108	219-4110	219-4112	219-4113	
Upper Large	219-4403	219-4404	219-4409	219-4411	219-4408	219-4410	219-4412	219-4413	
Lower Large	219-4303	219-4304	219-4309	219-4311	219-4308	219-4310	219-4312	219-4313	

ORTHOS - DIMPLE	.016	.018	.017 x .017	.020 x .020	.016 x .022	.017 x .025	.019 x .025	.021 x .025
Upper Small					219-7311		219-7315	
Lower Small					219-7303		219-7307	
Upper Large					219-7327		219-7331	
Lower Large					219-7318		219-7323	

COPPER Ni-Ti™40°C

arch form	wire size + part numbers				
ORTHOS	.016 x .022	.017 x .025	.019 x .025	.021 x .025	
Upper Small	219-5208	219-5210	219-5212	219-5213	
Lower Small	219-5108	219-5110	219-5112	219-5113	
Upper Large	219-5408	219-5410	219-5412		
Lower Large	219-5308	219-5310	219-5312		

Ni-Ti™											
arch form	wire size + p	wire size + part numbers									
ORTHOS	.016	.018	.016 x .022	.017 x .025	.019 x .025						
Upper Small	219-3203	219-3204	219-3208	219-3210	219-3212						
Lower Small	219-3103	219-3104	219-3108	219-3110	219-3112						
Upper Large	219-3403	219-3404	219-3408	219-3410	219-3412						
Lower Large	219-3303	219-3304	219-3308	219-3310	219-3312						

VIRE
wire size
.017 x .025
219-6210
219-6110
219-6410
219-6310

TITANIUM NIOBIUM FINISHING ARCHWIRE										
arch form wire size + part numbers										
ORTHOS	.016 x .022	.017 x .025	.019 x .025							
Upper Small	219-8208	219-8210	219-8212							
Lower Small	219-8108	219-8110	219-8112							
Upper Large	219-8408	219-8410	219-8412							
Lower Large		219-8310	219-8312							

All wires are packaged in Kleen Paks of 10 unless otherwise noted.

ARCHWIRES

103

2

3

9

11

12

STAINLESS STEEL

arch form	wire size + part numbers		
ORTHOS - ROUND	.016	.018	.20
Upper Small	219-1570	219-1571	219-1572
Lower Small	219-1560	219-1561	219-1562
Upper Large	219-1590	219-1591	219-1592
Lower Large	219-1580	219-1581	219-1582

arch form	wire size + part numbers				
ORTHOS - RECTANGULAR	.016 x .022	.017 x .025	.018 x .025	.019 x .025	.021 x .025
Upper Small	219-1208	219-1210	219-1211	219-1212	
Lower Small	219-1108	219-1110	219-1111	219-1112	219-1113
Upper Large	219-1408	219-1410	219-1411	219-1412	219-1413
Lower Large	219-1308	219-1310	219-1311	219-1312	219-1313

$\mathbf{TMA}^{\,\mathsf{TM}}$

arch form	wire size + pa	wire size + part numbers						
ORTHOS	.016 x .022	.017 x .025	.019 x .025	.021 x .025				
Upper Small	219-2208	219-2210	219-2212	219-2213				
Lower Small	219-2108	219-2110	219-2112	219-2113				
Upper Large	219-2408	219-2410	219-2412	219-2413				
Lower Large	219-2308	219-2310	219-2312	219-2313				

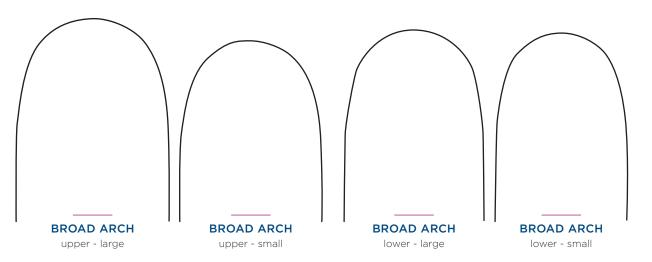
All wires are packaged in Kleen Paks of 10 unless otherwise noted.

104

BROAD ARCH FORM

- Used throughout treatment for a wide variety of archwire progressions to simplify archwire adjustment while maintaining ideal arch form
- Used with preadjusted appliances with built-in in/out relationships
- Final Phase: Slightly expanded nature is designed to account for natural settling after removal where tendency toward narrowing occurs





COPPER Ni-Ti™27°C

arch form	wire size + part numbers							
BROAD	.014	.016	.018	.016 x .022	.017 x .025	.019 x .025		
Upper Small	205-0040	205-0044	205-0048	210-0902	210-0903	210-0905		
Lower Small	205-0042	205-0046	205-0050	211-0902	211-0903	211-0905		
Upper Large	205-0041	205-0045	205-0049	210-0912	210-0913	210-0915		
Lower Large	205-0043	205-0047	205-0051	211-0912	211-0913	211-0915		

COPPER Ni-Ti™35°C

arch form	wire size + pa	wire size + part numbers									
BROAD	.016	.018	.017 x .017	.020 x .020	.016 x .022	.017 x .025	.019 x .025	.021 x .025			
Upper Small	205-0064	205-0068	210-0921	210-0927	210-0922	210-0923	210-0925	210-0926			
Lower Small	205-0066	205-0070	211-0921	211-0927	211-0922	211-0923	211-0925	211-0926			
Upper Large	205-0065	205-0069	210-0931	210-0937	210-0932	210-0933	210-0935	210-0936			
Lower Large	205-0067	205-0071	211-0931	211-0937	211-0932	211-0933	211-0935	211-0936			

ARCHWIRES

8

3

9

10

12

COPPER Ni-Ti™40°C

arch form	wire size + p	art numbers		
BROAD	.016 x .022	.017 x .025	.019 x .025	.021 x .025
Upper Small	210-0942	210-0943	210-0945	
Lower Small	211-0942	211-0943	211-0945	
Upper Large	210-0952	210-0953	210-0955	210-0956
Lower Large	211-0952	211-0953	211-0955	211-0956

Ni-Ti™

arch form	wire size + part numbers								
BROAD	.014	.016	.018	.020	.0175 x .0175	.016 x .022	.017 x .025	.018 x .025	.019 x .025
Upper Small	205-0009	205-0001	205-0003	205-0013	210-0501	210-0502	210-0503	210-0504	210-0505
Lower Small	205-0011	205-0005	205-0007	205-0015	211-0501	211-0502	211-0503	211-0504	211-0505
Upper Large	205-0010	205-0002	205-0004	205-0014	210-0511	210-0512	210-0513	210-0514	210-0515
Lower Large	205-0012	205-0006	205-0008	205-0016	211-0511	211-0512	211-0513	211-0514	211-0515

Ni-Ti™-REVERSE CURVE

arch form	wire size + part numbers						
BROAD	.016	.018	.016 x .022	.016 x .025	.017 x .025	.019 x .025	
Upper	216-0116	216-0118	216-1622	216-1625	216-1725	216-1925	
Lower	217-0116	217-0118	217-1622	217-1625	217-1725	217-1925	



Ni-Ti — Reverse Curve

$\mathbf{TMA}^{\mathsf{TM}}$

arch form	wire size + part numbers					
BROAD	.016	.018	.017 x .017	.020 x .020		
Upper Small	210-0301	210-0302	210-0401	210-0405		
Lower Small	211-0301	211-0302	211-0401	211-0405		
Upper Large	210-0311	210-0312	210-0411	210-0415		
Lower Large	211-0311	211-0312	211-0411	211-0415		

LOW-FRICTION TMA™

arch form	wire size + part numbers					
BROAD	.016 x .022	.017 x .025	.019 x .025			
Upper Small	210-1402	210-1403	210-1404			
Lower Small	211-1402	211-1403	211-1404			
Upper Large	210-1412	210-1413	210-1414			
Lower Large	211-1412	211-1413	211-1414			

All wires are packaged in Kleen Paks of 10 unless otherwise noted.

106

COLORED TMA™

arch form	color + part numbers		
.016 X .022	Purple	Honeydew	
Upper Small	210-4402	210-5402	
Lower Small	211-4402	211-5402	
Upper Large	210-4412	210-5412	
Lower Large	211-4412		

eydew
-5403
-5403
-5413
-5413

arch form	color + part numbers		
.019 X .025	Purple	Honeydew	
Upper Small	210-4404	210-5404	
Lower Small	211-4404	211-5404	
Upper Large	210-4414	210-5414	
Lower Large	211-4414	211-5414	

3

8

9

12

13

PACKS OF 5

TITANIUM NIOBIUM FINISHING ARCHWIRE

arch form	wire size + part numbers		
BROAD	.016 x .022	.017 x .025	.019 x .025
Upper Small	210-0442	210-0443	210-0445
Lower Small	211-0442	211-0443	211-0445
Upper Large	210-0452	210-0453	210-0455
Lower Large	211-0452	211-0453	211-0455

TURBO WIRE™			
arch form	wire size + part numbers		
BROAD	.017 x .025	.021 x .025	
Upper	210-0802	210-0805	
Lower	211-0802	211-0805	

STAINLESS STEEL

arch form	round wire size + part numbers			
BROAD - ROUND	.014	.016	.018	.020
Upper Small*	210-0024	210-0026	210-0028	210-0030
Lower Small*	211-0024	211-0026	211-0028	211-0030
Upper Large*	210-0124	210-0126	210-0128	210-0130
Lower Large*	211-0124	211-0126	211-0128	211-0130

*20/pk

arch form	rectangular wire size + part numbers				
BROAD - RECTANGULAR	.016 x .022	.017 x .025	.018 x .025	.019 x .025	.021 x .025
Upper Small	210-0701	210-0702	210-0703	210-0704	210-0705
Lower Small	211-0701	211-0702	211-0703	211-0704	211-0705
Upper Large	210-0711	210-0712	210-0713	210-0714	210-0715
Lower Large	211-0711	211-0712	211-0713	211-0714	211-0715

arch form	square wire size + part numbers
BROAD -SQUARE	.016 x .016
Upper Small	210-0706
Lower Small	211-0706
Upper Large	210-0716
Lower Large	211-0716

All wires are packaged in Kleen Paks of 10 unless otherwise noted.

ARCHWIRES

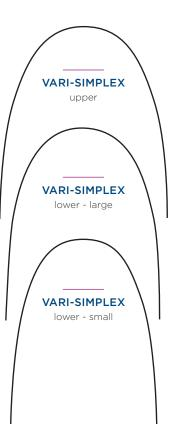
VARI-SIMPLEX™& TEARDROP LOOPED ARCH FORMS

The Vari-Simplex arch form is slightly narrowed in the cuspid region for the Alexander arch form.

- Vari-Simplex are designed to be versatile for varying anatomy thus reducing the need to inventory a large number of archforms
- Easy to use: stress-relieved, polished and midline markings
- Used throughout treatment with pre-adjusted Straight-Wire appliance systems
- Alexander TMA Teardrop Looped arches are designed to complement the Alexander technique



Alexander Teardrop Loop



ARCHWIRE TEMPLATE — ALEXANDER

	Part Number
Alexander Archwire Template	207-0060

STAINLESS STEEL VARI-SIMPLEX™

arch form	wire size		
ALEXANDER	.016	.017 x .025	.019 x .025
Upper (Size 3)	207-0032	207-0037	207-0042
Lower Small (Size 1)	207-0030	207-0035	207-0040
Lower Large (Size 2)	207-0031	207-0036	207-0041

TMA VARI-SIMPLEX™

arch form	wire size		
ALEXANDER	.016 x .022	.017 x .025	.019 x .025
Upper	207-0045	207-0048	207-0063
Lower Small	207-0043	207-0046	207-0061
Lower Large	207-0044	207-0047	207-0062

All wires are packaged in Kleen Paks of 10 unless otherwise noted.

TMA™TEARDROP LOOPED

arch form	upper*	lower**
ALEXANDER	.017 x .025	.016 x .022
34 mm	206-0070	
36 mm	206-0071	207-0070
38 mm	206-0072	207-0071
40 mm	206-0073	207-0072
42 mm	206-0074	207-0073
44 mm	206-0075	207-0074
46 mm		207-0075
Kit	206-0076	207-0076

* Loops distal to laterals **Loops distal to cuspids

Arch Distribution in Kit

UPP	ER	LOW	'ER
size	qty.	size	qty.
34 mm	6	36 mm	6
36 mm	10	38 mm	10
38 mm	14	40 mm	14
40 mm	14	42 mm	14
42 mm	10	44 mm	10
44 mm	6	46 mm	6

108

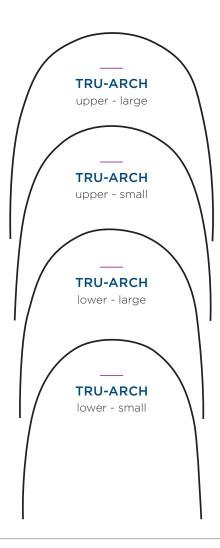
ARCHWIRES

TRU-ARCH™ ARCH FORM

THE FUNCTIONAL ARCH FORM

The Tru-Arch forms are designed to be more broad and flat across the incisors, which is ideal for use with the Straight-Wire appliance systems by helping to eliminate in/out archwire bends. The Straight-Wire system's customized bracket thickness marries with the Tru-Arch form shape providing an optimal path for ideal occlusion.

ARCHWIRE TEMPLATE — TRU-ARCH Part # Tru-Arch Archwire Template 704-1064



COPPER Ni-Ti™27°C

arch form	wire size + part numbers							
TRU-ARCH — NO DIMPLE	.014	.016	.018	.014 x .025	.016 x .022	.016 x .025	.017 x .025	.019 x .025
Upper Small	205-6201	205-6202	205-6203	210-9101	210-9103	210-9102	210-9104	210-9105
Lower Small	205-6101	205-6102	205-6103	211-9101	211-9103	211-9102	211-9104	211-9105
Upper Large	205-6401	205-6402	205-6403	210-9201	210-9203	210-9202	210-9204	210-9205
Lower Large	205-6301	205-6302	205-6303	211-9201	211-9203	211-9202	211-9204	211-9205

ARCHWIRES

109

2

3

9

10

12

COPPER Ni-Ti™27°C

arch form	wire size + part numbers						
TRU-ARCH — DIMPLE	.014	.016	.018	.014 x .025	.016 x .022	.016 x .025	
Upper Small	205-6221	205-6222	205-6223	210-9121	210-9123		
Lower Small	205-6121	205-6122	205-6123	211-9121	211-9123	211-9122	
Upper Large	205-6421	205-6422	205-6423	210-9221	210-9223	210-9222	
Lower Large	205-6321	205-6322	205-6323	211-9221	211-9223	211-9222	

TRU-ARCH — STOPS	.014
Upper Large	227-1360
Lower Large	227-1361

COPPER Ni-Ti™35°C

arch form	wire size + p	art numbers					
TRU-ARCH — NO DIMPLE	.016	.018	.016 x .022	.017 x .017	.017 x .025	.019 x .025	.020 x .020
Upper Small	205-6212	205-6213	210-9113	210-9111	210-9114	227-1331	210-9112
Lower Small	205-6112	205-6113	211-9113	211-9111	211-9114	227-1333	211-9112
Upper Large	205-6412	205-6413	210-9213	210-9211	210-9214	227-1332	210-9212
Lower Large	205-6312	205-6313	211-9213	211-9211	211-9214	227-1334	211-9212
TRU-ARCH — DIMPLE	.016	.018	.016 x .022	.017 x .017	.017 x .025	.019 x .025	.020 x .020
Upper Small	205-6232	205-6233	210-9133	210-9131	210-9134	210-9135	210-9132
Lower Small	205-6132	205-6133	211-9133	211-9131	211-9134	211-9135	211-9132
Upper Large	205-6432	205-6433	210-9233	210-9231	210-9234	210-9235	210-9232
Lower Large	205-6332	205-6333	211-9233	211-9231	211-9234	211-9235	211-9232
TRU-ARCH — STOPS	.016	.018	.016 x .022	.017 x .017	.017 x .025	.019 x .025	.020 x .020
Upper Small				227-1301	227-1311		227-1321
Lower Small				227-1303	227-1313		227-1323
Upper Large		227-1370		227-1302	227-1312		227-1322
Lower Large		227-1371		227-1304	227-1314		227-1324

COPPER Ni-Ti™40°C

arch form	wire size	
TRU-ARCH	.019 x .025	.021 x .025
Upper Small	227-1401	227-1411
Lower Small	227-1403	227-1413
Upper Large	227-1402	227-1412
Lower Large	227-1404	227-1414

All wires are packaged in Kleen Paks of 10 unless otherwise noted.

110

ARCHWIRES

The Align™ nickel-titanium archwires come with the option of a permanent vertical midline "dimple" that is designed to prevent archwire "walking" and eliminates the need to cinch the archwire behind the buccal tube.

ALIGN SE 200 (SUPER ELASTIC)

Align SE 200 nickel-titanium archwires provide constant forces during treatment. Since this wire is fully austenitic at room temperature, it is recommended for instances where the orthodontist desires slightly higher force levels.

arch form	wire size + p	wire size + part numbers						
TRU-ARCH — DIMPLE	.014	.016	.018	.020				
Upper Medium	227-3152	227-3154	227-3156	227-3158				
Lower Medium	227-3126	227-3132	227-3129	227-3131				
TRU-ARCH — DIMPLE	.014	.016	.018	.020				
Upper Medium	227-3151	227-3153	227-3155	227-3157				
Lower Medium	227-3125	227-3127	227-3128	227-3130				



ALIGN SE 200 — RECTANGULAR & SQUARE

arch form	wire size + part numbers								
TRU-ARCH — NO DIMPLE	.016 x .016	.016 x .022	.017 x .025	.018 x .018	.018 x .025	.019 x .025	.020 x .020	.021 x .025	.022 x .028
Upper Small	227-3134	227-3136	227-3138		227-3142	227-3144	227-3649	227-3146	227-3648
Upper Medium	227-3108	227-3110	227-3112		227-3116	227-3118	227-3657	227-3122	227-3656
Lower Small	227-3677	227-3135	227-3137	227-3679	227-3141	227-3143	227-3678	227-3145	
Lower Medium	227-3674	227-3109	227-3111	227-3676	227-3115	227-3117	227-3675	227-3121	

All wires are packaged in Kleen Paks of 10 unless otherwise noted.

page

2

3

8

9

10

11

12

ALIGN™ XF

Align nickel-titanium archwires come with the option of a permanent vertical midline "dimple" that helps prevent archwire "walking" and reduces the need to cinch the archwire behind the buccal tube.





ALIGN XF — RECTANGULAR & SQUARE TRU-ARCH -227-3326 227-3330 227-3334 227-3342 227-3346 227-3354 **Upper Small Upper Medium** 227-3249 227-3253 227-3257 227-3269 227-3278 227-3310 **Lower Small** 227-3290 227-3294 227-3298 227-3306 227-3318 **Lower Medium** 227-3227 227-3229 227-3231 227-3236 227-3238 227-3242 TRU-ARCH -DIMPLE 227-3324 227-3328 227-3332 227-3340 227-3344 227-3352 **Upper Small** 227-3251 227-3255 227-3263 227-3267 227-3275 **Upper Medium Lower Small** 227-3288 227-3292 227-3296 227-3304 227-3308 227-3316 **Lower Medium** 227-3226 227-3228 227-3230 227-3235 227-3237 227-3241

All wires are packaged in Kleen Paks of 10 unless otherwise noted.

STAINLESS STEEL

arch form	round wire size + part numbers						
TRU-ARCH - ROUND	.014	.016	.018	.020			
Upper Small	227-9042	227-9043	227-9044	227-9154			
Lower Small	227-9024	227-9025	227-9026	227-9027			
Upper Medium	227-9038	227-9039	227-9040	227-9041			
Lower Medium	227-9020	227-9021	227-9022	227-9023			

arch form	rectangular v	vire size + part				
TRU-ARCH - RECTANGULAR	.016 x .022	.017 x .025	.018 x .025	.019 x .025	.021 x .025	.022 x .028
Upper Small	227-9045	227-9047	227-9049	227-9050	227-9052	227-9054
Lower Small	227-9011	227-9013	227-9015	227-9016	227-9018	227-9019
Upper Medium	227-9029	227-9031	227-9033	227-9034	227-9036	227-9037
Lower Medium	227-9001	227-9003	227-9005	227-9006	227-9008	227-9009

arch form	wire size
TRU-ARCH - SQUARE	.016 x .016
Upper Small	227-9055
Lower Small	227-9010
Upper Medium	227-9028
Lower Medium	227-9000

arch form	wire size + pa	art numbers
TRU-ARCH - KEYHOLE LOOPED (2)	.016 x .022	.019 x .025
22mm	227-5000	227-5001
24mm	227-5002	227-5003
26mm	227-5004	227-5005
28mm	227-5006	227-5007
30mm	227-5008	227-5009
32mm	227-5010	227-5011
34mm	227-5012	227-5013
36mm	227-5014	227-5015
38mm	227-5016	227-5017
40mm	227-5018	227-5019
42mm	227-5020	227-5021
44mm	227-5022	227-5023
10/pk		

arch form	wire size
TRU-ARCH - KEYHOLE LOOPED (4)	.019 x .025
22mm	227-5025
24mm	227-5027
26mm	227-5029
28mm	227-5031
30mm	227-5033
32mm	227-5035
34mm	227-5037
36mm	227-5039
38mm	227-5041
40mm	227-5043
42mm	227-5045
44mm	227-5047



Keyhole Looped (2)

All wires are packaged in Kleen Paks of 10 unless otherwise noted.

2

3

9

12

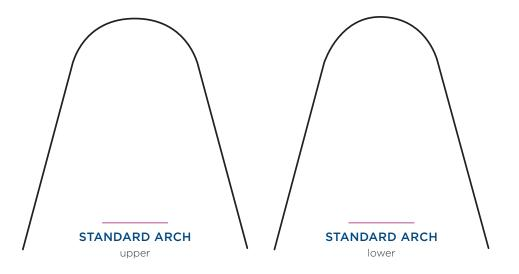
STAINLESS STEEL — POSTED

	wire size + p	art numbers			wire size + p	art numbers
UPPER - TRU-ARCH ROUNDED	.018	.020	UPPER - TRU-ARCH RECTANGULAR	.016 x .022	.018 x .025	.019 x .025
32mm		227-7029	32mm			227-7028
34mm	227-7031	227-7034	34mm	227-7030	227-7032	227-7033
36mm	227-7036		36mm	227-7035	227-7037	227-7038
38mm	227-7041		38mm	227-7040		227-7043
40mm			40mm			227-7048
42mm			42mm			227-7053
44mm			44mm			227-7058
LOWER	.018	.020	LOWER	.016 x .022	.018 x .025	.019 x .025
22mm			22mm			227-7003
24mm			24mm			227-7008
26mm			26mm			227-7013
28mm	227-7016		28mm			227-7018
30mm		227-7024	30mm			227-7023

All wires are packaged in Kleen Paks of 10 unless otherwise noted.

STANDARD ARCH FORM

The standard arch form is available in a number of Ormco archwires.



page

114

ARCHWIRES


TMATM arch form wire size + part numbers STANDARD .016 .018 .0175 x .0175 .016 x .022 .021 x .025 Upper 202-0003 202-0004 202-0012 202-0011 202-0013 Lower 202-0005 202-0006 202-0016 202-0014 202-0017

TMA™ —	LOW-F	RICTIO
arch form	wire size + p	art numbers
STANDARD	.017 x .025	.019 x .025
Upper	202-1007	202-1008
Lower	202-1009	202-1010

arch form wire size + part numbers						
STANDARD - RO	DUND		.014	.016	.018	.020
Upper*			206-0014	206-0016	206-0018	206-0020
Lower*			207-0014	207-0016	207-0018	207-0020
arch form	wire size + part numbers					
	то олдо тр	art mambers				
	.016 x .022	.017 x .022	.017 x .025	.018 x .022	.018 x .025	.019 x .025
RECTANGULAR			.017 x .025 208-1725	.018 x .022 208-1822	.018 x .025 208-1825	.019 x .025 208-1925
RECTANGULAR	.016 x .022	.017 x .022				
RECTANGULAR Upper	.016 x .022 208-1622	.017 x .022 208-1722	208-1725	208-1822	208-1825	208-1925
RECTANGULAR Upper Lower	.016 x .022 208-1622	.017 x .022 208-1722	208-1725	208-1822	208-1825	208-1925 209-1925
STANDARD - RECTANGULAR Upper Lower arch form STANDARD - SG	.016 x .022 208-1622 209-1622	.017 x .022 208-1722	208-1725	208-1822	208-1825 209-1825	208-1925 209-1925 art numbers
Upper Lower arch form	.016 x .022 208-1622 209-1622	.017 x .022 208-1722	208-1725	208-1822	208-1825 209-1825 wire size + p	208-1925 209-1925

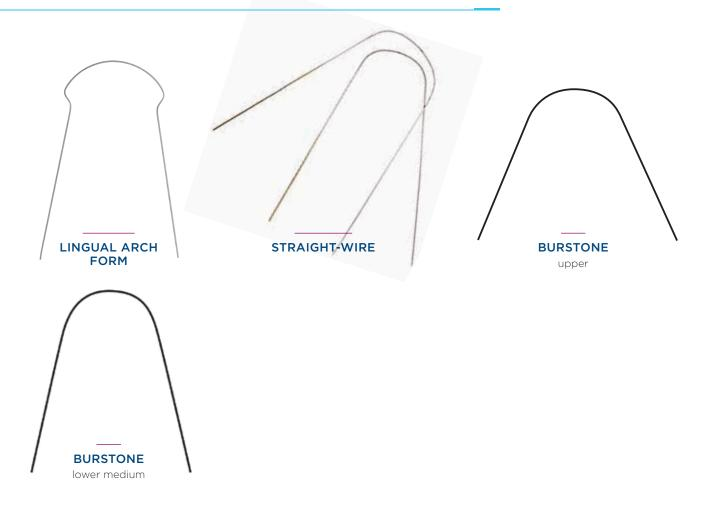
D-RECT					
arch form	wire size + p	art numbers			
STANDARD	.016 x .022	.017 x .025	.018 x .025	.019 x .025	.021 x .025
Upper	201-0001	201-0002	201-0003	201-0004	201-0005
Lower	201-0011	201-0012	201-0013	201-0014	201-0015

RESPON	ND™				
arch form	wire size + p	wire size + part numbers			
STANDARD	.015	.017	.019		
Standard Arch	203-1115	203-1117	203-1119		



All wires are packaged in Kleen Paks of 10 unless otherwise noted.

LINGUAL ARCH FORM



wire type	wire size -	part numbe	ers								
LINGUAL	.013	.014	.0155	.016	.0175	.018	.016 x .016	.016 x .022	.0175 x .0175	.017 x .025	.018 x .025
Respond			203-0006		203-0007						
D-Rect								201-0023			
TMA				202-0025					202-0018	202-0020	
Stainless Steel		206-0000		206-0001		206-0002	206-0005	206-0006		206-0007	206-0008
Social 6	205-1950										

All wires are packaged in Kleen Paks of 10 unless otherwise noted.

116

ARCHWIRES

STb™ STRAIGHT-WIRE COPPER Ni-Ti

arch size	wire size + p	wire size + part #				
LINGUAL	.013	.016	.016 x .016	.018 x .018		
Small	204-2101	204-2111	204-2121	204-2141		
Medium	204-2102	204-2112	204-2122	204-2142		
Large	204-2103	204-2113	204-2123	204-2143		

part #
.0175 x .0175
204-2211
204-2212
204-2213

STAINLESS STEEL

arch size	part #
LINGUAL	.018 x .018
Small	204-2301
Medium	204-2302
Large	204-2303

Ni-Ti™	Ni-Ti™					
arch size	wire size + p	art #				
LINGUAL	.016	.018				
Upper 1	205-0025	205-0026				
Upper 2	205-0023	205-0024				
Upper 3	205-0021	205-0022				
Lower 1	205-0031	205-0032				
Lower 2	205-0029	205-0030				
Lower 3	205-0027	205-0028				

COPPER Ni-Ti™35°C

arch size	wire size + part #			
LINGUAL	.017 x .017	.017 x .025		
Upper 1	205-0076	205-0086		
Upper 2	205-0075	205-0085		
Upper 3	205-0074	205-0084		
Lower 1	205-0079	205-0089		
Lower 2	205-0078	205-0088		
Lower 3	205-0077	205-0087		

BURSTONE

arch form	wire size + part numbers				
TMA	.032	.032 x .032			
Upper	233-0002	233-0001			
Lower	233-0012	233-0010			
STAINLESS STEEL					
Upper	Upper				
Lower		232-0010			

All wires are packaged in Kleen Paks of 10 unless otherwise noted.

2

3

9

11

12

STRAIGHT LENGTH WIRE

TMATM wire size + part numbers STRAIGHT LENGTH .016 .018 .0175 x .0175 .016 x .022 .017 x .025 .019 x .025 14" Straight 266-0001 266-0002 266-0012 266-0010 266-0011 266-0013

LARGE DIAMETER TMATM wire size + part numbers STRAIGHT LENGTH .016 x .022 .017 x .022 .017 x .025 14" Straight 266-0006 266-0004 266-0005

AZURLOY™				
	wire size + part numbers			
STRAIGHT LENGTH	.016 x .016	.016 x .022		
14" Straight	266-0050	266-0051		

RESPOND				
	wire size + p	art numbers		
STRAIGHT LENGTH	.015	.017	.019	.021
14" Straight	264-1115	264-1117	264-1119	264-1121
Dead Soft 7" Straight		264-1170	264-1190	

COPPER Ni-Ti™				
	wire size + part number			
STRAIGHT LENGTH	.013			
8.5" Straight	266-1360			
0.0 Straight	200-1300			

TRIPLE FLEX™				
	wire size + part numbers			
STRAIGHT LENGTH	.015	.0175		
14" Straight	264-0150	264-0175		

STAINLE	SS ST	EEL									
	wire size -	+ part numbe	ers								
STRAIGHT LENGTH - ROUND	.012	.014	.016	.018	.020	.028	.030	.032	.036	.040	.045
14" Straight	266-1312	266-1314	266-1316	266-1318	266-1320	266-1328	266-1330	266-1332	266-1336	266-1340	266-1345
Package Qty	50	50	40	40	40	30	30	20	20	20	20
wire size + part numbers STRAIGHT LENGTH -RECTANGULAR .016 x .017 x .018 x .018 x .019 x .021 x											
14" Straight					.022 254-1622	.022 254-1722	.025 254-1725	.022 254-1822	.025 254-1825	.025 254-1925	.025 254-2125
wire size + part number											
STRAIGHT LENG	TH - SQUAF	RE								.016 x .016	
14" Straight									1	252-1616	

All wires are packaged in Kleen Paks of 10 unless otherwise noted.

118

ARCHWIRES

REVERSE CURVE WIRE

TMA™ — REVERSE CURVE

Reverse Curve TMA is ideal for bite opening, arch leveling, space closure, early three-dimensional manipulation and torque control.

arch form	wire size + p	art number	
REVERSE CURVE	.016 x .022	.017 x .025	.019 x .025
Upper	215-0003	215-0004	215-0005
Lower	216-0003	216-0004	216-0005



TMA™ - REVERSE CURVE WITH "T" LOOPS

Reverse Curve TMA with "T" Loops allows effective anterior retraction, intrusion of the anterior segment and torquing. Colors noted indicate millimeter identification.

arch size	wire size + p	art number	
REVERSE CURVE	.016 x .022	.017 x .025	.019 x .025
30 mm (Blue)	215-0021	215-0031	215-0041
32 mm (White)	215-0022	215-0032	215-0042
34 mm (Black)	215-0023	215-0033	215-0043
36 mm (Red)	215-0024	215-0034	215-0044
38 mm (Green)	215-0025	215-0035	215-0045
40 mm (Yellow)	215-0026	215-0036	215-0046

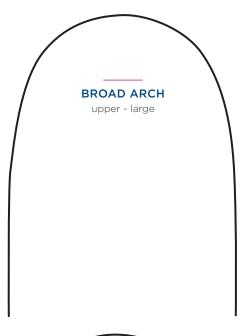


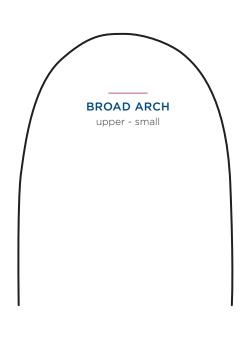
All wires are packaged in Kleen Paks of 10 unless otherwise noted.

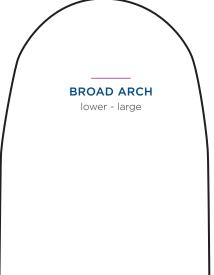
3

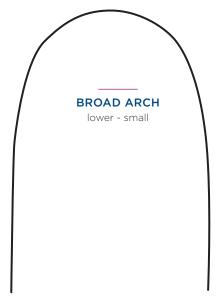
ARCHWIRE TEMPLATES 1:1

BROAD ARCH FORM

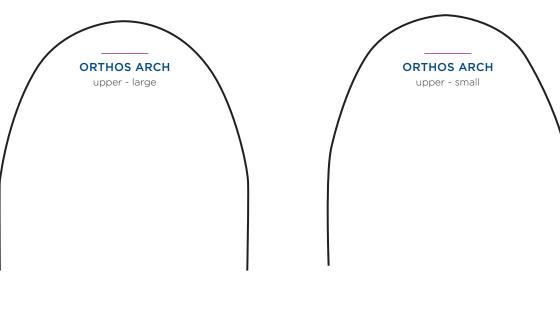


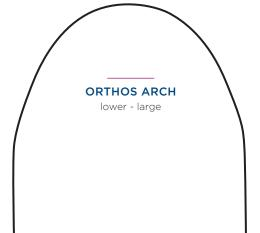


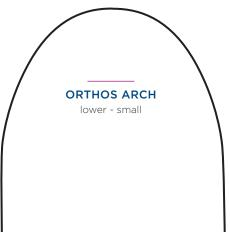




ORTHOS ARCH FORM







ARCHWIRES

2


3

9

11

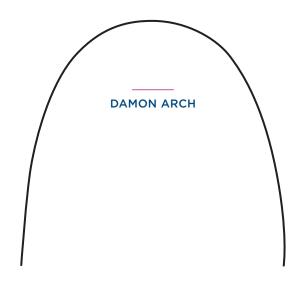
12

TRU-ARCH

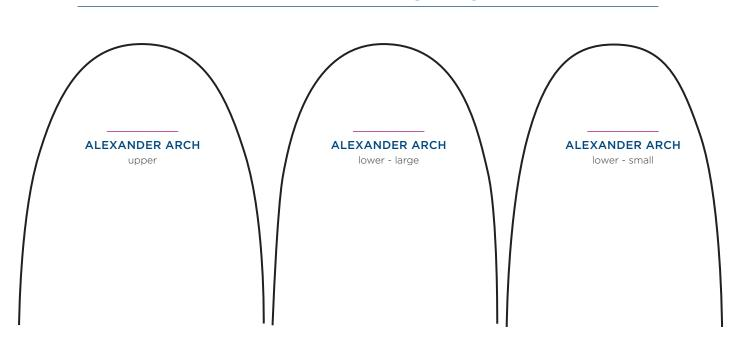


. .

DAMON ARCH FORM



ALEXANDER ARCH FORM



ARCHWIRES

123

3

9

12

13

SECTION 06

124



In an effort to provide the orthodontist with the most advanced bonding products, Ormco has teamed up with its partner, Kerr, the leading innovator in dental adhesives. The combined efforts of the Kerr and Ormco scientists have resulted in technology which provides excellent bonding materials for reliability and efficiency.

Enlight & Enlight IV	p. 126
System I+	p. 127
Blūgloo	p. 128
Grēngloo	p. 129
Ortho Solo & Ortho Solo Stick	p. 130
Gel Etch & Liquid Etch	p. 131

Optiband Ultra	p. 132
Optiband	p. 133
Protech/Protech Gold	p. 134
Porcelain Primer	p. 134
Demi Plus	p. 135

ADHESIVES, CEMENTS & PRIMERS

ENLIGHT™ BONDING SYSTEM



ENLIGHT

- Highly filled light-cure adhesive
- Superb handling characteristics
- Highly active initiator system
- Unidose[™] and syringe delivery options

Syringe Kit	Adhesive (four 4g syringes - 16g total), Ortho Solo™ (5ml), Mixing Pad, Etching Solution (10ml), Sealant Applicator Brushes (75), Spatulas (75), Instructions	740-0198
Unidose Kit	Adhesive (60 Unidose tips - 12g total), Ortho Solo (5ml), Mixing Pad, Etching Solution (10ml), Sealant Applicator Brushes (75), Spatulas (75), Unidose Gun, Instructions	740-0199
Sample Kit	Adhesive (one 4g syringe), Ortho Solo (5 ml)	740-0179

Syringe Refill (4g syringe)	740-0195
Unidose Refill (20 tips - 4g total)	740-0178
Ortho Solo Refill (5ml)	740-0271
Etching Solution Refill (10ml)	740-0038
Sealant Applicator Brushes (75)	740-0041
Spatulas Refill (75)	740-0075
Unidose Gun	740-0200
Enlight Technique Guide	070-0432

ENLIGHT LV (LOW VISCOSITY)

- Flowable low-viscosity paste designed for lingual retainers and indirect bonding
- Highly active initiator system
- Unidose delivery for easy placement

Unidose Kit	Adhesive (60 unidose tips - 12g total), Ortho Solo (5ml), Mixing Pad, Etching Solution (10 ml), Applicator Brushes (75), Spatulas (75), Unidose Gun, Instructions	740-0299
-------------	---	----------

Unidose Refill (20 tips - 4g total)	740-0278
Ortho Solo Refill (5 ml)	740-0271
Etching Solution Refill (10 ml)	740-0038
Sealant Applicator Brushes (75)	740-0041
Spatulas Refill (75)	740-0075
Unidose Gun	740-0197
Enlight LV Technique Guide	070-0431

SYSTEM 1+™

The urethane-modified dimethacrylate, no-mix resin produces an adaptive polymer in a high-tack paste consistency.

- No mixing
- High-tack paste minimizes bracket drift
- Two convenient dispensing packs



3

12

13



KITS & REPLACEMENTS

Introductory Kit	740-0107
Adhesive (two 2.5g Syringes)	740-0108
Activator (10cc)	740-0101
Etching Solution (10ml)	740-0038
Activator Brushes (75/pk)	740-0041
Mixing Pad	740-0031
Spatulas (75/pk)	740-0075

Jar Kit	740-0106
Adhesive (10g)	740-0104
Activator (10cc)	740-0101
Etching Solution (10ml)	740-0038
Activator Brushes (75/pk)	740-0041
Mixing Trays (40/pk)	740-0076
Spatulas (75/pk)	740-0075

Syringe Kit	740-0105
Adhesive (two 2.5g Syringes)	740-0108
Activator (10cc)	740-0101
Etching Solution (10ml)	740-0038
Activator Brushes (75/pk)	740-0041
Mixing Trays (40/pk)	740-0076
Spatulas (75/pk)	740-0075

BLŪGLOO[™]

Blūgloo provides color contrast when you need it and is clear when you don't. Bracket placement and cleanup have never been easier!





SEE WHAT YOU'VE BEEN MISSING!

Color On Demand — The color contrast of Blūgloo during bonding helps facilitate fast, accurate bracket placement and makes it easy to see unwanted flash. As Blūgloo warms to body temperature, the color virtually disappears, remaining clear throughout treatment. When debonding, simply introduce a short blast of cool air or water to lower the bonding surface temperature, and Blūgloo turns blue again for thorough cleanup.

Made For Aesthetics — Blūgloo's advanced formulation and color stability have been optimized for aesthetic clear brackets.

Light Cures in as little as 5 seconds with Demi Plus.

KITS & REPLACEMENTS

Syringe Kit	740-0274
Adhesive (four Unidose 10packs – 8g total)	740-0272
Ortho Solo Primer (5ml)	740-0271
Etching Solution (10ml)	740-0038
Sealant Applicator Brushes (38/pk)	740-0041*
Spatulas (75/pk)	740-0075

Unidose Kit	740-0275
Adhesive (four Unidose 10packs – 8g total)	740-0273**
Ortho Solo Primer (5ml)	740-0271
Etching Solution (10ml)	740-0038
Sealant Applicator Brushes (38/pk)	740-0041*
Spatulas (75/pk)	740-0075

Syringe Paste Refill (4g syringe)	740-0272
Unidose Paste Refill (2 Packs of 10)	740-0273

^{*}Refill sold separately as a pack of 75

pugc

128

^{**}Refill sold separately as two packs of 10

GRĒNGLOO[™]

Grēngloo is the two-way color change adhesive for metal brackets that provides the strength, flexibility and intelligent features you demand.



STRONG

- Quick-cure polymerization ensures optimal bond strength at initial force loading
- Chemical affinity for metal brackets ensure more reliable bond strength

SMART

- On-demand color change for fast and accurate cleanup at bonding and debonding
- Light cures in as little as 5 seconds with Demi[™]Plus

KITS & REPLACEMENTS

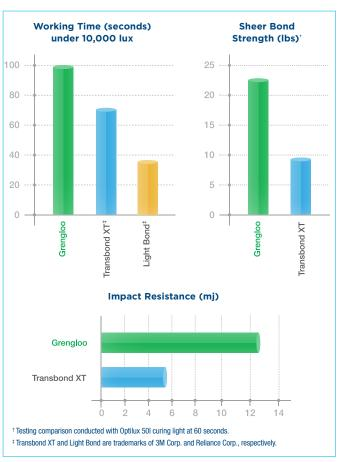
Syringe Kit	740-0320
Adhesive (two 4g Syringes)	740-0321***
Bottle Ortho Solo (5ml)	740-0271
Etching Solution (10ml)	740-0038
Sealant Applicator Brushes (38)	740-0041*
Spatulas (75)	740-0075

Unidose Kit	740-0322
Adhesive (four Unidose 10packs – 8g total)	740-0323**
Ortho Solo Primer (5ml)	740-0271
Etching Solution (10ml)	740-0038
Sealant Applicator Brushes (38)	740-0041*
Spatulas (75)	740-0075

^{*}Refill sold separately as a pack of 75

FLEXIBLE

- Provides great working time for better placement
- Proprietary formula delivers high level of impact resistance



Data on file.

page

2

3

10

12

^{**}Refill sold separately as two packs of 10

^{***}Refill is sold as one 4g syringe

ORTHO SOLO™

Ortho Solo is a universal sealant and bonding primer for use with light cure and chemical cure bonding systems. Ortho Solo's hydrophilic property makes it moisture-tolerant for optimal and reliable orthodontic bonding.

- Ortho Solo incorporates a bond-enhancing property that improves adhesion to the tooth at the adhesive interface
- The glass filler, unique to Ortho Solo, is designed to act as a stress and shock absorber, helping prevent cracks that can lead to bond failures
- No air-dry or light-cure step is needed.
- Includes a compound that displaces moisture, making the technique more forgiving when a dry field is inadvertently compromised

KITS & REPLACEMENTS

Ortho Solo Kit	740-0270
Ortho Solo (four, 5ml bottles)	
Applicator Brushes (75)	740-0041
Disposable Wells (1 pkg)	
Ortho Solo Technique Card	070-0440



Ortho Solo Refill (one, 5ml bottle)	740-0271

ORTHO SOLO STICK

Your Favorite Bond Enhancer in a Convenient Unidose™ Delivery System

Each Ortho Solo Stick contains enough sealant/bond enhancer for one arch. Simply push the Ortho Solo Stick into the sealant well to access the solution, pull the stick out and immediately apply the liquid to the tooth. No air-dry or light-cure steps needed.



Consistent and accurate dosage minimizes product waste. Unidose delivery reduces the risk of cross contamination and offers a cleaner presentation to your patients. A tightly sealed container ensures that there is no harmful exposure to light and no risk of product evaporation.

KITS & REPLACEMENTS

Box of 10 Sticks (1.2ml total)	740-0269

page

130

GEL ETCH

Conveniently packaged in two 5cc syringes, our 29% Gel Etch provides an easily applied alternative to traditional liquid etching. Disposable syringe tips are included to help prevent cross-contamination between patients.

KITS & REPLACEMENTS

Gel Etch Kit	740-0150
Syringes (two, 5cc)	
Disposable Syringe Tips (25/pk)	

Replacements	
Syringe (one, 5cc)	740-0133
Disposal Syringe Tips (25/pk)	740-0134

LIQUID ETCH

Etching Solution contains 37% phosphoric acid.

page

2

3

12

OPTIBAND™ ULTRA

Single-Paste, Light-Cure Band Cement

OptiBand Ultra is the ideal choice for reliable and convenient banding.

- Quick-Setting, Single-Paste, Light-Cure Formula means no more mixing and no more mess
- Disposable Tips allow application directly into the band for no waste and reduced risk of cross-contamination
- Optional blue color helps make cleanup of excess adhesive easier at both banding and debanding appointments



KITS & REPLACEMENTS

5 Syringes - Tooth Colored (9g total, 10 tips)	740-0291
10 Syringes - Tooth Colored (18g total, 20 tips)	740-0292
5 Syringes - Blue Colored (9g total, 10 tips)	740-0293
10 Syringes - Blue Colored (18g total, 20 tips)	740-0294
Tip Refill (50 tips)	740-0295

page

OPTIBAND™

BAND CEMENT

OptiBand is a resin-based band cement formulated in a two-paste dual syringe system that eliminates messy powder and liquid mixing. With a consistent mix every time, OptiBand delivers reliable band cementation and the dual cure feature also gives you the choice of light curing or self-curing.



KITS & REPLACEMENTS

Dual Syringe Kit	740-0194
Dual Syringes (four syringes – 20g total)	
Mixing Pads (75)	
Spatulas (5)	

Replacements	
Dual Syringe (5g)	740-0193
Mixing Pads (75)	740-0124

13

12

2

PROTECH / PROTECH GOLD



Protech™ glass ionomer band cement is specifically formulated for orthodontic banding. Unlike conventional cements, Protech bonds to enamel and stainless steel to provide excellent band retention.



KITS

Introductory Kit (White)	740-0155
Cement Powder (30g)	
Cement Liquid (15ml)	
Measuring Scoop	
Standard Kit (White)	740-0156
Standard Kit (White) White Cement Powder (240g)	740-0156 740-1151
White Cement Powder (240g)	740-1151

Introductory Kit (Gold)	740-0255
Cement Powder (30g)	
Cement Liquid (15ml)	
Measuring Scoop	

Standard Kit (Gold)	740-0256
Gold Cement Powder (240g)	740-0251
Cement Liquid* (120ml)	740-0153
Dispensing Bottle (empty)	
Measuring Scoops (2)	

^{*}Cement liquid is the same part for Protech and Protech Gold

PRIMER

PORCELAIN PRIMER

Porcelain Primer permits bonding versatility with patients having bridgework or crowns. May be used with all metal, ceramic or plastic brackets. Complete instructions are included.

Bottle of 12cc 740-0012



NO-MIX PLASTIC BRACKET PRIMER

Plastic Bracket Primer allows bonding of plastic brackets and buttons. Comes complete with 25 applicator brushes and instructions for use.

Bottle of 19ml 740-0077

page

134

DEMI™ PLUS

LED Curing Light System

TRUSTED CURING LIGHT TECHNOLOGY

Demi™ Plus powered by Demetron™ Technology pioneered by our sister company Kerr, has been at the forefront of light curing since its inception. With a light weight, balanced design and intuitive controls, DemiPlus brings sophisticated engineering, enhanced performance and efficiency to the Orthodontist.

- True 5-second cure. Consistent output of Periodic Level Shifting (PLS) delivers a true 5-second cure for composite shades A3 and lighter
- **Uninterrupted operation.** Whisper-quiet fan and unique thermal control system keeps the unit cool for uninterrupted operation, also extending the overall life of the unit
- Advanced battery technology. The lithium-ion battery technology can yield 300, 10-second cures with a single charge
- Lightweight, ergonomic design. Multiple holding options reduce hand and arm stress and make it easier to access the posterior



page

2

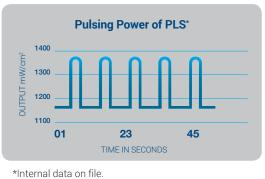
3

9

10

11

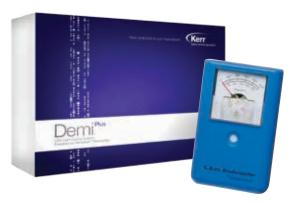
12





Demi Plus features 3 time settings, 5, 10 and 20 seconds with audible beeps after 5 seconds.

For optimal curing, place the light guide as close to the bracket as possible and ensure the light guide is clean and free from debris.



L.E.D. Radiometer

Demi Plus LED Light Curing System (120 V)	910860-1
Handpiece	
8 mm Turbo Extended Light Guide	
Lithium Ion Battery Pack	
Battery Charger	
Power Supply	
Protective Light Shield	

Accessories	
Demi Plus Battery Pack	921918-1
Demi Plus Battery Charger	921919-1
Demi Plus Handpiece Replacement	921920-1
Demi Plus Power Supply	952269
L.E.D. Radiometer	910726
8 mm Turbo Extended Light Guide	921746
4 mm Curved Turbo Light Guide	921676
8 mm Curved Turbo (8 mm x 70 mm)	952213
11 mm Curved Turbo	921551
Protective Light Shield	20816
Demetron LED Light Meter	910726

8

Elastics & Power Products

Ormco's elastomerics have long-been regarded for quality and reliability. Manufacturing our own affords us the ability to ensure they are made without natural latex and deliver consistent elasticity over the expected lifespan.

Molded "O"s Short Sticks	p. 138
Power Chain	p. 139
Tieback Modules	p. 140

Power Thread & Tube	p. 141
Separators	p. 141
Zoo Pack Elastics	p. 142

12

MOLDED "O"s SHORT STICKS

Short Sticks accommodate single-patient use.

- Size .120" available in 24 vibrant colors
- Coordinates with Colored Power Chain
- Flat cross section for improved tie wing fit
- Package of 1,000 (100 trees/10 per tree)



Purple	640-1240
Orange	640-1241
Blue	640-1242
• Pink	640-1243
Black	640-1244
• Red	640-1245
Neon Green	640-1246
Yellow	640-1247
○ White	640-1248
Tooth	640-1249
Teal	640-1250
Rose	640-1251
Violet	640-1252
Emerald Green	640-1255
Maroon	640-1256
Gold	640-1257
Silver	640-1258
Jade Green	640-1259
Ruby Red	640-1260
Cobalt Blue	640-1261
Navy	640-1262
Smoke	640-1263
Clear	640-1264
Gray	640-1265
Regular Sampler Pack	640-1270
Metallica Sampler Pack	640-1271

Color Guide	070-0442

page

138

ELASTICS & POWER PRODUCTS

POWER CHAIN

ORIGINAL POWER CHAIN

Power Chain I and II are easy-to-use continuous chains of modules for ligation, consolidation and anterior retraction.

- Roll of 15 ft
- Open and wide spacing



COLORED POWER CHAIN

Colored Power Chain features a unique urethane formulation that provides constant application of light forces.

- 19 vibrant colors
- Coordinate with Short Sticks colors

- Open and closed spacing
- Roll of 13.1ft

COLOR	Open	Closed
Pink	639-0030	639-0040
Purple	639-0031	639-0041
Black	639-0032	639-0042
Green	639-0033	639-0043
Red	639-0034	639-0044
Blue	639-0035	639-0045
Orange	639-0036	639-0046
Yellow	639-0037	639-0047
O White	639-0038	639-0048
Teal	639-0050	639-0060
Rose	639-0051	639-0061
Violet	639-0052	639-0062
Emerald Green	639-0053	639-0063
Silver	639-0054	639-0064
Maroon	639-0055	639-0065
Gold	639-0056	639-0066
Jade Green	639-0057	639-0067
Ruby Red	639-0058	639-0068
Cobalt Blue	639-0059	639-0069

ORIGINAL POWER CHAIN

Power Chain I and II are easy-to-use continuous chains of modules for ligation, consolidation and anterior retraction.

- Open and wide spacing
- Roll of 15 ft.

		Grey
Power Chain I (wide space)	639-0012	639-0010
Power Chain II (open space)	639-0013	639-0011

GENERATION II POWER CHAIN

This advanced elastomeric provides a more uniform continuous force over a longer period of time.

- Closed, open, and wide spacing
- Roll of 13.1 ft

COLOR	Clear	Grey
Generation II (closed space)	639-0002	639-0001
Generation II (open space)	639-0004	639-0003
Generation II (wide space)	639-0019	639-0018

pago

2

3

12

ELASTICS & POWER PRODUCTS

TIEBACK MODULES


DAMON TIEBACK MODULES

Designed exclusively for the Damon System, the Damon Tieback Modules are manufactured with the same fatigue resistant material as Ormco's popular Generation II Chain.

- Optimized force-memory and elongation properties provide uniform forces throughout treatment
- Tear-resistant
- Available in two sizes
- Availabe in two colors (gray and clear) to complement all Damon bracket systems



LENGTH (40/pk)		
6.1 mm	637-0012	637-0011
8.6 mm	637-0022	637-0021



page

POWER THREAD & TUBE



POWER THREAD

- Consistent, reliable performance
- Ideal for rotation, corrections and cuspid retractions

SIZE			Grey
.025"	25 ft	640-1026	640-1025
.030"	25 ft	640-1031	640-1030
.025"	50 ft	640-2026	640-2025
.030"	50 ft	640-2031	640-2030

POWER TUBE

Hollow channel allows for secure knotting

			Grey
.025"	25 ft	640-4026	640-4025
.030"	25 ft	640-4031	640-4030
.025"	50 ft	640-6026	640-6025
.030"	50 ft	640-6031	640-6030

SEPARATORS

- Radiopaque
- Provide continuous forces
- Effective in both anterior and posterior sections
- Highly visible blue color

Pack of 1,000	640-0080
---------------	----------



page

3

12

13

ELASTICS & POWER PRODUCTS

ZOO PACK ELASTICS

Shaded sizes are available in Ormco Color Packs

Chipmunk	636-0113	Bear	636-0122
Rabbit	636-0114	Impala	636-0125
Fox	636-0115	Ram	636-0126
Penguin	636-0116	Moose	636-0127
Monkey	636-0117	Buffalo	636-0128

- High-quality surgical latex
- Consistent force pull
- Force ratings based on elastic being extended three times listed diameter
- Available in 10 sizes of assorted Color Packs (pink, orange, green and purple)
- Zoo Packs contain 50 bags of 100

INTRAORAL ELASTICS EXTRAORAL ELASTIC							
strength	light	medium	med / heavy	heavy	extra heavy	light	heavy
SIZE	2oz — 60g	3oz — 85g	3.5oz — 100g	4.5oz — 130g	6 oz — 170 g	8 oz — 230 g	14 oz — 400 g
1/8"	0		0				
3.18 mm	Hummingbird 630-0010		Chipmunk 630-0030				
3/16"				\bigcirc		\bigcirc	
4.76 mm	Quail 630-0011	Otter 630-0020	Rabbit 630-0031	Kangaroo 630-0040	Impala 630-0050	Cougar 635-0058	
1/4"						\bigcirc	
6.35 mm	Owl 630-0012	Seal 630-0021	Fox 630-0032	Bear 630-0041	Ram 630-0051	Leopard 635-0059	
5/16"							
7.94 mm	Parrot 630-0013	Dolphin 630-0022	Penguin 630-0033	Zebra 630-0042	Moose 630-0052	Panther 635-0060	Walrus 635-0065
3/8" 9.35 mm	Road Runner 630-0014	Turtle 630-0023	Monkey 630-0034	Camel 630-0043	Buffalo 630-0053	Tiger 635-0061	Elephant 630-0066
1/2" 12.7 mm	Peacock 630-0015		Donkey 630-0035			Lion 635-0062	Whale 630-0067
5/8" 15.9 mm	Eagle 630-0016		Llama 630-0036				
3/4" 19.1 mm	Ostrich 630-0017		Giraffe 630-0037				

page

142

ELASTICS & POWER PRODUCTS

Animal Zoo Packs	Master Pouches of 50 Zoo Packs	Color Packs of 40 Zoo Packs
LIGHT - 2 OZ		
Hummingbird	630-0010	
Quail	630-0011	
Owl	630-0012	
Parrot	630-0013	
Road Runner	630-0014	
Peacock	630-0015	
Eagle	630-0016	
Ostrich	630-0017	

MEDIUM - 3 OZ		
Otter	630-0020	
Seal	630-0021	
Dolphin	630-0022	
Turtle	630-0023	

MEDIUM HEAVY - 3.5 OZ		
Chipmunk	630-0030	636-0013
Rabbit	630-0031	636-0014
Fox	630-0032	636-0015
Penguin	630-0033	636-0016
Monkey	630-0034	636-0017
Donkey	630-0035	
Llama	630-0036	
Giraffe	630-0037	

Animal Zoo Packs	Pouches of 15 Zoo Packs	Master Pouches of 50 Zoo Packs	Color Packs of 40 Zoo Packs
HEAVY - 4.5 OZ			
Kangaroo		630-0040	
Bear		630-0041	636-0122
Zebra		630-0042	
Camel		630-0043	
EXTRA HEAVY - 6	OZ		
Impala		630-0050	636-0125
Ram		630-0051	636-0126
Moose		630-0052	636-0127
Buffalo		630-0053	636-0128
LIGHT - 8 OZ HEA	DGEAR		
Cougar	635-0058	634-0000	
Leopard	635-0059	634-0001	
Panther	635-0060	634-0002	
Tiger	635-0061	634-0003	
Lion	635-0062	634-0004	
HEAVY - 14 OZ HE	ADGEAR		
Walrus	635-0065	634-0012	
Elephant	635-0066		
Whale	635-0067	634-0014	



ZOO PACK DISPENSER

- Convenient, clear plexi rack
- Holds 6 Zoo Pack boxes
- Easily mounts on wall or sits on counter top (Zoo Packs not included)

Dispenser (Zoo Packs not included)

630-0000

page

3

11

12

13

page **144**



9 Intraoral / Noncompliance

AdvanSync 2	p. 146
VectorTAS Temporary Anchorage System	p. 148
Bite Turbos	p. 150
Wick Flat Bow Retainer & Wick Lip Bumper	p. 151
Orthos Lip Bumper	p. 152
Q.C.M. Retainer & Quick Nance	p. 153
Preformed TMA Pendulum Springs & Coil Springs	p. 154

	7/1/
Pletcher Springs & Tie Hooks	p. 157
Power Pins & Ligature Wires	p. 158
Arch Hooks, Stops, Spacers	p. 159
Lingual Retainers	p. 161
Precision Lingual Hinge Cap	p. 162
Lingual Attachments	p. 163
Sheaths	p. 165

ADVANSYNC™ 2



AdvanSync 2 helps eliminate the need for patient compliance and features a compact design for patient comfort. It offers ideal range of movement for patients in either mixed or permanent dentition.

CLASS II TREATMENT IN CLASS I TIME

- Ability to place simultaneously with initial bonding, synchronizing Class II treatment with therapy may reduce total treatment times
- Provides constant activation
- Improves jaw position immediately



ENGINEERED FOR EFFICIENT CORRECTION

- Electro-polished rods with radiused corners and electro-polished internal sleeves for smooth operation
- Reinforced Spiralock™ threading for improved screw engagement
- Hygienic open-ended cap is designed to help prevent food/debris build-up
- Upper and lower dual hole casing to enable customized activation for treatment versatility
- Large lumens with radiused internal edges designed for more freedom of lateral movement resulting in smoother opening and closing of the mechanism

AOA's expert lab technicians fully customize AdvanSync 2 appliances to each doctor's specific preferences and needs. To place your custom product order, visit aoalab.com or call 800-262-5221.





AdvanSync's arms are a fraction of the size of those in traditional Herbst**appliances, and is designed to sit further back in the mouth for greater patient comfort and reduced visibility.

page

146

^{*} Herbst is a registered trademark of Dentaurum Inc.

AdvanSync 2 (10 Pa	tient Kit)		600-4200
Rods/Telescopes	20	2mm Spacers	80
Screws	40	Extenders	20
Upper Crowns	20	Large Wrench	1
Lower Crowns	20	Small Wrench	5
1mm Spacers	40		



REORDER COMPONENTS

Telescoping Rods – Left	600-4240
Telescoping Rods - Right	600-4241
Screws	600-4270

UPPER FIRST MOLAR CROWNS	
UL-Size 4	600-4204
UL-Size 5	600-4205
UL-Size 6	600-4206
UL-Size 7	600-4207
UR-Size 4	600-4214
UR-Size 5	600-4215
UR-Size 6	600-4216
UR-Size 7	600-4217

LOWER FIRST MOLAR CROWNS	
LL-Size 4	600-4224
LL-Size 5	600-4225
LL-Size 6	600-4226
LL-Size 7	600-4227
LR-Size 4	600-4234
LR-Size 5	600-4235
LR-Size 6	600-4236
LR-Size 7	600-4237

1 mm Spacers	600-4271
2 mm Spacers	600-4272
4 mm Spacers	600-4273
Extenders	600-4278
Hex Key .050 (for screws)	600-4290
Hex Key .094 (for extenders)	600-4291
Instructions	070-5672

page

2

3

12

VECTORTAS™

VectorTAS is a coordinated system of miniscrews, attachments and instruments designed to facilitate a wide range of orthodontic movements using simple mechanics.

- Reduce anchorage demand for more control
- Alternative to headgear

VECTORTAS KIT

Reduce need for patient compliance

Increase patient satisfaction

The VectorTAS kit, including the patented VectorTAS Atlas, includes everything you need to treat approximately 10 cases*. Each kit includes:

- Miniscrew assortment
- Driver and tips
- Spring assortment
- Initiators
- Tissue punches

- Typodont
- Technique guide
- Crimpable posts
- Protocol guide
 - * Results may vary.



VectorTAS is a complete system that combines userfriendly protocols, products, packaging and mechanics to simplify treatment.

- Simple color-coded atlas guides proper miniscrew selection
- Complete kit for one-stop shopping



6mm	Facial Surface – Maxillary/mandibular alveolar ridge (mesial to cuspid), mandibular symphysis
8mm	Facial & Lingual Surfaces — Maxillary/mandibu- lar alveolar ridge (mesial to second molar)
10mm	Retromolar Area
12mm	Infrazygomatic Crest



VectorTAS Kit (10 - patient)	601-0010
screws	
VectorTAS 6mm Mini-Screw (6/pk)	601-0020
VectorTAS 8mm Mini-Screw (6/pk)	601-0021
VectorTAS 10mm Mini-Screw (6/pk)	601-0022
VectorTAS 12mm Mini-Screw (6/pk)	601-0023

SCREWS	
VectorTAS Single Delta 10mm 50g — Spring w/ Swivel (6/pk)	601-0030
VectorTAS Single Delta 10mm 150g — Spring w/ Swivel (6/pk)	601-0031
VectorTAS Single Delta 10mm 250g — Spring w/ Swivel (6/pk)	601-0032
VectorTAS Single Delta 5mm 50g — Spring w/ Swivel (6/pk)	601-0033
VectorTAS Single Delta 5mm 150g — Spring w/ Swivel (6/pk)	601-0034
VectorTAS Single Delta 5mm 250g — Spring w/ Swivel (6/pk)	601-0035
VectorTAS Double Delta 5mm 150g — Spring w/ Swivel (6/pk)	601-0036
VectorTAS Double Delta 10mm 150g — Spring w/ Swivel (6/pk)	601-0037
VectorTAS Double Delta 5mm 250g — Spring w/ Swivel (6/pk)	601-0039
VectorTAS Double Delta 5mm 250g — Spring w/ Swivel (6/pk)	601-0038
VectorTAS Crimpable Post (6/pk)	601-0040

INSTRUMENTS	
SyriJet Refill Water Vials (50/pk)	601-0015
VectorTAS Modular Driver w/tips	601-0007
VectorTAS Driver Tip 40mm (2/pk)	601-0011
VectorTAS Driver Tip 22mm (2/pk)	601-0012
VectorTAS Modular Driver Tip (2/pk)	601-0013
VectorTAS Tissue Punch (6/pk)	601-0003
VectorTAS Initiator (2/pk)	601-0002

3

7

11

12

BITE TURBOS


- Bite Turbos can be placed on the lingual of upper or lower anteriors. One to four may be placed
- Occlusal table is horizontal
- Easy removal with the ETM Lingual Debonding Plier (Part No. 800-0431)

Bite Turbos (minimum order of 10)	350-0000



WICK[™] **FLAT BOW RETAINER**

- Preformed to minimize the need for adjustment.
- Flattened lingual surface allows for maximum tooth contact.



WICK™ FLAT BOW RETAINER	
Size 1 45 mm (10/pk)	204-0201
Size 2 46 mm (10/pk)	204-0202
Size 3 47 mm (10/pk)	204-0203

150

WICK™ LIP BUMPERS

- Hard plastic (polypropylene) bumper design provides surface area to transfer pressure from the lip to
 the molars, while helps prevent the lips and cheeks from applying pressure to the teeth. In addition, it
 is designed with anatomical contours to reduce bulk on the incisal and lingual portions of the anterior
 region, creating a more efficient and comfortable appliance
- Gingiva-colored plastic results in an appliance that is less noticeable
- Bayonet bends are designed to function as built-in stops while offering the clinician an easy means of adjustment
- Flexible wire is designed for patient comfort when used in buccal uprighting of molars
- Anatomical design is compatible with the popular Vari-Simplex Discipline arch form
- Graduated sizes and idealized arch form



WICK LIP BUMPER	
Size 1 (74mm)	293-0151
Size 2 (85mm)	293-0152
Size 3 (94mm)	293-0153



Size 1 (74mm)	293-0161
Size 2 (85mm)	293-0162
Size 3 (94mm)	293-0163

12 2 3 2

3

12

13

SECTION 09

ORTHOS LIP BUMPER

- Developed with the Orthos arch form as a template
- Specially designed sizing guide that can be used to measure the distance from the midline to the mesial edge of the lip bumper tube
- Accentuated bayonet bend to provide a positive stop when inserted into the lip bumper tube
- Hook is mesial to the adjustment loop to make adjustment easier
- Translucent pink color

Size 1	293-0171
Size 2	293-0172
Size 3	293-0173
Size 4	293-0174
Size 5	293-0175

Lip Bumper Sizing Guides (10/pk)

760-0044



SIZING CHART

39 mm or less	Size 1
39 mm – 43 mm	Size 2
43 mm – 46 mm	Size 3
46 mm – 48 mm	Size 4
48 mm or more	Size 5

Q.C.M. RETAINER

When your patients' braces come off, the only thing they want to see is their beautiful smile. The Q.C.M Retainer allows the clinician to offer an aesthetic version of the traditional bow retainer. It is easy to form and deliver, requires no special tools, and will allow you to fulfill your patients' aesthetic needs through retention. The Q.C.M. Retainer comes in three sizes in looped and non-looped configurations.

DESCRIPTION	
42mm (5/pk)	204-1042
42mm with Loops (5/pk)	204-1142
48mm (5/pk)	204-1048
48 mm with Loops (5/pk)	204-1148
54mm (5/pk)	204-1054
54mm with Loops (5/pk)	204-1154





QUICK NANCE

The Quick Nance is a complement to molar distalizing techniques, without the need for an independent laboratory procedure.

10/pk			PART #
Size 1	22mm	26mm	225-0001
Size 2	30mm	33mm	225-0002
Size 3	38mm	40mm	225-0003



page

INTRAORAL / NONCOMPLIANCE

SECTION 09

12

13

PREFORMED TMA™ PENDULUM SPRINGS



The Hilgers Pendulum Appliance can be fabricated with Preformed TMA Pendulum Springs. The .032 TMA is formed into a V-type spring that is angled so the spring arm curves up to the mesial side of the first molar sheath. The helical loop is preformed so the anchorage arm turns up parallel to the midline of the palate.


PREFORMED TMA PENDULUM SPRINGS	
Intro Kit (5 lefts/5 rights)	225-0034
Lab Pack (10 lefts)	225-0035
Lab Pack (10 rights)	225-0036

COIL SPRINGS

NI-TI SPRINGS: OPEN-COIL (COMPRESSION)

Cuspid Retraction — The open-coil span is placed between the upper centrals and cuspids. A crimpable stop can be used for cuspid retraction.

Distalizing Molars/Anterior Unraveling — The compression spring is placed mesial to the first molar and a crimpable stop is set to activate the spring.



7" LENGTHS	COIL I.D.	PART #
Light (3/tube)	.010 x .030	221-5510
Medium (3/tube)	.012 x .030	221-5512
Heavy (3/tube)	.014 x .036	221-5514

NI-TI SPRINGS: CLOSED-COIL (EXTENSION)

Cuspid Retraction — Eyelets are hooked on a free-sliding crimp hook placed mesial to the cuspid or on a Hemi-Hook of the cuspid bracket. If desired, a crimpable stop can be placed on the archwire to control the amount of retraction.

Distalizing Molars/Anterior Unraveling — Crimpable sliding hook used as tie-back is placed distal to the lateral incisor. Eyelets are hooked onto the crimp hook and first molar buccal tube hook to activate retraction.



Box of 10 springs with eyelets

LENGTH			PART #
9 mm	Light	.010 x .030	222-5610
12 mm	Medium	.010 x .030	222-5612
9 mm	Heavy	.010 x .030	222-5620

TMA COIL SPRINGS



TUBE OF THREE 7 1/2" LENGTHS	OPEN COIL I.D.	PART #
Light	.009 x .060	221-0901
Medium	.010 x .060	221-1001
Heavy	.0115 x .060	221-1150
TURE OF THREE		

		PART #
Light	.009 x .060	222-0901
Medium	.010 x .060	222-1001

CHROME ALLOY COIL SPRINGS

High-spring properties are ideally suited for orthodontic use. An .030" coil I.D., in two-foot length, packaged in a convenient plastic dispenser.



.008 x .030	222-0830
.009 x .030	222-0930
.010 x .030	222-1030

OPEN COIL SPRINGS	PART #
.008 x .030	221-0830
.009 x .030	221-0930
.010 x .030	221-1030



page

2

3

8

12

13

ALIGN™ NICKEL-TITANIUM COIL SPRINGS

Nickel-titanium springs deliver lower force levels which can help minimize discomfort.



hh

OPEN COIL SPRINGS (COMPRESSION)	WIRE DIAMETER	COIL DIAMETER	PART #
7" Light Force (3/pk)	.010	.030	704-6047
7" Medium Force (3/pk)	.012	.030	704-6049
15" Light Force (spool)	.010	.030	704-6052
15" Medium Force (spool)	.011	.030	704-6054
15" Medium Force (spool)	.012	.030	704-6055
Open-Wound Coil	.010	.030	704-6024



CLOSED COIL SPRINGS (EXTENSION)			PART #
6 mm Light Force (10/pk)	.010	.030	704-6037
9 mm Light Force (10/pk)	.010	.030	704-6036
12 mm Light Force (10/pk)	.010	.030	704-6040
15 mm Light Force (10/pk)	.010	.030	704-6042
6 mm Medium Force (10/pk)	.011	.030	704-6065
9 mm Medium Force (10/pk)	.011	.030	704-6066
12 mm Medium Force (10/pk)	.011	.030	704-6062
15 mm Medium Force (10/pk)	.011	.030	704-6063
9 mm Heavy Force (10/pk)	.012	.030	704-6039
12 mm Heavy Force (10/pk)	.012	.030	704-6041
15 mm Heavy Force (10/pk)	.012	.030	704-6043

PLETCHER SPRINGS

Used during retraction stage of treatment for closing space by providing a positive, constant tension. Close-wound spring features coil loop at distal end, 90° to helix. Mesial end has an extended straight length from helix.

50/pk	
.009 x .030	704-6021
.011 x .030	704-6022



TIE HOOKS

KOBOYASHI READY-TO-USE AUXILIARY TIE HOOKS

Quickly tied in place in the same manner as a standard ligature wire. Made from easily adaptable .012, .014 or .016 ligature wire. Wires are spot-welded together to form a hook; a straight hook can be formed for up or down usage with looped end for patient comfort.

100/pk	
.012	271-0012
.014	271-0014
.016	271-0016



page

12

POWER PINS

Power Pins are ideal for engaging any type of elastomerics. They are designed to be used with either the right or left. Power Pins are used in place of Kobayashi Ties or Bracket Hooks.





LIGATURE WIRES

PREFORMED LIGATURE WIRES

Ormco's Preformed Ligature Wires are made of diamond- drawn chrome-alloy stainless steel and cut to ample length to fit all standard ligature-tying pliers. Consistent, preformed shape ties with minimum effort.

Crimpable sliding hook used as tie-back is placed distal to the lateral incisor. Eyelets are attached onto the crimp hook and first molar buccal tube hook to activate retraction.

1,000/pk (3 TUBES)	PART #
.009	270-0009
.010	270-0010
.011	270-0011
.012	270-0012



TEFLON™-COATED LIGATURE WIRES

Ormco's Teflon-coated Ligature Wires provide the strength and security of steel ligatures, yet maintain the aesthetic appeal needed for use with clear brackets. The core wire is .008" stainless steel. The outer diameter, following coating, is .012".

272-0012	100/pk
2/2-0012	100/рк

*Teflon is a registered trademark of DuPont

page

158

SECTION 09

MINI-TWISTED KOBAYASHI LIGATURES

Ormco's Mini-Twisted Ligatures and Kobayashi Hooks allow for easy archwire ligation. The unique design fits easily over any bracket.

Teflon-coated Kobayashi Hooks provide the strength and security of steel ligatures, yet maintain the aesthetic appeal needed for use with clear brackets.



.010	270-0001
KOBAYASHI HOOKS (100/pk)	PART #
.012	271-0000
.014	271-0001

TOOTH-COLORED KOBAYASHI HOOKS (100/pk)	
.016	271-0006

ARCH HOOKS, STOPS & SPACERS

CRIMPABLE BALL HOOK

When extra retraction is needed on anteriors or the brackets are without attachments and you need a ball hook option. A Crimpable Ball Hook can be placed mesial to the cuspid anywhere on the arch without having to remove or replace the archwire. Just position the hook, then crimp in both the occluso-gingival and mesio-distal directions. The hook stays snug on any size archwire, and its smooth ball and corrosion-resistant stainless steel finish are designed for patient comfort. Use it in place of Kobayashi Hooks or pre-posted archwires.



Crimpable Ball Hook (50/pk) 704-9000

page

SECTION 09

2

3

CRIMPABLE EDGEWISE ARCH HOOKS AND STOP

Crimpable stops or spacers are made of heavy-wall, soft-temper tubing. May be used for sliding spacers or crimped around the archwire for non-sliding hook or stop.



HOOK - 2MM (minimum order of 10)	PART #
.018 x .025	663-0218
.022 x .028	663-0222
STOP OR SPACER - 2MM (minimum order of 10)	PART #
.018 x .025	624-1825
.022 x .028	624-2228
RECTANGULAR TUBE	PART #
Criss-Cross .022 x .028 (10/pk)	199-0895

WELDABLE ARCH STOP OR SPACER

This weldable stop or spacer is made of thin-wall, mediumhard temper tubing. May be used as a sliding spacer or welded to the archwire for a stop.



STOP OR SPACER - 1MM	
. 052 (50/pk)	622-0151

CRIMPABLE ARCH HOOK AND STOPS OR SPACERS (ROUND)

Crimpable .015.

.030 ID x .041 OD



HOOK - 2MM (minimum order of 10)	
.022	661-0022
STOP OR SPACER - 2MM (minimum order of 10)	PART #
.019 ID x .030 OD	623-0262

623-0263

LINGUAL RETAINERS

BONDABLE LINGUAL RETAINER

Fabricated in an arch form designed for minimal adaptation, this retainer may be placed prior to appliance removal while the case is bonded or after bond removal. A measuring template is provided to assist in selecting the proper size.

Seven sizes of 3×3 retainers provide the necessary range for fitting of the retainer to the patient. The retainer may be fitted to a model or in some cases directly to the patient.



Size 0	204-0010	Size 4	204-0014
Size 1	204-0011	Size 5	204-0015
Size 2	204-0012	Size 6	204-0016
Size 3	204-0013		

ADJUSTABLE LINGUAL RETAINER

Can be fabricated to fit any size arch. The adjustable pad with sliding solder ring allows effortless placement and soldering to any length required.



Adjustable Lingual Retainer 3 x 3	204-0000
--------------------------------------	----------

2

3

8

12

13

DEAD SOFT RESPOND™ WIRE

Ideal for fixed lower lingual retainers.

	PART #
.0175	264-1170
.0195	264-1190

PRECISION™ LINGUAL HINGE CAP



The Precision Lingual Hinge Cap is designed to minimize the difficulty of lingual wire insertion and removal. A secure lock over the wire is achieved without the double-back bend required in many applications with traditional sheaths.

The Precision Lingual Hinge Cap is designed to accommodate up to .032 x .032 (square) and .032 (round) wires. Designed with built-in torque, in both uppers and lowers, makes it an equally appropriate choice for both passive and active lingual arch applications.

TUBE OF THREE 7" LENGTHS	TORQUE	PART #
Upper First Molar (Left/Right)	+12°	134-0005
Lower First Molar (Left/Right)	-6°	134-0015



LINGUAL HINGE CAP OPENING TOOL

The Lingual Hinge Cap Opening Tool is to be used with the hinge cap molar attachments. It is designed to exert the adequate leveraged force to open the Precision Lingual Hinge Cap.

802-1001

*Also used for opening Alias Lingual Brackets (see Section 1)

LINGUAL ATTACHMENTS

EASY-THREADING EYELETS

Designed for patient comfort. Packaged in convenient strip form. Minimum order of 100 loose or 10 direct bond pads.



Flat – Loose or Prewelded	612-0001
Flat - Direct Bond Pad	300-0091
Curved - Direct Bond Pad	300-0090

LINGUAL BUTTONS

Integral one-piece construction with a curved design and rounded contours designed for patient comfort. Minimum order of 10.



Flat – Loose or Prewelded	610-0001
Curved – Loose or Prewelded	610-0002
Molar – Loose or Prewelded	610-0003
Flat - Direct Bond Pad	300-0097
Curved - Direct Bond Pad	300-0096
Plastic Button - Loose	610-0010

CONTOURED LINGUAL SEATING LUGS

Cuspid and bicuspid lugs are contoured for easy welding. Minimum order of 100.



Anterior	615-0101
Cuspid & Bicuspid	615-0201

2

3

12

13

MOLAR SEATING LUGS

Designed for molars and patient comfort. Two lugs per band. Minimum order of 100.



LINGUAL BALL HOOK

Unique bayonet offset with precision ball on end. Available prewelded to the band of your choice. Specify mesial or distal placement.



10/pk 613-0015

page

AUXILIARY HOOK (FOR ELASTICS)

Provided with handle for easy welding and rounded corners for patient comfort. Minimum order of 10.



646-0001

FLAT WIRE BALL HOOK

A buccal or lingual elastic hook. Minimum order of 10.



242-0100

VERSATILE PRECISION CLEATS

Precision quality assures uniform size, shape and wing length. Versatile design provides for use of either one or both wings. May be flattened against tooth for patient comfort when not in use.

Molar cleat is larger and thicker for more weld security. Minimum order of 100 loose or 10 direct bond pads.





6.9 mm Molar – Loose or Prewelded	613-0010
5 mm Bicuspid – Loose or Prewelded	613-0012
5 mm Bicuspid - Direct Bond Pads	300-0092

ELASTILUGS

Elastilugs combine a lingual hook with a seating lug. For use on anteriors, cuspids, bicuspids and molars. The long oval lingual hook helps prevent elastics from slipping off and the base is contoured for easy welding. Minimum order of 100 loose or 10 direct bond pads.





Curved – Loose or Prewelded	614-0001
Flat – Loose or Prewelded	614-0022
Curved - Direct Bond Pads	300-0094

BALL RETAINER CLASPS

Tempered Stainless Steel Alloy Wire with an integral solid ball at one end, double the diameter of the wire. Ball Retainer Clasps can help resolve contouring or retention difficulties in retainers.



10/pk	
.028 Wire with .7 mm Ball	242-0028
.032 Wire with .8 mm Ball	242-0032

LINGUAL BUTTONS

The direct bond button has a low profile and may be bonded to either lingual or buccal tooth surfaces. The specially designed foil mesh ensures bonding reliability and the small design helps enable bonding on partially erupted teeth.





FLAT (FOR UPPER AND LOWER CUSPIDS AND LOWER 2ND BICUSPIDS)	
Direct Bond Foil Mesh (25/pk)	704-4015
CURVED (FOR UPPER 1 ST AND 2 ND BICUSPIDS, LOWER 1 ST BICUSPID AND ALL MOLARS)	PART #
Direct Bond Foil Mesh (25/pk)	704-4016
Loose Weldable (100/pk)	704-4026

LINGUAL CLEATS



SMALL (FOR CUSPIDS AND BICUSPIDS)	
Direct Bond Foil Mesh (25/pk)	704-4014

SHEATHS

MESIAL OFFSET SHEATHS

Ormco's Mesial Offset Sheath was specifically designed for patient comfort and ease of use. The 6° mesial offset assists in insertion and removal of transpalatal bars.



10/PK	
.036 Right, 6° Mesial Offset UR/LL	678-3672
.036 Left, 6° Mesial Offset UL/LR	677-3672

HORIZONTAL LINGUAL SHEATHS

With window and locking indent. Locking indent stabilizes archwire position and holds the wire firmly in place.

Minimum order of 10.





FOR DOUBLED WIRE	
.030 Round	672-3060
.036 Round	672-3672
AVAILABLE WITH MESIA DISTAL HOOK	

AVAILABLE WITH MESIO-DISTAL HOOK (FOR DOUBLED WIRE)	
.036 Round UL/LR	673-3672
.036 Round UR/LL	674-3672

page

12

13

BURSTONE PRECISION LINGUAL BRACKET

Minimum order of 10.



Upper +12° torque	134-0001
Lower -6° torque	134-0010

SHEATH INSERT

Designed to reduce irritation when lingual arch is not in use.



40/PK	
Radiopaque	672-3000

LINGUAL SHEATHS

Minimum order of 10.





WITH SHORT 2.2 MM BALL HOOK	PART #
.036 Sheath UL/LR, Disto-gingival	676-3671
.036 Sheath UR/LL, Disto-gingival	675-3671
.036 Sheath UL/LR, Mesio-gingival	676-3673
.036 Sheath UR/LL, Mesio-gingival	675-3673

	PART #
.036 Round UL/LR, Disto-gingival	676-3672
.036 Round UR/LL, Disto-gingival	675-3672

SHEATH WITH WINDOW

One-piece cast lingual sheaths have a short base mesio-distally for adaptation to either first or second molar bands. Low profile, rounded contours for patient comfort; integral, cast and maleable hook. Fits both lefts or rights.



25/PK	
.036 with Hooks	704-4012

VERTICAL LINGUAL SHEATHS

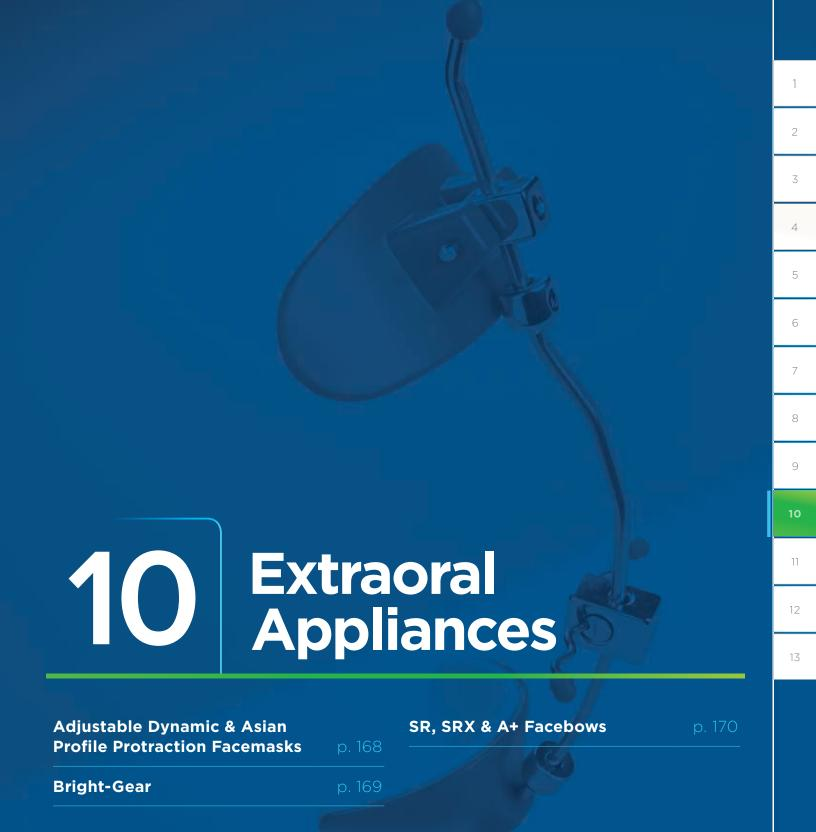
Use with all lingual attachments that have vertical insertion tabs. Designed for patient comfort, this one-piece cast sheath adapts easily to either first or second molar bands. Fits both lefts and rights.



25/PK	PART #
.036	704-4001

page

166



EXTRAORAL APPLIANCES

AD PROTRACTION FACEMASK

Developed by Dr. Fernando Morales, the AD (Adjustable Dynamic) Protraction Facemask is designed with patient compliance in mind. The AD Protraction Facemask provides dynamic movement in the forehead rest while allowing the chin cup to slide vertically along the main frame. This means ease of movement while sleeping, talking, or anytime the jaw is moving.

Move the skeletal Class III maxilla forward while stabilizing or retracting the mandible can also be used to close and correct negative overjet. Ormco's Whale or Walrus elastics are recommended with the AD Facemask.

- Easily adjusted
- Comfortably worn
- Replaceable pads



AD PROTRACTION FACEMASK

Blue Facemask	716-0001
Lavender Facemask	716-0002
Chin and forehead - Replacement Pads (3/pk)	716-0003
Нех Кеу	716-0004

ASIAN PROFILE PROTRACTION FACEMASK

Blue Facemask	716-0011
Lavender Facemask	716-0012
Replacement Pads (3/pk)	716-0005
Hex Key	716-0004

BRIGHT-GEAR

BREAK-AWAY RELEASE MODULES

10/pk	Part #
Medium (white)	715-1020
Heavy (gray)	715-1021
C-Type - Medium (white)	715-2020
C-Type - Heavy (grey)	715-2021

CERVICAL NECK PADS

10/pk			
Demin	715-1001	Blue	715-1004
Pink	715-1002	Green	715-1005
Yellow	715-1003	Black	715-1006

5 cervical neck pads in blue, black, denim, green, and pink	715-1009
Complete Cervical Headgear Kit	715-1000
Denim Pad	
Medium Force Release Modules (2/pk)	

HIGH-PULL STRAPS

Black	715-1011
Pink	715-1012
Yellow	715-1013
Complete High-Pull Headgear Kit	715-1010
Black Strap	
Medium Force Release Modules (2/pk)	

COLORED FACEBOW (.45 dimension only) 200-0323 200-0423 200-0523 200-0623 200-0723 Size 3 Omega Loops Size 4 Omega Loops 200-0324 200-0424 200-0524 200-0624 200-0724 Plain 200-0328 200-0428 200-0528 200-0628 200-0728 Large 200-0543 Size 3 Omega Loops 200-0343 200-0443 200-0643 200-0743 Size 4 Omega Loops 200-0344 200-0444 200-0544 200-0644 200-0744

page

2

3

7

9

11

12

A+ FACEBOW

inner bow	outer bow	.045
STANDARD STYLE	Tatel Ben	10.10
Long	Regular	617-1002
Medium	Regular	617-1004
Medium-Short	Regular	617-1003
Short	Regular	617-1001
Medium	Short	617-1013
Medium-Short	Short	617-1012
Short	Short	617-1015
Medium	Super-Short	617-1008
Medium-Short	Super-Short	617-1010
Short	Super-Short	617-1009
Straight-Universal	Regular	617-1006
Straight-Universal	Short	617-1000
Straight-Universal	Super-Short	617-1011



SRX FACEBOW

- Expanded outer bow
- Stainless steel
- Tubing reinforced outer bow

_		
inner arch	style	.045
SHORT OUTER BOW	WITH HORIZONTAL HOOK	
Size 3	Omega Loops	200-1223
Size 4	Omega Loops	200-1224
Large	Plain	200-1228
MINI-SHORT OUTER	BOW WITH HORIZONTAL	HOOKS
Size 3	Omega Loops	200-1243
Size 4	Omega Loops	200-1244




page

170

EXTRAORAL APPLIANCES

SR FACEBOW

inner arch	stylo	.045	.051
	style SOW WITH HORIZONTAL HOO		.051
Size 1	Omega Loops	200-0201	
Size 2	Omega Loops	200-0202	
Size 3	Omega Loops	200-0203	
Size 4	Omega Loops	200-0204	
Size 5	Omega Loops	200-0205	
Large	Plain	200-0208	200-0218
SHORT OUTER	BOW WITH HORIZONTAL HO	OKS	
Size 1	Omega Loops	200-0221	
Size 2	Omega Loops	200-0222	200-0232
Size 3	Omega Loops	200-0223	200-0233
Size 4	Omega Loops	200-0224	200-0234
Size 5	Omega Loops	200-0225	
Small	Plain	200-0227	
Large	Plain	200-0228	200-0238
MINI-SHORT O	JTER BOW WITH HORIZONTA	L HOOKS	
Size 1	Omega Loops	200-0241	
Size 2	Omega Loops	200-0242	200-0252
Size 3	Omega Loops	200-0243	200-0253
Size 4	Omega Loops	200-0244	200-0254
Size 5	Omega Loops	200-0245	200-0255
SUPER-SHORT	OUTER BOW WITH HORIZON	TAL HOOKS	
Size 2	Omega Loops	200-0262	
Size 3	Omega Loops	200-0263	
Size 4	Omega Loops	200-0264	
Size 5	Omega Loops	200-0265	
Small	Plain	200-0267	
Large	Plain	200-0268	



12

172

SUPPLIES



Basis Alginate	p. 174
Bright Trays and Bracket Organizers	p. 175
SportsGuard, Toothbrushes	p. 176
SmoothEase, Straight Electrode, Ball Electrode, Cross-Elastic Electrode, Notched Electrode	p. 177

Articulator and Supplies,	
Jtility Wax, Silver Solder	p. 178

Cephalometric Protractor/	
Tracing Template, Patient Hand	
Mirror, OptiView	p.

SUPPLIES

BASIS[™]

DUST-FREE ALGINATE IMPRESSION MATERIAL

Basis is an easy-to-mix, fast-set, dust-free alginate impression material that produces detailed impressions. Available in a fresh cinnamon flavor.



Basis Cinnamon Alginate (6lb Pack)	776-2101
6 – 1 lb foil bags	
1 water measuring vial	776-2107
1 powder measuring scoop	776-2106
1 canister	

Basis Unflavored Alginate (6lb Pack)	776-2103
6 – 1 lb foil bags	
1 water measuring vial	
1 powder measuring scoop	
1 canister	

Basis Cinnamon Alginate (25lb Pack)	776-2102
25 – 1 lb foil bags	
1 water measuring vial	
1 powder measuring scoop	
1 canister	

Basis Unflavored Alginate (6lb Pack)	776-2104
6 – 1 lb foil bags	
1 water measuring vial	
1 powder measuring scoop	
1 canister	

BRIGHT TRAYS

DISPOSABLE PLASTIC IMPRESSION TRAYS

- Designed specifically for single use
- Provide new unused trays for a qualityimpression every time
- Four sizes available
- Smooth contours
- Great alginate retention due to tray perforations and Rim Lock design
- No adhesives required
- Color coordinated by size for easy use

UPPER	
Size 10 - Purple (20/pk)	714-0041
Size 12 - Pink (20/pk)	714-0042
Size 14 - Blue (20/pk)	714-0043
Size 16 - Green (20/pk)	714-0044

LOWER	
Size 10 - Purple (20/pk)	714-0051
Size 12 - Pink (20/pk)	714-0052
Size 14 - Blue (20/pk)	714-0053
Size 16 - Green (20/pk)	714-0054

QUAD™ BOX

Ormco's QUAD Delivery System makes inventory management and case setup easy.

- Compact and portable for easy transportation from chair to chair
- Holds up to 50 cases of product
- Furnished with identification stickers to easily label box contents
- Product compatible with the Damon System, Accent Mini Buccal Tubes, SnapLink Tubes, SL Buccal Tubes, Titanium Tubes, ICE, STb and Damon 7



Quad Box

ORGANIZERS	
Band box with built in tray	070-0740
Quad Bracket Set up Tray (20/pk)	740-0297
Slide cap box	070-1009
Disposable Set up Tray (40/pk)	740-0076

SUPPLIES

070-0160

SECTION 11

ormco | your practice. our priority.

3

12

SPORTSGUARD

Protection With a Customizable Fit

Better Fit - SportsGuard's unique material achieves a fit as accurate as a dental impression, even when orthodontic appliances are in place. If a patient is receiving orthodontic treatment, SportsGuard can be refitted several times as tooth movement occurs.

Better Function - SportsGuard's dual-component design uniquely absorbs and dissipates blows to the mouth. Each SportsGuard is individually packaged.

Translucent "Ice Blue" (10 Pack)	710-0151
Solid Black (10 Pack)	710-0152



TOOTHBRUSHES

TRAVEL TOOTHBRUSHES

Designed for the orthodontic patient's use away from home. Ideally suited for carrying in pocket or purse. Bristle portion fits into handle, maintaining sanitary condition for continued use. Available in assorted colors - red, pink, blue, yellow and green..

50/pk	711-0009



176

SECTION 11

SUPPLIES

SMOOTHEASETM

SILICONE RELIEF STRIPS

A new alternative to conventional braces wax. SmoothEase Silicone Relief Strips are made from a silicone material that provides patient comfort and reduces soft-tissue irritation. Softer and smoother than wax, SmoothEase mechanically locks around brackets for long-lasting and comfortable wear. SmoothEase removes easily in one piece for less mess and to help reduce ingestion. Each patient pack contains three silicone relief strips, clear usage instructions and a small mirror for fast and easy application.



2

3

9

12

13

757-0010 40/pk

PATIENT WAX

757-0001 (Not Shown) Individually packaged.



- Stops and tiebacks
- Elastic hooks
- Combination of up and down hooks with headgear or Class II or Class III elastic hooks

100/pk	
.025 Brass Wire	758-0025
.028 Brass Wire	758-0028
.032 Brass Wire	758-0032

BALL ELECTRODE

- Lingual arches
- Reinforcing wires on models
- Attachment of auxiliaries
- Elastic hooks to bands
- Reinforcing lingual surface of anterior bands
- .032 brass wire

100/pk	
Small	758-0232
Medium	758-0233
Large	758-0234
Large	758-0234

CROSS-ELASTIC ELECTRODE

- Attach to bands for cross-elastic wearing
- Ball at end to reduce tissue irritation

100/pk	
.028 Brass Wire	758-0328

NOTCHED ELECTRODE

- Stops and tiebacks
- Elastic hooks
- Headgear hooks
- To carry solder to a joint for attachment of auxiliaries such as "H" springs and torquing springs

100/pk	
.025 Brass Wire	758-0125
.028 Brass Wire	758-0128
.032 Brass Wire	758-0132

ARTICULATOR AND SUPPLIES

Compact yet fully functional articulator, wax forms and metal or acrylic typodont teeth offer the orthodontic student an improved educational aid. Typodonts can be banded or bonded.

WAX FORMS	
Class I, Crowded	709-0012
Class II, Division 1	709-0013
Class II, Division 2	709-0014
Class III	709-0010

Articulator	709-0007
Plastic Teeth	709-0008
Metal Teeth	709-0016



UTILITY WAX

(Not shown) Conveniently packaged in a 1 lb box.

Utility Wax	757-0004
-------------	----------



SILVER SOLDER

Silver solder offers excellent flow for easy working. The high silver content has been formulated for orthodontic chrome alloy use and is cadmium-free. Packaged in 1 dwt plastic container.


.015 Wire	759-0015
.025 Wire	759-0025

CEPHALOMETRIC PROTRACTOR/ TRACING TEMPLATE

A transparent calibrated metric scale from center-zero index to 150 mm, a 180° protractor with a pivoting straight edge, and cutout tooth symbols for tracing directly over cephalometric X-ray film.

Cephalometric Protractor/Tracing Template

760-0000



OPTIVIEW

LIP AND CHEEK RETRACTOR

OptiView is a progressive retractor that provides uniform lip and cheek retraction for improved intra-oral access. Designed to conform to the natural anatomy of the mouth, OptiView minimizes tension, providing continued comfort throughout lengthy procedures.

Suitable for uses in the following applications:

- Diagnostics
- Preventive and therapeutic dental and orthodontic procedures
- Intra-oral photography
- Tooth preparation
- Impression taking
- Prophylaxis
- Bleaching
- Occlusal analysis

PATIENT HAND MIRROR

Patient mirror for treatment room use. Glass measures 31/2" in diameter. Patient can hold mirror while receiving instruction.

Patient Hand Mirror 714-0000





Optimal retraction without additional hands or instruments.

- Anatomically shaped maxillary and mandibular lip cradles provide access to the buccal and gingival areas
- Lip cradles include an opening for the frenulum to provide greater comfort
- Cushioned lip supports position the lips an ample distance away from anterior teeth and gums
- Made without natural rubber latex and autoclavable
- Autoclavable lip cushions can be removed from the frame to facilitate cleaning

OptiView Standard Kit	716-0050	
Contains: Two lip and cheek retractors w/ mounted cushions		
OptiView Small Kit	716-0051	
Contains: Two lip and cheek retractors w/ mounted cushions		
OptiView Refill Cushions (10/pk)	716-0052	

2

3

4

6

8

9

PRACTICE DEVELOPMENT



DOCTOR EDUCATION

Books & DVDs p. 18:

PATIENT EDUCATION/MARKETING

Passive Self-Ligation —	107
Metal & Clear	p. 183
Digital Orthodontics	p. 184
Aesthetic Appliances	p. 185
Metal Twin Appliances	p. 186
Intraoral Appliances	p. 186

PRACTICE DEVELOPMENT

181

DOCTOR EDUCATION

BOOKS & DVDS

DAMON TREATMENT PROTOCOL BOOKLET

Suggested Damon System treatment protocols are provided for the following cases: Class I Deep Bite, Class II Open Bite, Mild Class II (Div 2 End-On and Mild Class II Deep Bite), Class III Open Bite and Deep Bite, Four Bicuspid Extraction (Open Bite and Deep Bite) and Posterior Cross Bite. *18 pages, 2010.*

VECTORTAS WORKBOOK

Providing a detailed overview of the VectorTAS System, this workbook illustrates placement and treatment techniques for 9 cases - gummy smile correction, bi-maxillary dental protraction with TADs and aligners, space closure by anterior retraction or molar protraction, closure of anterior open bite, maxillary occlusal cant, molar intrusion, canine impaction/ankylosis and molar up-righting. Marketing tips, including a patient consultation script and sample referring dentist letter, are included to support practice growth. *56 pages, 2011.*

DAMON SYSTEM CASE STUDIES, VOLUME ONE

Drs. Stuart Frost, Mike Mayhew and Ramon Perera

Detailed case studies are provided for the following Damon System cases: Class I Bi-maxillary Protrusion, Class I End- to-End Molar, Class I Narrow Arch, Class II Deep Bite, Class II Cleft Lip & Palate and Class I and Class III Anterior Crossbite. Each case includes a pretreatment diagnosis, treatment plan, step-by-step treatment sequence, case discussion and wire sequence chart. *61 pages, 2011.*

VECTORTAS DEMONSTRATION DVD

This DVD demonstrates how VectorTAS can be used in even the simplest of cases to reduce treatment time and enhance smile aesthetics. Placement procedures, doctor testimonials and patient testimonials are included. **2009**.



070-5571



700-0149



070-5596



070-5546

page

182

PRACTICE DEVELOPMENT

PATIENT EDUCATION/ MARKETING

PASSIVE SELF-LIGATION - METAL & CLEAR

Damon System - Passive Self-Ligation	
CONSULTATION TYPODONTS & MODELS	
Damon Q Consultation Typodont	717-0114
Damon Q Consultation Model (with stand, opening tool, wire bar & elastomeric)	717-0124
Damon Clear (U), Damon Q (L) Consultation Typodont	717-0115
Damon Clear (U/L) Consultation Typodont	717-0120
Damon Clear 14x Consultation Model (with stand, opening tool, wire bar & elastomeric)	717-0125
Combo Consultation Typodont (Damon 3 upper/Damon 3MX lower)	717-1035
Damon 3MX Consultation Typodont	717-1033
PATIENT BROCHURES & DISPLAYS	
Damon System Patient Brochure (40 per pack) – English	070-5117
Damon System POP Display (brochure holder) – English	070-5469
Damon Clear Patient Brochure (40 per pack) – English	070-5585
Damon Clear POP Display (brochure holder) – English	070-5586
REFERRING DENTIST EDUCATION	
Three-step Damon Marketing Program by Dr. Tom Barron — visit marketing.ormco.com	
Damon Referring Dental Hygienist CD (also on marketing.ormco.com)	070-5380



Damon System POP Display



Damon Clear POP Display



Educate your patients with Ormco's interactive consultation tool for Damon practices. Visit marketing.ormco.com to register, customize and share your version of *My Smile Consult* — before, during and after the consultation.





page

3

9

11

PRACTICE DEVELOPMENT

SELF-LIGATION SYSTEMS, CONT'D

PRESENTATIONS & ARTWORK

Damon Orthodontic Photo Album (spiral-bound)

070-5461

marketing.ormco.com – an online library of Damon artwork, videos and practice support tools. The Damon brand name and artwork is only authorized for use by doctors/practices offering the Damon System.

CONSUMER/PATIENT WEBSITE WITH DOCTOR LOCATOR*

Damonbraces.com – Contact your Ormco representative to add your practice website to the doctor locator

* Available in North America.



Damon Photo Album

DIGITAL ORTHODONTICS

Insignia Advanced Smile Design

PATIENT BROCHURES & DISPLAYS

PATIENT BROCHORES & DISPEATS	
Insignia Patient Brochures (40 per pack)	070-5573
Insignia POP Display (brochure holder)	070-5574
OFFICE POSTERS (19" X 25")	
Insignia Poster, Woman	070-5575
Insignia Poster, Couple	070-5578

RTWORK & MARKETING RESOURCES

marketing.ormco.com – an online library of Insignia artwork and practice support tools. The Insignia brand name and artwork is only authorized for use by doctors/practices offering Insignia.

CONSUMER/PATIENT WEBSITE WITH DOCTOR LOCATOR*

InsigniaSmile.com – Contact your Ormco representative to add your practice website to the doctor locator

* Available in North America



Insignia POP Display and Patient Brochures

AESTHETIC APPLIANCES

Inspire ICE	
CONSULTATION TYPODONT	
Inspire ICE Typodont	717-1026
PATIENT BROCHURES & DISPLAYS	
Insignia Patient Brochures (40 per pack)	740-0267
Inspire ICE POP Display (brochure holder) – English	070-5464
ARTWORK	
Inspire ICE Marketing CD	070-5449

marketing.ormco.com – an online library of Inspire ICE artwork and practice support tools. The Inspire ICE brand name and artwork is only authorized for use by doctors/practices offering Inspire ICE.

CONSUMER/PATIENT WEBSITE WITH DOCTOR LOCATOR*

Iceclearbraces.com – Contact your Ormco representative to add your practice website to the doctor locator

* Available in North America



Alias Lingual Straight-Wire			
PATIENT BROCHURES & TYPODONT			
Alias Patient Brochures (40 per pack) – English	070-5036		
Alias Typodont	717-0105		
Alias Consultation Model 15x U1&2-U/L4 w/Opening Tool	717-0100		

STb Lingual			
CONSULTATION TYPODONT			
STb Lingual Typodont	717-1040		
PATIENT BROCHURES & DISPLAYS			
STb Social 6 Patient Brochures (40 per pack) – English	070-5493		
STb Social 6 Patient Brochures (40 per pack) - Spanish	070-5494		
STb Social 6 POP Display (brochure holder) – English	070-5495		
STb Social 6 POP Display (brochure holder) – Spanish	070-5496		

ı	Lingual Gen 7	
	TYPODONT	
	Lingual Gen 7 Typodont	709-0051





Inspire ICE Patient Brochure and Typodont





Alias Patient Brochures and Typodont

page

SECTION 12

9

8

2

3

11

12

METAL TWIN APPLIANCES

Titanium Orthos Typodont	709-007	
Orthos Typodont	709-0058	
Mini Diamond Typodont	709-007	
Mini-Twin VS Typodont	717-1008	
Straight-Wire Synthesis Typodont	709-0069	
PATIENT BROCHURES & DISPLAYS		
Twin Appliances Patient Brochures (40 per pack) – English	070-5523	
Twin Appliances Patient Brochures (40 per pack) – Spanish	070-5524	
Twin Appliances POP Display (brochure holder) – English	070-5525	
Twin Appliances POP Display (brochure holder) – Spanish	070-5526	
ARTWORK		

marketing.ormco.com – an online library of Ormco twin artwork, authorized for use by doctors/practices offering Ormco twin appliances.

Your Perfect Smile Is Closer Than You Think WHAT OF THE PROPERTY OF THE PROPER

Twin Appliances POP Display with Patient Brochures and Typodont

INTRAORAL APPLIANCES

VectorTAS Temporary Anchorage			
TYPODONT AND DEMONSTRATION DVD			
VectorTAS Typodont	717-1054		
VectorTAS Demonstration DVD	070-5546		

OTHER

Plain Typodont	709-0009



INDEX

INDEX BY SECTION

Section 1 – Appliance Systems	PAGE	Section 6 – Archwires	PAGE
Damon System	2	Wire Stiffness Comparison Guide	94
Damon Q	3	Kleen Pak Wire Dispenser System	95
Damon Clear2	5	TMA	96
Damon 3MX	8	Copper Ni-Ti	98
Damon 3	10	Damon Arch Form	100
Damon Auxiliary Products	12	Copper Ni-Ti w/Stops	101
Inspire ICE	14	Ni-Ti – Pre-Torqued – Reverse Curve & Flat	101
SpiritMB	17	Ni-Ti – Reverse Curve	101
Alias	19	TMA - Low-Friction & Low-Friction Colored	101
STb Light Lingual System	23	Stainless Steel & Stainless Steel Posted	101
Gen 7 Complete Lingual System	27	Orthos Arch Form	102
Orthos	29	Archwire Template - Orthos	102
Titanium Orthos	32	Copper Ni-Ti – 27°C	102
Orthos AP	35	Copper Ni-Ti – 35°C & 40°C	103
Bios System	36	Ni-Ti	103
Mini Diamond Twin	38	Turbo Wire	103
Mini Diamond	40	Titanium Niobium FA	103
Mini-Twin	41	Stainless Steel – Round & Rectangular	104
Mini-Twin VS	44	TMA	104
Straight-Wire Synthesis	45	Broad Arch Form	105
Mini-Wick System	48	Copper Ni-Ti – 27°C, 35°C	105
Alexander Signature Line	50	Copper Ni-Ti – 40°C	106
Prescription Analyzer	51	Ni-Ti	106
		Ni-Ti – Reverse Curve	106
Section 2 – Digital Systems		TMA	106
Insignia	54	TMA - Low-Friction	106
0 1 0 10111		TMA – Colored	107
Section 3 – AOA LAb		Titanium Niobium FA	107
Lab Services	58	Stainless Steel - Round, Rectangular & Square	107
Digital Services	59	Turbo Wire	107
Class II	60	Vari-Simplex & Teardrop Looped Arch Forms	108
Retainers	61	Stainless Steel Vari-Simplex	108
Aligners	61	TMA Vari-Simplex	108
Continu A Durand Tubes		TMA Teardrop Looped	108
Section 4 – Buccal Tubes		Archwire Template – Alexander	108
SnapLink Buccal Tubes	64	Tru-Arch Arch Form	109
Titanium Tubes	66	Archwire Template – Tru-Arch	109
Accent Buccal Tubes	68	Copper Ni-Ti = 27°C	109
Peerless Cast Buccal Tubes	71	Copper Ni-Ti = 35°C & 40°C	110
Gingivally Offset Tubes	76	Align SE 200 – Round, Rectangular & Square	111
Micro Tubes	77	Align XF – Round, Rectangular & Square	112
Castian F. Danda		Stainless Steel – Round, Rectangular & Square	113
Section 5 – Bands		Stainless Steel - Keyhole Looped (2) & (4)	113
Precision Placement & Prewelding Services	82	Stainless Steel – Posted Standard Arch Form	114
Ultima First Molars	84	TMA	114
Standard High-Retention First & Second Molars	85	TMA – Low-Friction	115
Trimline First & Second Molars	87		115
Washbon First & Second Molars	89	Stainless Steel Round, Rectangular & Square	115
Ormco Bicuspids	91	D-Rect Respond	115
UltiMAX Maximum-Retention Molars	92	Respond	115

188

Section 6 (continued)	PAGE	Section 9 – Intraoral/Noncompliance (cont.)	PAGE
Lingual Arch Form	116	Wick Lip Bumper	151
Lingual Archwires	116	Orthos Lip Bumper	152
STb Straight Wire Copper Ni-Ti	117	Q.C.M. Retainer & Quick Nance	153
TMA	117	Preformed TMA Pendulum Springs & Coil Springs	154
Stainless Steel	117	Pletcher Springs & Tie Hooks	157
Ni-Ti	117	Power Pins	158
Copper Ni-Ti – 35°C	117	Ligature Wires	158
Burstone - TMA & Stainless Steel	117	Preformed	158
Straight Length Wire	118	Teflon Coated	158
TMA	118	Mini-Twisted Kobayashi	159
Straight Length Wire	118	Arch Hooks, Stops, Spacers	159
Respond	118	Crimpable Ball Hook	159
Azurloy	118	Crimpable Edgewise Arch Hooks and Stops	160
Copper Ni-Ti	118	Crimpable Arch Hooks and Stops or Spacers	160
Triple Flex	118	Weldable Arch Stop or Spacer	160
Stainless Steel Round, Rectangular & Square	118	Lingual Retainers	161
Reverse Curve Wire	119	Bondable	161
TMA - Reverse Curve	119	Adjustable	161
TMA - Reverse Curve with "T" Loops	119	Dead Soft Respond	161
Archwire Templates	120	Precision Lingual Hinge Cap	162
Broad Arch Form	120	Lingual Hinge Cap Opening Tool	162
Orthos Arch Form	121	Lingual Attachments	163
Tru-Arch	122	Easy-Threading Eyelets	163
Damon Arch From	123	Contoured Lingual Seating Lugs	163
Alexander Arch Form	123	Lingual Buttons	163
		Molar Seating Lugs	163
Section 7 – Adhesives, Cements & Primers	S	Lingual Ball Hook	163
Enlight & Enlight LV	126	Auxiliary Hook	164
System 1+	127	Elastilugs	164
Blugloo	128	Flat Wire Ball Hook	164
Grengloo	129	Ball Retainer Clasps	164
Ortho Solo & Ortho Solo Stick	130	Versatile Precision Cleats	164
Gel Etch & Liquid Etch	131	Lingual Buttons	165
OptiBand Ultra	132	Lingual Cleats	165
OptiBand	133	Sheaths	165
Protech & Protech Gold	134	Mesial Offset Sheaths	165
Porcelain Primer	134	Horizontal Lingual Sheaths	165
Demi Plus	135	Burstone Precision Lingual Bracket	166
		Lingual Sheaths	166
Section 8 – Elastics & Power Products		Sheath Insert	166
Molded "O"s Short Sticks	138	Sheath with Window	166
Power Chain	139	Vertical Lingual Sheaths	166
Tieback Modules	140		
Power Thread & Power Tube	141	Section 10 – Extraoral Appliances	
Separators	141	Adjustable Dynamic & Asian Profile Protraction Facemask	168
Zoo Pack Elastics	142	Brite-Gear	169
		Cervical Neck Pads	169
Section 9 – Intraoral/Noncompliance		Break-Away Release Modules	169
AdvanSync2	146	High-Pull Straps	169
VectorTAS Temporary Anchorage System	148	Colored Facebow	169
Bite Turbos	150	SR, SRX & A+ Facebows	170
Wick Flat Bow Retainer	150		

INDEX BY SECTION

Section 11 - Supplies	PAGE	Section 13 - Index
Basis Alginate	174	Index by Section
Bright Trays & Bracket Organizers	175	Index by Product
SportsGuard, Toothbrushes	176	Terms and Conditions of Sale
SmoothEase	177	
Electrodes – Straight, Ball, Cross-Elastic & Notched	177	
Articulator & Supplies	178	
Utility Wax	178	
Silver Solder	178	
Cephalometric Protractor/Tracing Template	179	
Patient Hand Mirror	179	
Optiview	179	
Section 12 – Practice Development		
Books & DVD – Doctor Education	182	
Damon Treatment Protocol Booklet	182	
Damon System Case Studies, Volume One	182	
VectorTAS Workbook	182	
VectorTAS Demonstration DVD	182	
Passive Self-Ligation Systems – Patient Marketing	183	
Damon Consultation Typodonts	183	
Damon Patient Brochures & Displays	183	
Damon Referring Dentist Education	183	
Damon Consumer/Patient Website	184	
Damon Presentation & Artwork	184	
Digital Orthodontics – Patient Marketing	184	
Insignia Brochures & Displays	184	
Insignia Office Posters	184	
Insignia Artwork	184	
Insignia Consumer/Patient Website	184	
Aesthetic Appliances – Patient Marketing	185	
Inspire ICE Typodont	185	
Inspire ICE Brochures & Displays	185	
Inspire ICE Artwork	185	
Inspire ICE Consumer/Patient Website	185	
SpiritMB Typodont and Patient Brochures	185	
Alias Lingual Straight-wire Typodont	185	
Alias Lingual Straight-wire Patient Brochures	185	
Alias Lingual Straight-wire Consultation Model	185	
STb Lingual Consultation Typodont	185	
STb Patient Brochures & Displays	185	
Lingual Gen 7 Typodont	185	
Metal Twin Appliances – Patient Marketing	186	
Assorted Consultation Typodonts	186	
Patient Brochures & Displays	186	
Intraoral Appliances – Patient Marketing	186	
VectorTAS Typodont and Demonstration DVD	186	
Plain Typodont	186	

188 191 194

190

INDEX BY PRODUCT

A	PAGE	D	PAGE
Accent Buccal Tubes	68	D-Rect	115
AdvanSync2	146	Damon 3	10
Aesthetic Appliances – Patient Marketing	185	Damon 3MX	8
Alexander Arch Form	123	Damon Arch From	123
Alexander Signature Line	50	Damon Auxiliary Products	12
Alias	19	Damon Clear2	5
Alias Consultation Model	185	Damon Consultation Typodonts	183
Alias Patient Brochures	185	Damon Consumer/Patient Website	184
Alias Typodont	185	Damon Patient Brochures & Displays	183
Align SE 200 - Round, Rectangular & Square	111	Damon Presentation & Artwork	184
Align XF – Round, Rectangular & Square	112	Damon Q	3
Aligners	61	Damon Referring Dentist Education	183
Arch Hooks	159	Damon System	2
Archwire Templates	120	Damon System Case Studies, Volume One	182
Articulator & Supplies	178	Damon Treatment Protocol Booklet	182
Auxiliary Hook	164	Dead Soft Respond	161
Azurloy - Straight Length Wire	118	Precision Lingual Hinge Cap	162
B		Demi Plus	135
В		Digital Orthodontics - Patient Marketing	184
Ball Retainer Clasps	164	Digital Services	59
Basis Alginate	174	F	
Bios System	36	E	
Bite Turbos	150	Elastilugs	164
Blugloo	128	Electrodes – Straight, Ball, Cross-Elastic & Notched	177
Books & DVD - Doctor Education	182	Enlight	126
Bracket Organizers	175	Enlight LV	126
Bright Gear - Break-Away Release Modules	169	Eyelets – Easy-Threading	163
Bright Trays	175	F	
Brite-Gear	169	-	
Broad Arch Form	105	Facebow - Colored	169
Broad Arch Form - Template	120	Facemask - Adjustable Dynamic & Asian Profile Protraction	168
Burstone – TMA & Stainless Steel	117	Flat Wire Ball Hook	164
Burstone Precision Lingual Bracket	166	G	
C		Gel Etch & Liquid Etch	131
Cephalometric Protractor/Tracing Template	179	OptiBand Ultra	132
Cervical Neck Pads	169	Gen 7 Complete Lingual System	27
Class II Appliances - AOA	60	Gen 7 Typodont	185
Contoured Lingual Seating Lugs	163	Gingivally Offset Tubes	76
Copper Ni-Ti – Orhtos Arch - 27°C	102	Grengloo	129
Copper Ni-Ti – Tru-Arch - 27°C	109	TI .	
Copper Ni-Ti – Broad Arch - 27°C, 35°C	105	H High Bull Observe	160
Copper Ni-Ti – Orthos Arch - 35°C & 40°C	103	High-Pull Straps	169
Copper Ni-Ti – Tru-Arch - 35°C & 40°C	110	Horizontal Lingual Sheaths	165
Copper Ni-Ti – Lingual Arch - 35°C	117	1	
Copper Ni-Ti – Broad Arch - 40°C	106	Insignia	54
Copper Ni-Ti	98	Insignia Artwork	184
Copper Ni-Ti - Straight Length Wire	118	Insignia Consumer/Patient Website	184
Crimpable Arch Hooks and Stops or Spacers	160	Insignia Brochures & Displays	184
Crimpable Ball Hook	159	Insignia Office Posters	184
Crimpable Edgewise Arch Hooks and Stops	160	-	

. -

(cont.)	PAGE	P	PAGE
Inspire ICE	14	Passive Self-Ligation Systems – Patient Marketing	183
Inspire ICE Artwork	185	Patient Hand Mirror	179
Inspire ICE Brochures & Displays	185	Peerless Cast Buccal Tubes	71
Inspire ICE Consumer/Patient Website	185	Pletcher Springs & Tie Hooks	157
Inspire ICE Typodont	185	Porcelain Primer	134
Intraoral Appliances – Patient Marketing	186	Power Chain	139
V		Power Pins	158
K		Power Thread & Power Tube	141
Kleen Pak Wire Dispenser System	95	Precision Placement & Prewelding Services	82
1		Preformed TMA Pendulum Springs & Coil Springs	154
	50	Prescription Analyzer	51
Lab Services	58	Protech & Protech Gold	134
Ligature Wires	158	0	
Lingual Arch Form	116	Q	
Lingual Artechyses 116	160	Q.C.M. Retainer & Quick Nance	153
Lingual Attachments	163	R	
Lingual Buttons	163		115
Lingual Buttons	163	Respond - Standard Arch Form	115
Lingual Cleats	165	Respond – Straight Length Wire	118
Lingual Hinge Cap Opening Tool	162	Retainers	61
Lingual Retainer - Adjustable	161	Reverse Curve Wire	119
Lingual Retainer - Bondable	161	S	
Lingual Sheaths	166	Separators	141
M		Sheath Insert	166
Metal Twin Appliances – Patient Marketing	186	Sheath with Window	166
Metal Twin Appliances – Patient Brochures & Displays	186	Sheaths	165
Micro Tubes	77	Silver Solder	178
Mini Diamond	40	SmoothEase	177
Mini Diamond Twin	38	SnapLink Buccal Tubes	64
Mini-Twin	41	Spacers Spacers	159
Mini-Twin VS	44	SpiritMB	17
Mini-Twisted Kobayashi	159	SpiritMB Typodont and Patient Brochures	185
Mini-Wick System	48	SportsGuard, Toothbrushes	176
Molar Seating Lugs	163	SR, SRX & A+ Facebows	170
Molded "O"s Short Sticks	138	Stainless Steel – Tru-Arch – Keyhole Looped (2) & (4)	113
Worden of a chort oticks	100	Stainless Steel – Tru-Arch – Posted	114
N		Stainless Steel - Orthos - Round & Rectangular	104
Ni-Ti - Damon Arch - Pre-Torqued - Reverse Curve & Flat	101	Stainless Steel – Broad Arch – Round, Rectangular & Square	107
Ni-Ti – Damon Arch - Reverse Curve	101	Stainless Steel – Tru-Arch – Round, Rectangular & Square	113
Ni-Ti – Broad Arch - Reverse Curve	106	Stainless Steel – Damon Arch	101
Ni-Ti – Orthos Arch	103	Stainless Steel Posted – Damon Arch	101
Ni-Ti - Broad Arch	106	Stainless Steel – Lingual Arch	117
Ni-Ti – Lingual Arch	117	Stainless Steel – Standard Arch – Round, Rectangular & Square	115
0		Stainless Steel – Staight Length – Round, Rectangular & Square	118
0		Stainless Steel – Vari-Simplex	108
OptiBand	133	Standard Arch Form	114
Optiview	179	Standard High-Retention First & Second Molars	85
Ormco Bicuspids	91	STb Light Lingual System	23
Ortho Solo	130	STb Lingual Consultation Typodont	185
Ortho Solo Stick	130	STb Patient Brochures & Displays	185
Orthos	29	STb Straight Wire Copper Ni-Ti	117
Orthos AP	35	Straight Length Wire	118
Orthos Arch Form	102	Straight Length Wire	118
Orthos Arch Form	121	Straight-Wire Synthesis	45
Orthos Lip Bumper	152	Stops	159
		System 1+	127
		0,000.11	. 4 .

T	
Teflon Coated	158
Tieback Modules	140
Titanium Niobium FA – Orthos Arch Form	103
Titanium Niobium FA - Broad Arch Form	107
Titanium Orthos	32
Titanium Buccal Tubes	66
TMA – Broad Arch – Colored	107
TMA – Damon Arch – Low-Friction & Low-Friction Colored	101
TMA - Broad Arch - Low-Friction	106
TMA - Standard Arch - Low-Friction	115
TMA – Reverse Curve	119
TMA – Reverse Curve with "T" Loops	119
TMA - Orthos Arch	104
TMA - Broad Arch	106
TMA – Standard Arch	115
TMA – Lingual Arch	117
TMA – Straight Length	118
TMA	96
TMA Teardrop Looped	108
TMA Vari-Simplex	108
Trimline First & Second Molars	87
Triple Flex	118
Tru-Arch Template	122
Tru-Arch Arch Form	109
Turbo Wire – Orthos Arch	103
Turbo Wire – Broad Arch	107
Typodonts - Assorted	186
Typodont – Plain	186
U	
Ultima First Molars	84
UltiMAX Maximum-Retention Molars	92
Utility Wax	178
•	110
V	100
Vari-Simplex & Teardrop Looped Arch Forms	108
VectorTAS Demonstration DVD	182 148
VectorTAS Temporary Anchorage System VectorTAS Typodont and Demonstration DVD	186
VectorTAS Workbook	182
Versatile Precision Cleats	164
Vertical Lingual Sheaths	166
	100
W	00
Washbon First & Second Molars	89
Weldable Arch Stop or Spacer	160
Wick Flat Bow Retainer	150
Wick Lip Bumper	151
Wire Stiffness Comparison Guide	94
7	

Zoo Pack Elastics

page **107**

TERMS AND CONDITIONS OF SALE

UNLESS OTHERWISE EXPRESSLY AGREED IN WRITING, ALL SALES ARE SUBJECT TO, BUT NOT LIMITED TO, THE FOLLOWING ORMCO AND KERR ENDODONTICS ("SELLER") TERMS AND CONDITIONS OF SALE:

PAYMENT INFORMATION

Purchaser shall pay the balance due on the date specified on the equipment order.

Payment is due thirty (30) days after the date of the invoice unless otherwise specified on the front of the invoice. Seller reserves the right to establish and /or change payment terms extended to Purchaser when, in Seller's sole opinion, Purchaser's financial condition or previous payment record warrants that action.

Security Interest: Seller retains a security interest in the Products delivered to the Purchaser, and in their accessories, replacements, accessions, proceeds and products, including accounts receivable (collectively, the "Collateral") to secure payments of amounts and performance due under this invoice. Purchaser acknowledges that this document or copies of this document may be filed with the appropriate authorities as a financing statement and agrees to execute and deliver such other documents as we may request in order to evidence or perfect our security interest.

SHIPMENTS: TITLE TO GOODS

DOMESTIC. All domestic shipments will be made Ex Works (Incoterms 2010) Seller's facility. Delivery will be deemed complete and legal title and all risk of loss or damage to the Products will pass to Purchaser, upon delivery to the carrier. **INTERNATIONAL.** All international shipments will be made FCA (Incoterms 2010) Shipper's dock. Delivery will be deemed complete and all risk of loss or damage to the Products will pass to Purchaser when the Products enter international water or airspace or upon delivery to the customer's designated freight forwarder. Legal title will transfer when products enter international water or airspace.

International waters are defined as twelve (12) nautical miles from the last port of US export. International air space entry is defined at the time of aircraft departure/wheels up from the last US port of export. Land shipments (rail and truck) will be deemed complete and legal title passed to Buyer once the shipment crosses out of the US.

In the event of a dispute, these terms will supersede any terms reflected on shipping documents.

RETURNS:

Seller's non-custom product(s) that are not defective in material or workmanship may be returned at Customer's expense for full credit within thirty (30) days of shipment.

Seller's non-custom product(s) that are not defective in material or workmanship being returned within thirty-one to ninety (31-90) days of shipment will receive a full exchange to a product of equal value (as determined by the Seller) and will be subject to a 20% restocking fee.

Product will not be approved for return later than ninety (90) days after shipment.

All returned products must meet the following conditions for credit to be issued:

(a) Products must be unused, in the original unopened package and in resalable condition; (b) Products must be packaged so as to arrive at Seller's facility undamaged; (c) Products must be shipped prepaid and insured

for full invoice value; (d) Products must be of current design; (e) A copy of original invoice must accompany the products along with a note explaining the reason for this return.

INTERNATIONAL RETURNS. For all international returns approval must be obtained from Customer Care prior to returning product to the United States. In addition to providing a copy of the invoice, the customer must issue a new pro forma invoice in English to the Import-Export Department to include:

- (a) date of return shipment, customer name and address; Seller ship to address; plus the following for each product: product name, part number, quantity, value, country of origin, and schedule B number (all found on Seller's invoice);
- (b) Statement: "Returned merchandise: value declared for customs purposes only."
- (c) Customers must send a shipment pre-alert to Import Export Department to include the invoice, air bill, flight details and/or arrival information.

NONRETURNABLE GOODS. The following products are not returnable: (a) Any custom-made products; (b) Chemical or refrigerated products.

Seller's Customer Returns Department's evaluation of the condition of products and count are final. Before returning parts, contact customer Care Department at: For Kerr Endodontics - (800) 346-3636; For Ormco - (800) 854-1741.

LIMITED WARRANTY

PURCHASER MUST ASSUME FULL RESPONSIBILITY FOR THE SELECTION OF THE PRODUCT TO ACHIEVE PURCHASER'S INTENDED PURPOSES, FOR THE PROPER INSTALLATIONS AND USE OF THE PRODUCT AND FOR VERIFYING THE RESULTS OBTAINED FROM ITS USE. Seller assumes no responsibility for, and does not warrant the installation work of others nor does Seller assume responsibility for overseeing or supervising the work of any person other than its own agents or personnel. All products manufactured are warranted to be free of defects in materials and manufacture for one year from date of delivery. Any material or manufacture defect covered by this limited warranty which occurs during normal use and is reported to Seller in writing during the period of one (1) year from the date such products is shipped to the Purchaser. Seller's obligation hereunder, upon verification of the defect or error, shall be to provide one of the following: (i) replacement at no charge to Purchaser; (ii) repair at no charge to Purchaser; or (iii) credit the purchase price to Purchaser. If, upon the inspection of any Seller product to which this warranty applies, Seller determines that a claimed defect was not due to its manufacture or materials, Seller will proceed to service the Seller product at Purchaser's expense and approval. This warranty shall be null and void upon service, repair or replacement of any portion of the Seller product or any modification performed by anyone other than an authorized Seller service representative, or under the direction of Seller. Purchaser must use the Seller approved hardware with the prescribed Seller software and must use the Seller software with the prescribed Seller hardware. Usage of any Seller component with any non-prescribed component will render warranty coverage for the Seller product null and void. Any modification of any Seller product will also render warranty coverage for the Seller product

194

null and void. Purchaser's remedies under this limited warranty are exclusive of all others. Seller's warranty obligation with respect to all components, equipment and accessories which are integrated into a Seller product and not manufactured by Seller shall be limited to those express written warranties made to Seller by manufacturer which Seller hereby assigns and transfers to Purchaser. THE FORGOING WARRANTY IS MADE IN LIEU OF ALL OTHER WARRANTIES WHATSOEVER WITH RESPECT TO PRODUCT OR SERVICES SOLD HEREUNDER, EXPRESS OR IMPLIED, INCLUDING ANY WARRANTIES OF MERCHANTABILITY OR FITNESS FOR A PARTICULAR PURPOSE, ALL WARRANTIES SHALL TERMINATE ONE YEAR FROM DATE OF DELIVERY OF PRODUCT TO YOU. THIS WARRANTY GIVES YOU SPECIFIC LEGAL RIGHTS. YOU MAY HAVE OTHERS, WHICH VARY FROM STATE TO STATE.

PATENT INDEMNIFICATION

Seller shall defend any suit or proceeding brought against Purchaser so far as the same is based on a claim that any product of Seller's design furnished hereunder or any part thereof, constitutes an infringement of any United States patents, if notified promptly in writing and given authority, information and assistance (at Seller's expense) for the sole defense and settlement of the same and if such alleged infringement is not the result of a design or other special requirement specified by Purchaser or the result of the application or use to which such product is put by Purchaser or others. Seller will pay all damages and costs awarded in such suit or proceeding against Purchaser. In case such product or part thereof are in such suit held to infringe any such patent and the use thereof is enjoined, Seller shall, at its expense and option, either (a) obtain for Purchaser the right to continue using such product or part thereof, (b) replace the same with non-infringing product, or (c) modify the same so it becomes non-infringing, or (d) remove said product and refund the purchase price, less applicable depreciation, and the transportation and installation cost thereof. The foregoing states the entire liability of Seller to Purchaser for patent infringement. For a list of patents, visit ormco.com\patents.

LIMITATION OF LIABILITY

IN NO EVENT SHALL SELLER BE LIABLE AND PURCHASER WAIVES ALL CLAIMS AGAINST SELLER FOR CONSEQUENTIAL OR SPECIAL DAMAGES, WHETHER OR NOT BASED UPON SELLER'S NEGLIGENCE OR BREACH OF WARRANTY OR STRICT LIABILITY IN TORT OR ANY OTHER CAUSE OF ACTION ARISING, DIRECTLY OR INDIRECTLY, IN RESPECT TO THE SELLER PRODUCT OR SERVICES COVERED HEREUNDER, OR THE USE OR FAILURE THEREOF, INCLUDING, BUT NOT LIMITED TO, DAMAGES FOR LOST PROFITS, LOSS OF PRODUCTION OR INJURY TO PERSONS OR PROPERTY. IN ANY EVENT, SELLER'S MAXIMUM LIABILITY SHALL NOT EXCEED THE CONTRACT PRICE OF THE PRODUCT FURNISHED BY SELLER HEREUNDER.

PROTECTED HEALTH INFORMATION

Seller offers certain custom product and services, including Insignia,

ClearGuide Express, Lythos and Digicast. In ordering these products the Purchaser provides Seller with personal health information of Purchasers patients. Purchaser warrants that it has obtained or will obtain the necessary consent to transfer this patient personal health information to Seller and Sellers vendors in order to comply with all applicable local and international laws with respect to this information including EU Privacy Directives. To Comply with applicable laws and directives and to safeguard this information, Seller has implemented information policies to protect this information, including providing training to personnel with access to this information and conducting background checks on those personnel, implementing building access controls, security procedures as well as computer server security procedures and designed certain products and software with features such as encryption, anti-virus and intrusion detection as well as other measure to assist Purchaser and vendors in protecting personal health information.

GENERAL

Force Majeure. Seller shall not be liable for delay in performance or for failure to render any performance, and any such delay or failure shall for all purposes be excused, when such delay or failure is caused by governmental regulation, fire, flood, wind, strike, labor disputes, accidents, embargo, riot, act of God, or any other causes or causes, whether of like or different nature., beyond the reasonable control of Seller. Purchaser shall bear any costs incidental to Purchaser's delay or failure in acceptance of the Seller's product or any other performance.

Established Business Relationship. By purchasing Seller's product, you have entered into an established business relationship with Seller formed by the purchaser of Seller's product, and hereby consent to receiving email and facsimile communications from Seller concerning products and services.

Patented Products. Brackets, molar assemblies and archwires covered by Seller patents are sold with license for single-use only.

Product Changes. Seller reserves the right in its sole discretion, to change, update and enhance the products at any time including to add functionality or features, or to remove them from the products. Seller may also, in its sole discretion, suspend the sale or production of any product.

Governing Law. These terms and conditions shall be governed by and construed in accordance with the laws of California, without regard to conflict of laws principles.

Termination for Default. Seller may terminate an order, in whole or in part, if Purchaser is in breach of any term contained in these Terms and Conditions of Sale and fails to remedy within ten (10) of Sellers notice.

Effect of Invalidity. The invalidity of any part of any section of the Terms and Conditions of Sale contained herein shall not affect the validity of any other section in whole or in part.

Statute of Limitation. Any action resulting from the breach on the part of Seller as to any Seller product delivered hereunder must be commenced within one year after the cause of action has accrued.

2

3

6



9